Contour 21+ 75cm Projection Back-to-Wall Rimless Toilet

ILLUSTRATED

S0438	Contour 21+ 75cm projection back-to-wall rimless toilet bowl with horizontal outlet and anti-microbial glaze
S3617	Conceala 2 4.5 or 6 litre cistern, single flush syphon, side supply, internal overflow, plastic flushbend and long CP lever
S4066	Contour 21 toilet seat only, top fixing hinges and retaining buffers
S6466	Contour 21 back support rail for 75cm projection WC, 40 x 22 x 35mm diameter tube
S6884	Cushion for back support with clips, new design

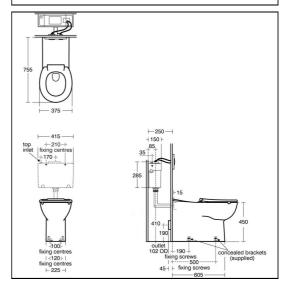
OPTIONS

R0137	Septa Pro inspection plate white
S3643	Conceala 2 4.5/3 or 4/2.6 litre cistern, dual flush valve, side supply, internal overflow, alternative height plastic flushbends, no flushplate/button
S3640	Conceala 2 4.5 litre cistern, single flush valve, side supply, internal overflow and alternative height plastic flushbends
R0142	ProSys 150 depth wc cistern, mechanical front or top actuation
R0316	ProSys 150 depth WC cistern, pneumatic front or top actuation
S4065	Contour 21 toilet seat and cover, top fixing hinges
EW078	Toilet seat buffers
S4512	Finger push button pneumatic, stainless steel for 31mm maximum thickness partition
S4513	Palm push button pneumatic, stainless steel for 31mm maximum thickness partition
S0858	Septa Pro M1 mechanical metal dual flushplate Armitage Shanks
S0859	Septa Pro M2 mechanical metal single flushplate Armitage Shanks
S0775	Septa Pro P1 pneumatic metal dual flushplate Armitage Shanks
S0860	Septa Pro P2 pneumatic metal dual small flushplate Armitage Shanks
S0776	Speta Pro P3 pneumatic metal single small flushplate Armitage Shanks
R0136	Septa Pro P4 pneumatic dual small flushplate with raised adjustable buttons
P0109	Septa Pro XS pneumatic push button no logo - chrome
S4305	Panekta outlet connector to convert horizontal outlet wcs to P trap
S4300	Panekta outlet connector to convert horizontal outlet wcs to S or turned P trap

ILLUSTRATED PRODUCT DETAILS

Weights		Finishes	
S0438 S3617	36.00 KG 3.00 KG 1.55 KG	S0438	White with SmartGuard (HY)





FEATURES






E: info@idealspec.co.uk | T: 0870 122 8822 | F: 0870 122 8282 | www.idealspec.co.uk

Ideal Standard (UK) Ltd. makes every effort to ensure that the information provided on its website is accurate. However, we cannot guarantee this, and accept no liability for any information or advice given via its website.

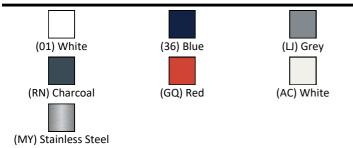
Contour 21+ 75cm Projection Back-to-Wall Rimless Toilet

S6466 S6884	0.62 KG 4.00 KG			
Materials				
S0438	Vitreous China			
S3617	Plastic			
S4066	Plastic			
S6466	Aluminium			
S6884	Mixed Material			



Robin Levien, RDI

FINISH OPTIONS



finish

Standards

WC bowl to BS EN 997 & BS EN 33

Special Notes

WC bowl screwed to floor using concealed brackets (supplied). White:Ral=9016, LRV=87 Blue:Ral=5011, LRV=6 Red:Ral=3020, LRV=12 Grey:Ral=7005, LRV=19 Charcoal:Ral=7016, LRV=8 Septa Pro flushplates are compatible with Prosys cisterns only. Please see flushplate section for full finish/colour options.

