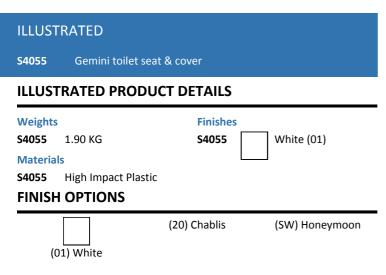

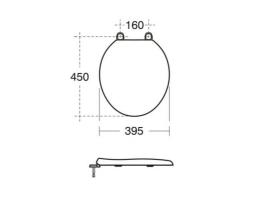
## Gemini Seat & Cover



## **Special Notes**

Fixings allow adustment between 15cm & 18cm nominal centres. Seat projection can be adjusted to suit the WC.





E: info@idealspec.co.uk | T: 0870 122 8822 | F: 0870 122 8282 | www.idealspec.co.uk

