DOCM-KIT

COMMERCIAL Shower Range DocM Rigid/Flexi Kit With Diverter




Specification	
Style:	Commercial
Finish/Colour:	Chrome Plated
Main Construction Material:	Brass
No of Controls:	1
Shower Type:	N/A
Shower Head Type:	Fixed Head and Handset
Plumbing System Suitability:	All - Ideally Balanced
Working Pressure Range:	Min. 0.1 Bar - Max. 5.0 Bar
Connection Inlet:	15mm Compression
Connection Outlet:	N/A

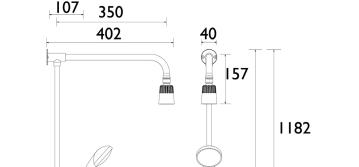
Dimensions (measurements in mm)

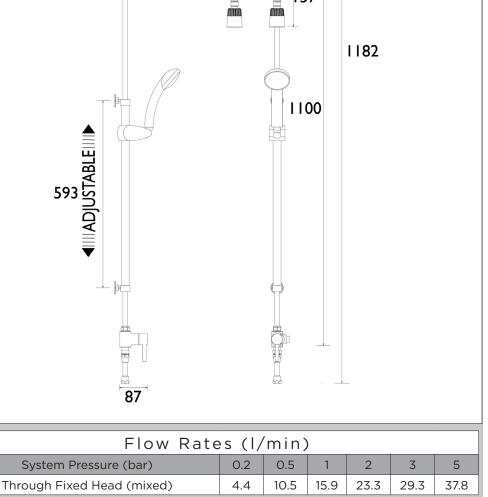
Features:

- Shrouded supply pipe in adjustment range prevents contact with hot surface
- Lever controlled diverter with easy operation
- Shower head with directional control
- Easy glide slide mechanism

Product Certifications:









D2

Email: enquire@bristan.com Coppice Business Park, Dordon, Tamworth, B78 1SG. Telephone: 0844 701 6274. Facsimile: 0844 701 6275. Web Site: www.bristan.com The information contained on this page was correct at date of issue. Fitting Dimensions are provided as a guide only. Some variation may occur due to manufacturing tolerances. Bristan pursues a policy of continuing improvement in design and performance of its products and so reserves the right to change specifications without prior notice.