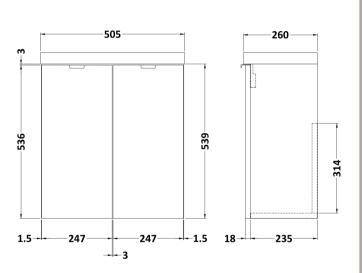
TECHNICAL DATA SHEET

ROXOR

Sales Code: CBI638 Description: 500 2-Door Wall Hung Unit & Basin



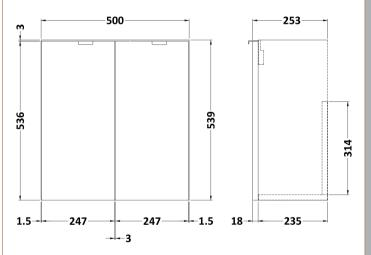


Packaging Details

Barcode: 5056211849001

Sales Code: OFF634 Description: 500 2-Door Wall Hung Unit (255mm)





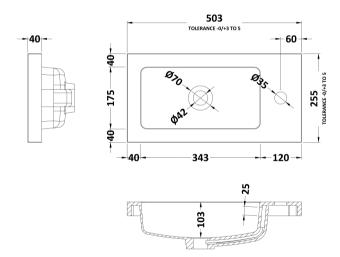
Product Dimensions	
Height (mm):	540
Width (mm):	500
Depth (mm):	253
Nett Weight (kg):	9.5
Packaging Dimensions	
Height (mm):	560
Width (mm):	520
Depth (mm):	275
Gross Weight (kg):	10
Packaging Data	
Box Colour:	Brown Cardboard Box
Box Qty:	1
Label Size:	100 x 50
Label Colour:	White Label
Label Qty:	2
Outer Box Dimensions (If Applicable)	
Height (mm):	
Width (mm):	
Depth (mm):	
Gross Weight (kg):	
Barcode:	5056211848707
Product Details	
Country of Origin:	United Kingdom
Fitting Instruction:	No
CE & UKCA:	N/A
FSC Certified Materials:	Yes
Colour:	Black Woodgrain
Construction Method:	Cam & Wood Dowel
Construction Type:	Rigid
Cabinet Finish:	MFC Textured Woodgrain
Fascia Finish:	MFC Textured Woodgrain
Cabinet Thickness (mm):	18
Fascia Thickness (mm):	18
Drawer Included:	No
Drawer Type:	Not Applicable
No of Shelves:	0
Hinge Type:	95 Degree Clip-On Soft Close
Hinge Included:	Yes, Supplied
Adjustable Legs:	No, Not Required
Fixings Included:	Yes
Handle Style:	Modern
Waste Shroud:	No
Handle Included:	Yes, Supplied

Wrapover

Handle Type:

Sales Code: PMB302 Description: 500 Side Tap Basin 1Th (502.5X255x40)





Product Dime	nsions
	255
Height (mm): Width (mm):	
Depth (mm):	503
	135
Nett Weight (kg)	
Packaging Dir	
Height (mm):	305
Width (mm):	205
Depth (mm):	555
Gross Weight (kg	
Packaging Da	
Box Colour:	Brown Cardboard Box - Printed
Box Qty:	1
Label Size:	100 x 50
Label Colour:	White Label
Label Qty:	2
Outer Box Dir	mensions (If Applicable)
Height (mm):	
Width (mm):	
Depth (mm):	
Gross Weight (kg	g):
Barcode:	5055369063031
Product Detai	ls
Country of Origin	n: China
Fitting Instruction	n: No
Certification: CE	E & UKCA: Yes WRAS: N/A WRAS No: N/A
Product Material	Polymarble
Fixing Supplied:	No
1 ixing supplied.	
Pans/Bidets:	Trap Style: Not Applicable Includes Seat: Not Applicable
Seats:	Seat Type: Not Applicable Material: Not Applicable
- Seatest	Function: Not Applicable Hinge Type: Not Applicable
	Hinge Material: Not Applicable
	The state of the s
Cisterns:	Operating Type: Not Applicable Fittings: Not Applicable
	Lever Type: Not Applicable
	71
Basins:	Tap Hole: One Taphole Chain Stay Hole: No
	Template: Not Required Waste Type Req: Slotted
	Overflow Inc: Yes Overflow Cover: Yes
	Inner Bowl Depth (mm): 103mm
	. (/ ===::::::