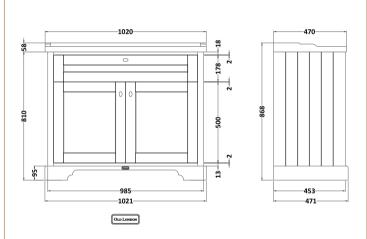
TECHNICAL DATA SHEET

ROXOR

Sales Code: LOF807 Description: 1000 2-Door Unit & Basin 1Th



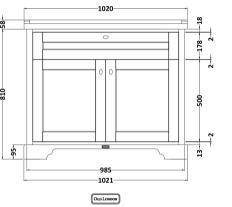



Packaging Details

Barcode: 5056462646572

Sales Code: LON807 **Description:** 1000 2-Door Basin Unit



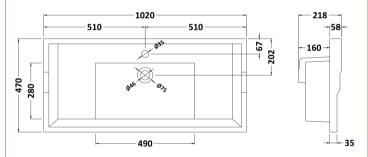




Product Dimensions	
Height (mm):	810
Width (mm):	1021
Depth (mm):	471
Nett Weight (kg):	42.5
Packaging Dimensions	
Height (mm):	850
Width (mm):	1055
Depth (mm):	510
Gross Weight (kg):	43.5
Packaging Data	
Box Colour:	Brown Cardboard Box
Box Qty:	1
Label Size:	150 x 100
Label Colour:	White Label
Label Qty:	2
Outer Box Dimensions (If App	olicable)
Height (mm):	
Width (mm):	
Depth (mm):	
Gross Weight (kg):	
Barcode:	5056462622712
Product Details	
Country of Origin:	United Kingdom
Fitting Instruction:	No
CE & UKCA:	
FSC Certified Materials:	Yes
Colour:	Hunter Green
Construction Method:	Cam & Wood Dowel
Construction Type:	Rigid
Cabinet Finish:	Mdf Vinyl Textured Woodgrain
Fascia Finish:	Mdf Vinyl Textured Woodgrain
Cabinet Thickness (mm):	18
Fascia Thickness (mm):	18
Drawer Included:	No
Drawer Type:	Not Applicable
No of Shelves:	1
Hinge Type:	95 Degree Inset Clip-On S/C
Hinge Included:	Yes
Adjustable Legs:	Not Applicable
Fixings Included:	Not Required
Handle Style:	Traditional
Waste Shroud:	No
Handle Included:	Yes
Handle Type:	Knob

Sales Code: NLV007 Description: 1000mm Traditional Basin 1Th





Product Dime	nsions
Height (mm):	218
Width (mm):	1020
Depth (mm):	470
Nett Weight (kg)	
Packaging Dir	
Height (mm):	260
Width (mm):	1020
Depth (mm):	480
Gross Weight (kg	
Packaging Da	
Box Colour:	Brown Cardboard Box - Printed
Box Oty:	1
Label Size:	100 x 50
Label Colour:	White Label
Label Qty:	2
Outer Box Dir	nensions (If Applicable)
Height (mm):	(** /
Width (mm):	
Depth (mm):	
Gross Weight (kg	g):
Barcode:	5056211825715
Product Detai	ls
Country of Origin	n: China
Fitting Instruction	n: No
Certification: CE	E & UKCA: N/A WRAS: N/A WRAS No: N/A
Product Material	Vitreous China
Fixing Supplied:	No
S	
Pans/Bidets:	Trap Style: Not Applicable Includes Seat: Not Applicable
Seats:	Seat Type: Not Applicable Material: Not Applicable
	Function: Not Applicable Hinge Type: Not Applicable
	Hinge Material: Not Applicable
Cisterns:	Operating Type: Not Applicable Fittings: Not Applicable
	Lever Type: Not Applicable
Basins:	Tap Hole: One Taphole Chain Stay Hole: No
Dasins.	Template: Not Required Waste Type Req: Slotted
	waste Type Red. Stotted

Inner Bowl Depth (mm): 160 mm