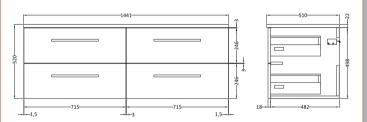
TECHNICAL DATA SHEET

ROXOR

Sales Code: QUA003LSW Description: 1400 W/H 2-Drawer Unit & Lam Worktop



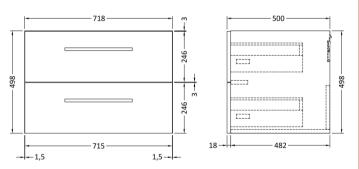


Packaging Details

Barcode: 5056462613567

Sales Code: NVQ634 Description: 718mm 2 Drawer Wall Hung Basin Unit






Don't Dian	
Product Dimensions	
Height (mm):	498
Width (mm):	718
Depth (mm):	500
Nett Weight (kg):	35
Packaging Dimensions	
Height (mm):	520
Width (mm):	740
Depth (mm):	520
Gross Weight (kg):	35
Packaging Data	
Box Colour:	Brown Cardboard Box
Box Qty:	1
Label Size:	50 x 100
Label Colour:	White Label
Label Qty:	2
Outer Box Dimensions (If	Applicable)
Height (mm):	
Width (mm):	
Depth (mm):	
Gross Weight (kg):	
Barcode:	5055275883365
Product Details	
Country of Origin:	United Kingdom
Fitting Instruction:	No
CE & UKCA:	N/A
FSC Certified Materials:	Yes
Colour:	Black Woodgrain
Construction Method:	Cam & Wood Dowel
Construction Type:	Rigid
Cabinet Finish:	MFC Textured Matt
Fascia Finish:	MFC Textured Matt
Cabinet Thickness (mm):	18
Fascia Thickness (mm):	18
Drawer Included:	Yes
Drawer Type:	80mm High Metal S/C Inc Galler
No of Shelves:	0
Hinge Type:	Not Applicable
Hinge Included:	Not Applicable
Adjustable Legs:	No, Not Required
Fixings Included:	Yes
Handle Style:	Modern
Waste Shroud:	Yes
Handle Included:	Yes

Profile

Handle Type:

Sales Code: LSW1441 Description: Laminate Worktop 1441X510x22mm



Product Dimensions	
Height (mm):	22
Width (mm):	1441
Depth (mm):	510
Nett Weight (kg):	6.4
Packaging Dimensions	
Height (mm):	25
Width (mm):	1445
Depth (mm):	575
Gross Weight (kg):	6.4
Packaging Data	
Box Colour:	Brown Cardboard Box
Box Oty:	1
Label Size:	100 x 50
Label Colour:	White Label
Label Oty:	1
Outer Box Dimensions (If A	
Height (mm):	присаме)
Width (mm):	
Depth (mm):	
Gross Weight (kg):	
Barcode:	5056211874096
Product Details	3030211014030
Country of Origin:	United Kingdom
Fitting Instruction:	No
CE & UKCA:	N/A
FSC Certified Materials:	Yes
Colour:	Sparkling White
Construction Method:	Not Applicable
Construction Type:	Not Applicable
Cabinet Finish:	Not Applicable
Fascia Finish:	MFC Laminated
Cabinet Thickness (mm):	ini e Eurimacea
Fascia Thickness (mm):	22
Drawer Included:	No No
Drawer Type:	Not Applicable
No of Shelves:	0
Hinge Type:	Not Applicable
	No
Hinge inclinded.	
Hinge Included:	No Not Required
Adjustable Legs:	No, Not Required
Adjustable Legs: Fixings Included:	No
Adjustable Legs: Fixings Included: Handle Style:	No Not Applicable
Adjustable Legs: Fixings Included: Handle Style: Waste Shroud:	No Not Applicable Not Applicable
Adjustable Legs: Fixings Included:	No Not Applicable