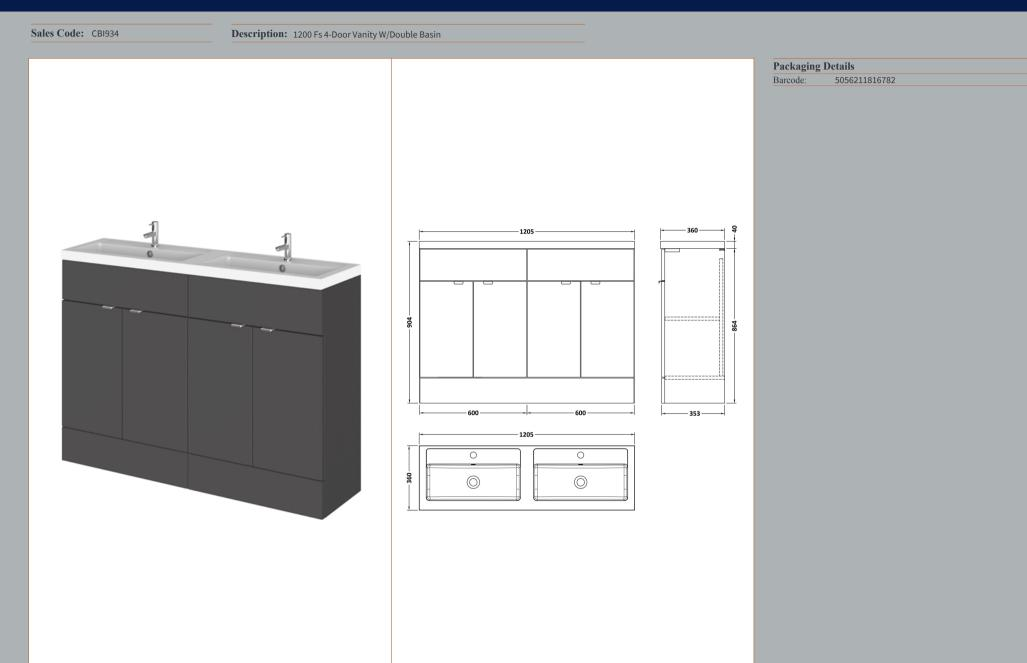
TECHNICAL DATA SHEET

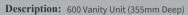




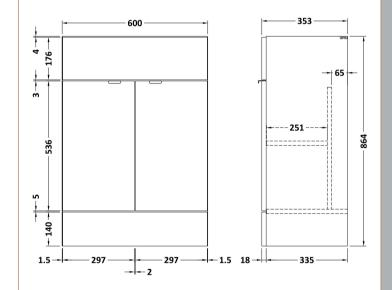
TECHNICAL DATA SHEET

ROXOR

Sales Code: OFF908







Product Dimensions			
Height (mm):	864		
Width (mm):	600		
Depth (mm):	355		
Nett Weight (kg):	20.5		
Packaging Dimensions			
Height (mm):	375		
Width (mm):	625		
Depth (mm):	900		
Gross Weight (kg):	21		
Packaging Data			
Box Colour:	Brown Cardboard Box		
Box Qty:	1		
Label Size:	100 x 50		
Label Colour:	White Label		
Label Qty:	2		
Outer Box Dimensions (If	Applicable)		
Height (mm):	TT (mark)		
Width (mm):			
Depth (mm):			
Gross Weight (kg):			
Barcode:	5055275873465		
Product Details			
Country of Origin:	China		
Fitting Instruction:	No		
CE & UKCA:	N/A		
FSC Certified Materials:	Yes		
Colour:	Gloss Grey		
Construction Method:	Cam & Wood Dowel		
Construction Type:	Rigid		
Cabinet Finish:	MFC Painted Gloss		
Fascia Finish:	MFC Painted Gloss		
Cabinet Thickness (mm):	16		
Fascia Thickness (mm):	18		
Drawer Included:	No		
Drawer Type:	Not Applicable		
No of Shelves:	1		
Hinge Type:	95 Degree Clip-On Soft Close		
Hinge Included:	Yes		
Adjustable Legs:	No		
Fixings Included:	Yes		
Handle Style:	Contemporary		
Waste Shroud:	No		
Handle Included:	Yes		
Handle Type:	Wrapover		

TECHNICAL DATA SHEET

ROXOR

CERAMICS

Sales Code: PMB425

Description: Double Polymarble Basin 1205 X 360



540		-	1205 600		52.5
25	-102.5	0 642 010		ф ³⁵⁻	
	40	525	- 75 -	525	40



Product Dime				
Height (mm):		450		
Width (mm):				
Depth (mm):		157		
Nett Weight (kg)	: 18.12	18.12		
Packaging Dir	nensions			
Height (mm):	100			
Width (mm):		1205		
Depth (mm): Gross Weight (kg):		360 18.12		
Box Colour:	Browi	n Cardboard Box - Printed		
Box Qty:		1		
Label Size:		100 x 50		
Label Colour:		White Label		
Label Qty:		2		
Outer Box Di	nensions (If Applicable	2)		
Height (mm):				
Width (mm):				
Depth (mm):				
Gross Weight (kg	g):			
Barcode:	50562	11815143		
Product Detai	ls			
Country of Origin	n: China			
Fitting Instructio	n: No			
Certification: CI	E & UKCA: No WRAS	S: N/A WRAS No: N/A		
Product Material	: Polym	arble		
Fixing Supplied:	No			
Pans/Bidets:	Trap Style: Not Applicab	le Includes Seat: Not Applicable		
Seats:	Seat Type: Not Applicabl	e Material: Not Applicable		
	Function: Not Applicabl	e Hinge Type: Not Applicable		
	Hinge Material: Not Appl	icable		
Cisterns:	Operating Type: Not App	licable Fittings: Not Applicable		
	Lever Type: Not Applical	ble		
Basins:	Ton Holey Two Torbeles			
Dasins:	Tap Hole: Two Tapholes	Chain Stay Hole: No		
	Template: Not Required	Waste Type Req: Slotted		
	Overflow Inc: Yes	Overflow Cover: Yes		