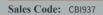
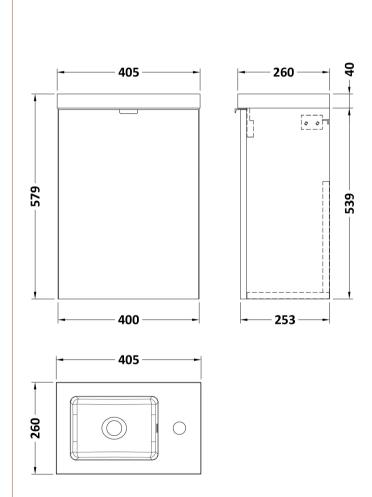
TECHNICAL DATA SHEET





Description: 400 1-Door Wall Hung Unit & Basin





Packaging Details Barcode: 5056211848950

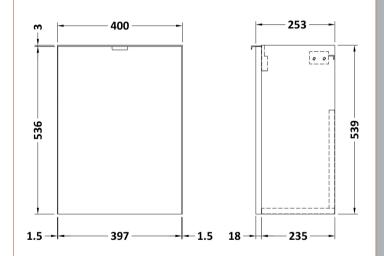
TECHNICAL DATA SHEET

ROXOR

Sales Code: OFF931

Description: 400 1-Door Wall Hung Unit (255mm)





Product Dimensions	
Height (mm):	540
Width (mm):	400
Depth (mm):	253
Nett Weight (kg):	8
Packaging Dimensions	
Height (mm):	560
Width (mm):	420
Depth (mm):	275
Gross Weight (kg):	8.5
Packaging Data	
Box Colour:	Brown Cardboard Box
Box Qty:	1
Label Size:	100 x 50
Label Colour:	White Label
Label Oty:	2
Outer Box Dimensions (If A	Applicable)
Height (mm):	- F F
Width (mm):	
Depth (mm):	
Gross Weight (kg):	
Barcode:	5056211848653
Product Details	
Country of Origin:	China
Fitting Instruction:	No
CE & UKCA:	N/A
FSC Certified Materials:	Yes
Colour:	Gloss Grey
Construction Method:	Cam & Wood Dowel
Construction Type:	Rigid
Cabinet Finish:	MFC Painted Gloss
Fascia Finish:	MFC Painted Gloss
Cabinet Thickness (mm):	16
Fascia Thickness (mm):	18
Drawer Included:	No
Drawer Type:	Not Applicable
No of Shelves:	0
Hinge Type:	95 Degree Clip-On Soft Close
Hinge Included:	Yes, Supplied
Adjustable Legs:	No, Not Required
Fixings Included:	Yes
Handle Style:	Modern
Waste Shroud:	No
Handle Included:	Yes, Supplied
Handle Type:	Wrapover

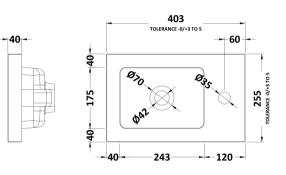
TECHNICAL DATA SHEET

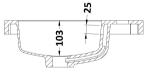
ROXOR

Sales Code: PMB301

Description: 400 Side Tap Basin 1Th (402.5X255x40)







Product Dime	nsions	
Height (mm):	135	
Width (mm):	403	
Depth (mm):	255	
Nett Weight (kg)	6.01	
Packaging Dir	nensions	
Height (mm):	315	
Width (mm):	205	
Depth (mm):	455	
Gross Weight (kg	s): 6.01	
Packaging Dat	ta	
Box Colour:		
Box Qty:		
Label Size:	Х	
Label Colour:		
Label Qty:		
Outer Box Dir	nensions (If Applicable)	
Height (mm):		
Width (mm):		
Depth (mm):		
Gross Weight (kg	;):	
Barcode:	5055369063024	
Product Detai	ls	
Country of Origin	n: China	
Fitting Instruction	n: No	
Certification: CE	& UKCA: Yes WRAS: N/A WRAS No: N/A	
Product Material:	Polymarble	
Fixing Supplied:	No	
Pans/Bidets:	Trap Style: Not Applicable Includes Seat: Not Applicable	
	1 2 11 contract the	
Seats:	Seat Type: Not Applicable Material: Not Applicable	
	Function: Not Included Hinge Type: Not Relevant	
	Hinge Material: Not Applicable	
Cisterns:	Operating Type: Not Applicable Fittings: None Included	
Cisterns:	Lever Type: Not Applicable	
Basins:	Tap Hole: One Taphole Chain Stay Hole: No	
	Template: Not Required Waste Type Req: Slotted	
	Overflow Inc: Overflow Cover: Yes	
	Inner Bowl Depth (mm): 103mm	