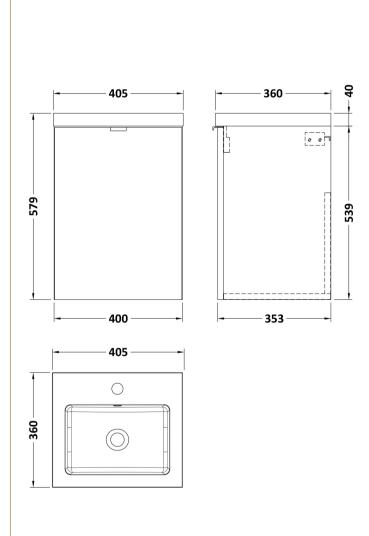
TECHNICAL DATA SHEET

ROXOR

Sales Code: CBI439 Description: 400 1-Door Wall Hung Unit & Basin



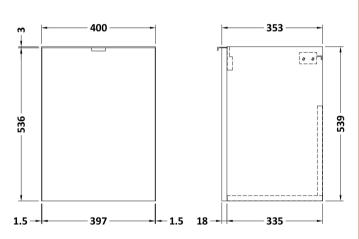


Packaging Details

Barcode: 5056211849087

Sales Code: OFG433 Description: 400 1-Door Wall Hung Unit (355mm)

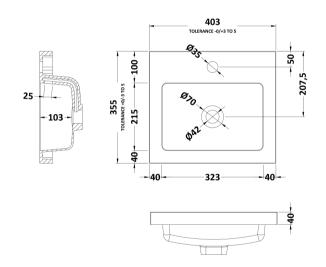




Product Dimensions	
Height (mm):	540
Width (mm):	400
Depth (mm):	353
Nett Weight (kg):	9.5
Packaging Dimensions	
Height (mm):	560
Width (mm):	420
Depth (mm):	375
Gross Weight (kg):	10
Packaging Data	
Box Colour:	Brown Cardboard Box
Box Qty:	1
Label Size:	100 x 50
Label Colour:	White Label
Label Oty:	2
Outer Box Dimensions (If A	
Height (mm):	ppicusicy
Width (mm):	
Depth (mm):	
Gross Weight (kg):	
Barcode:	5056211848783
Product Details	00002220 10100
Country of Origin:	China
Fitting Instruction:	No
CE & UKCA:	N/A
FSC Certified Materials:	Yes
Colour:	Gloss Grey Mist
Construction Method:	Cam & Wood Dowel
Construction Type:	Rigid
Cabinet Finish:	MFC Painted Gloss
Fascia Finish:	MFC Painted Gloss
Cabinet Thickness (mm):	16
Fascia Thickness (mm):	18
Drawer Included:	No
Drawer Type:	Not Applicable
No of Shelves:	0
Hinge Type:	95 Degree Clip-On Soft Close
Hinge Included:	Yes, Supplied
Adjustable Legs:	No, Not Required
Fixings Included:	Yes
TT 11 C/ 1	Contemporary
Handle Style:	
Waste Shroud:	No
	No Yes, Supplied

Sales Code: PMB311 Description: 400 Rear Tap Basin 1Th





D J 4 Di	•		
Product Dimer			
- 0 - ()-		355	
Width (mm):	403		
Depth (mm):		135	
Nett Weight (kg):			
Packaging Din			
Height (mm):	550		
Width (mm):		450	
Depth (mm):		420	
Gross Weight (kg):		6.01	
Packaging Dat	a		
Box Colour:		Brown Cardboard Box - Printed	
Box Qty:		1	
Label Size:		100 x 50	
Label Colour:	White	White Label	
Label Qty:		2	
Outer Box Din	nensions (If Applicabl	e)	
Height (mm):			
Width (mm):			
Depth (mm):			
Gross Weight (kg):		
Barcode: 5055369071968		369071968	
Product Detail	s		
Country of Origin:		China	
Fitting Instruction:		No	
Certification: CE	& UKCA: Yes WRA	S: N/A WRAS No: N/A	
Product Material:		marble	
Fixing Supplied:	No		
rumg supprieu.			
Pans/Bidets:	Trap Style: Not Applicab	ole Includes Seat: Not Applicable	
Seats:	Seat Type: Not Applicab	le Material: Not Applicable	
	Function: Not Applicab		
	Hinge Material: Not Applicable		
~~			
Cisterns:	Operating Type: Not Applicable Fittings: Not Applicable		
	Lever Type: Not Applica	ble	
Basins:	Tap Hole: One Taphole	Chain Stay Hole: No	
Dasins.	Template: Not Required	Waste Type Reg: Slotted	
	Overflow Inc: Yes	Overflow Cover: Yes	
	Inner Bowl Depth (mm):		