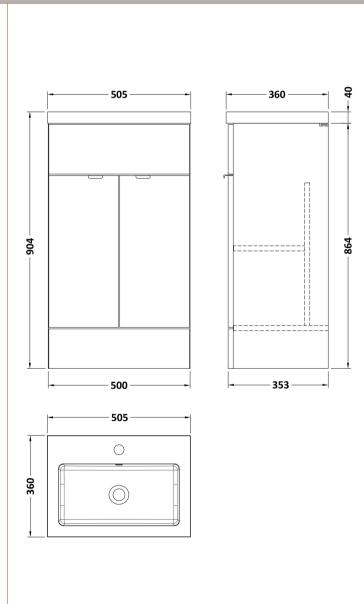
TECHNICAL DATA SHEET

ROXOR

Sales Code: CBI924 Description: 500mm Fd Vanity Unit & Basin



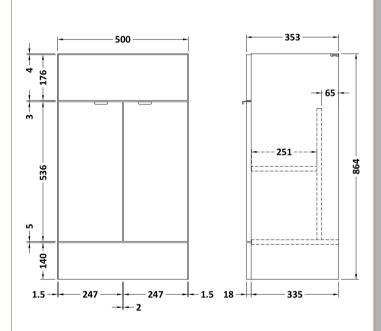


Packaging Details

Barcode: 5055275894484

Sales Code: OFF906 Description: 500 Vanity Unit (355mm Deep)

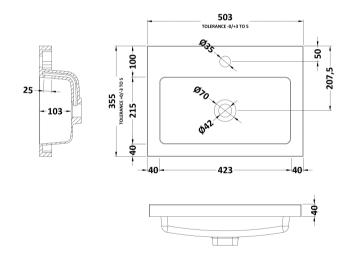




Product Dimensions	
Height (mm):	864
Width (mm):	500
Depth (mm):	355
Nett Weight (kg):	18
Packaging Dimensions	
Height (mm):	375
Width (mm):	525
Depth (mm):	900
Gross Weight (kg):	18.5
Packaging Data	
Box Colour:	Brown Cardboard Box
Box Qty:	1
Label Size:	100 x 50
Label Colour:	White Label
Label Oty:	2
Outer Box Dimensions (If A)	_
Height (mm):	ppicable)
Width (mm):	
Depth (mm):	
Gross Weight (kg):	
Barcode:	5055275873441
Product Details	3033213013111
Country of Origin:	China
Fitting Instruction:	No
CE & UKCA:	N/A
FSC Certified Materials:	Yes
Colour:	Gloss Grey
Construction Method:	Cam & Wood Dowel
Construction Type:	Rigid
Cabinet Finish:	MFC Painted Gloss
Fascia Finish:	MFC Painted Gloss
Cabinet Thickness (mm):	16
Fascia Thickness (mm):	18
Drawer Included:	No
Drawer Type:	Not Applicable
No of Shelves:	1
Hinge Type:	95 Degree Clip-On Soft Close
Hinge Included:	Yes
Adjustable Legs:	No
	Yes
Fixings Included:	
Fixings Included: Handle Style:	Contemporary
Handle Style:	Contemporary

Sales Code: PMB312 Description: 500 Rear Tap Basin 1Th





Product Dime	•
Height (mm):	355
Width (mm):	503
Depth (mm):	135
Nett Weight (kg)	
Packaging Dir	
Height (mm):	420
Width (mm):	210
Depth (mm):	550
Gross Weight (kg	
Packaging Da	
Box Colour:	Brown Cardboard Box - Printed
Box Qty:	1
Label Size:	100 x 50
Label Colour:	White Label
Label Qty:	2
Outer Box Dir	mensions (If Applicable)
Height (mm):	
Width (mm):	
Depth (mm):	
Gross Weight (kg	
Barcode:	5055369071975
Product Detai	ls
Country of Origin	n: China
Fitting Instructio	
Certification: CI	E & UKCA: Yes WRAS: N/A WRAS No: N/A
Product Material	: Polymarble
Fixing Supplied:	No
Pans/Bidets:	Trap Style: Not Applicable Includes Seat: Not Applicable
Seats:	Seat Type: Not Applicable Material: Not Applicable
- Settes:	Function: Not Applicable Hinge Type: Not Applicable
	Hinge Material: Not Applicable
	The state of the s
G* /	O C T Mathematically P'C Note 19 11
Cisterns:	Operating Type: Not Applicable Fittings: Not Applicable
	Lever Type: Not Applicable
Basins:	Tap Hole: One Taphole Chain Stay Hole: No
	Template: Not Required Waste Type Req: Slotted
	Overflow Inc: Yes Overflow Cover: Yes
	Inner Bowl Depth (mm): 103mm
	. , ,