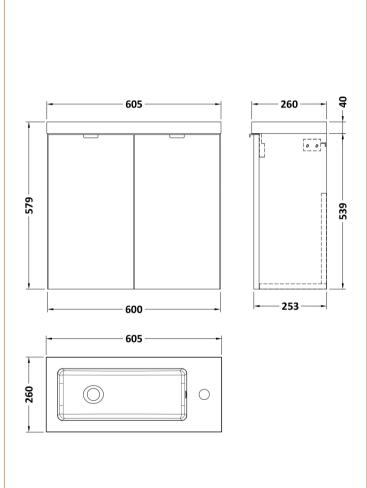
TECHNICAL DATA SHEET

ROXOR

Sales Code: CBI629 Description: 600 2-Door Wall Hung Unit & Basin



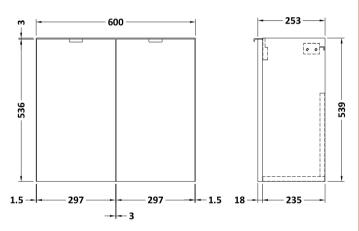


Packaging Details

Barcode: 5056211816126

Sales Code: OFF667 Description: 600 2-Door Wall Hung Unit





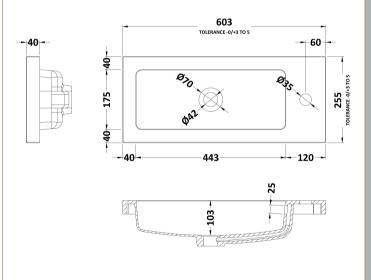
Product Dimensions	
Height (mm):	540
Width (mm):	600
Depth (mm):	253
Nett Weight (kg):	11
Packaging Dimensions	
Height (mm):	375
Width (mm):	620
Depth (mm):	560
Gross Weight (kg):	11.5
Packaging Data	
Box Colour:	Brown Cardboard Box
Box Qty:	1
Label Size:	100 x 50
Label Colour:	White Label
Label Qty:	2
Outer Box Dimensions (If A	pplicable)
Height (mm):	**
Width (mm):	
Depth (mm):	
Gross Weight (kg):	
Barcode:	5056211816096
Product Details	
Country of Origin:	United Kingdom
Fitting Instruction:	No
CE & UKCA:	N/A
FSC Certified Materials:	Yes
Colour:	Black Woodgrain
Construction Method:	Cam & Wood Dowel
Construction Type:	Rigid
Cabinet Finish:	MFC Textured Woodgrain
Fascia Finish:	MFC Textured Woodgrain
Cabinet Thickness (mm):	18
Fascia Thickness (mm):	18
Drawer Included:	No
Drawer Type:	Not Applicable
No of Shelves:	0
Hinge Type:	95 Degree Clip-On Soft Close
Hinge Included:	Yes, Supplied
Adjustable Legs:	No, Not Required
Fixings Included:	Yes
Handle Style:	Modern
Waste Shroud:	No
Handle Included:	Yes, Supplied

Wrapover

Handle Type:

Sales Code: PMB303 Description: 600 Side Tap Basin 1Th (602.5X255x40)





Product Dime	nsions	
Height (mm):	255	
Width (mm):	603	
Depth (mm):	135	
Nett Weight (kg)	: 9	
Packaging Dir	nensions	
Height (mm):	305	
Width (mm):	205	
Depth (mm):	655	
Gross Weight (kg	g): 9	
Packaging Da	ta	
Box Colour:	Brown Cardboard Box - Printed	
Box Qty:	1	
Label Size:	100 x 50	
Label Colour:	White Label	
Label Qty:	2	
Outer Box Dir	mensions (If Applicable)	
Height (mm):		
Width (mm):		
Depth (mm):		
Gross Weight (kg	g):	
Barcode:	5055369063048	
Product Detai	ls	
Country of Origin	n: China	
Fitting Instructio	n: No	
Certification: CI	E & UKCA: Yes WRAS: N/A WRAS No: N/A	
Product Material	: Polymarble	
Fixing Supplied:	No	
Pans/Bidets:	Trap Style: Not Applicable Includes Seat: Not Applicable	
Seats:	Seat Type: Not Applicable Material: Not Applicable	
Deats.	Function: Not Applicable Hinge Type: Not Applicable	
	Hinge Material: Not Applicable	
	уч на пострыешье	
Cisterns:	Operating Type: Not Applicable Fittings: Not Applicable	
Cisterns:	Operating Type: Not Applicable Fittings: Not Applicable Lever Type: Not Applicable	
	Level Type. Not Applicable	
Basins:	Tap Hole: One Taphole Chain Stay Hole: No	
	Template: Not Required Waste Type Req: Slotted	
	Overflow Inc: Yes Overflow Cover: Yes	
	Inner Bowl Depth (mm): 103mm	
	1 (). 10011111	