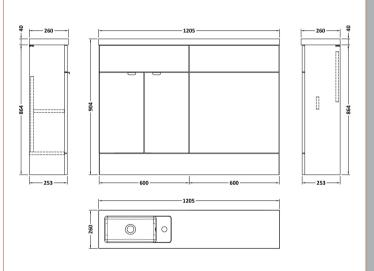
TECHNICAL DATA SHEET

ROXOR

Sales Code: CBI108 Description: 1200mm Combination - Compact Option 1



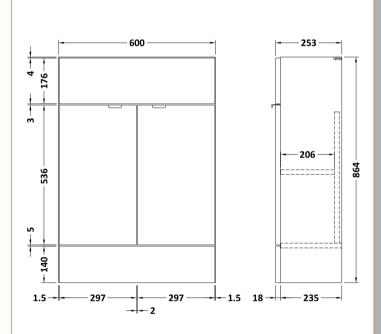


Packaging Details

Barcode: 5055275887103

Sales Code: OFF107 Description: 600 Vanity Unit (255mm Deep)

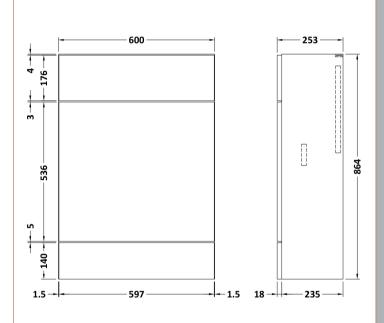




Product Dimensions				
Height (mm):	864			
Width (mm):				
	255			
Depth (mm): Nett Weight (kg):	17			
	11			
Packaging Dimensions				
Height (mm):	290			
Width (mm):	625			
Depth (mm):	875			
Gross Weight (kg):	17.5			
Packaging Data				
Box Colour:	Brown Cardboard Box			
Box Qty:	1			
Label Size:	100 x 50			
Label Colour:	Not Applicable			
Label Qty:	0			
Outer Box Dimensions (If App	licable)			
Height (mm):				
Width (mm):				
Depth (mm):				
Gross Weight (kg):				
Barcode:	5055275817223			
Product Details				
Country of Origin:	China			
Fitting Instruction:	No			
CE & UKCA:	N/A			
FSC Certified Materials:	Yes			
Colour:	Gloss White			
Construction Method:	Cam & Wood Dowel			
Construction Type:	Rigid			
Cabinet Finish:	MFC Painted Gloss			
Fascia Finish:	Mdf Painted Gloss			
Cabinet Thickness (mm):	16			
Fascia Thickness (mm):	18			
Drawer Included:	No			
Drawer Type:	Not Applicable			
No of Shelves:	1			
Hinge Type:	95 Degree Clip-On Soft Close			
Hinge Included:	Yes			
Adjustable Legs:	No			
Fixings Included:	Yes			
Handle Style:	Contemporary			
Waste Shroud:	No			
Handle Included:	Yes			
Handle Type:	Wrapover			

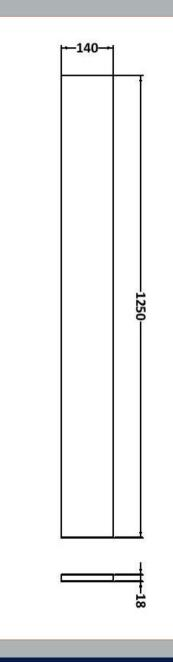
Sales Code: OFF147 Description: 600 Wc Unit (255mm Deep)





Product Dimensions				
Height (mm):	864			
Width (mm):	600			
Depth (mm):	255			
Nett Weight (kg):	14			
Packaging Dimensions				
Height (mm):	290			
Width (mm):	625			
Depth (mm):	875			
Gross Weight (kg):	14.5			
Packaging Data				
Box Colour:	Brown Cardboard Box			
Box Qty:	1			
Label Size:	100 x 50			
Label Colour:	Not Applicable			
Label Qty:	0			
Outer Box Dimensions (If A	Applicable)			
Height (mm):	-ppeuo-c)			
Width (mm):				
Depth (mm):				
Gross Weight (kg):				
Barcode:	5055275816837			
Product Details				
Country of Origin:	China			
Fitting Instruction:	No			
CE & UKCA:	N/A			
FSC Certified Materials:	Yes			
Colour:	Gloss White			
Construction Method:	Cam & Wood Dowel			
Construction Type:	Rigid			
Cabinet Finish:	MFC Painted Gloss			
Fascia Finish:	Mdf Painted Gloss			
Cabinet Thickness (mm):	16			
Fascia Thickness (mm):	18			
Drawer Included:	No			
Drawer Type:	Not Applicable			
No of Shelves:	0			
Hinge Type:	Not Applicable			
Hinge Included:	No			
Adjustable Legs:	No			
Fixings Included:	Yes			
Handle Style:	Not Applicable			
Waste Shroud:	No			
Handle Included:	No			
Handle Type:	Not Applicable			

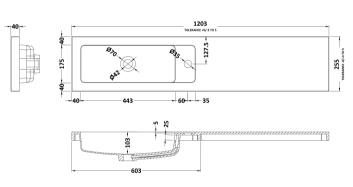
Sales Code: OFF191 Description: 1.25M Continuous Plinth (1250X140x18mm)



Product Dimensions					
Height (mm):	1250				
Width (mm):	145				
Depth (mm):	18				
Nett Weight (kg):	2				
Packaging Dimensions					
Height (mm):	20				
Width (mm):	150				
Depth (mm):	1260				
Gross Weight (kg):	2				
Packaging Data					
Box Colour:	Brown Cardboard Box				
Box Qty:	1				
Label Size:	100 x 50				
Label Colour:	Not Applicable				
Label Qty:	0				
Outer Box Dimensions (If Appl	icable)				
Height (mm):					
Width (mm):					
Depth (mm):					
Gross Weight (kg):					
Barcode:	5055275828366				
Product Details					
Country of Origin:	China				
Fitting Instruction:	No				
CE & UKCA:	N/A				
FSC Certified Materials:	Yes				
Colour:	Gloss White				
Construction Method:	Cam & Wood Dowel				
Construction Type:	Flat-Pack				
Cabinet Finish:	MFC Painted Gloss				
Fascia Finish:	Mdf Painted Gloss				
Cabinet Thickness (mm):	18				
Fascia Thickness (mm):	18				
Drawer Included:	No				
D T	NO				
Drawer Type:	Not Applicable				
No of Shelves:	Not Applicable Not Applicable				
	Not Applicable Not Applicable Not Applicable				
No of Shelves:	Not Applicable Not Applicable Not Applicable Not Applicable Not Applicable				
No of Shelves: Hinge Type: Hinge Included: Adjustable Legs:	Not Applicable Not Applicable Not Applicable Not Applicable Not Applicable No				
No of Shelves: Hinge Type: Hinge Included:	Not Applicable Not Applicable Not Applicable Not Applicable Not Applicable No No				
No of Shelves: Hinge Type: Hinge Included: Adjustable Legs: Fixings Included: Handle Style:	Not Applicable Not Applicable Not Applicable Not Applicable Not Applicable No No No No				
No of Shelves: Hinge Type: Hinge Included: Adjustable Legs: Fixings Included: Handle Style: Waste Shroud:	Not Applicable Not Applicable Not Applicable Not Applicable Not Applicable No No No Not Applicable Not Applicable				
No of Shelves: Hinge Type: Hinge Included: Adjustable Legs: Fixings Included: Handle Style:	Not Applicable Not Applicable Not Applicable Not Applicable Not Applicable No No No No				

Sales Code: PMB404 Description: 1200 Straight Polymarble Basin





Product Dime	nsions				
Height (mm):		135			
Width (mm):		1203			
Depth (mm):		255			
Nett Weight (kg):		14			
Packaging Din	nensions				
Height (mm):		190			
Width (mm):		320			
Depth (mm):		1260			
Gross Weight (kg	g):	14			
Packaging Dat	ta				
Box Colour:		Brown C	ardb	ooard Box - Printed	
Box Qty:		1			
Label Size:		100 x	50		
Label Colour:		White La	bel		
Label Qty:		2			
Outer Box Din	nensions (If App	licable)			
Height (mm):	· **				
Width (mm):					
Depth (mm):					
Gross Weight (kg	g):				
Barcode:		5055275	8124	40	
Product Detail	ls				
Country of Origin	1:	China			
Fitting Instruction	n:	No			
Certification: CE	& UKCA: No	WRAS: I	N/A	WRAS No: N/A	
Product Material:		Polymar	ble		
Fixing Supplied:		No			
Pans/Bidets:	Trap Style: Not Ap	plicable		Includes Seat: Not Applicable	
Seats:	Seat Type: Not Ap	plicable		Material: Not Applicable	
		plicable		Hinge Type: Not Applicable	
	Hinge Material: Not Applicable				
Cisterns:	Operating Type: N	ot Applica	able	Fittings: Not Applicable	
Cisteriis	Lever Type: Not Applicable Lever Type: Not Applicable				
	Level Type. Neer	ррисавие			
Basins:	Tap Hole: One Ta	nhole	-	Chain Stay Hole: No	
	Template: Not Rec			Waste Type Req: Slotted	
	Overflow Inc: Yes	,		Overflow Cover: Yes	
		mm): 103		Stellion Cover. 163	
	Inner Bowl Depth (mm): 103mm				