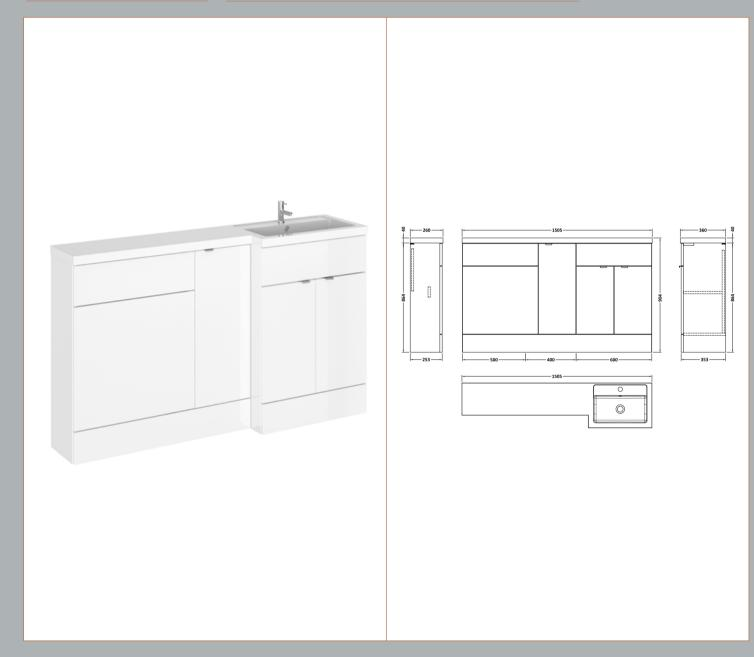
TECHNICAL DATA SHEET

ROXOR

Sales Code: CBI114 Description: 1500mm Combination - Fd Option 2 - Rh

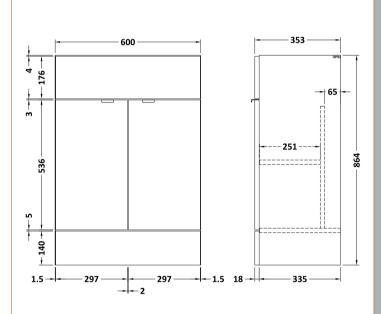


Packaging Details

Barcode: 5055275887165

Sales Code: OFF108 Description: 600 Vanity Unit (355mm Deep)

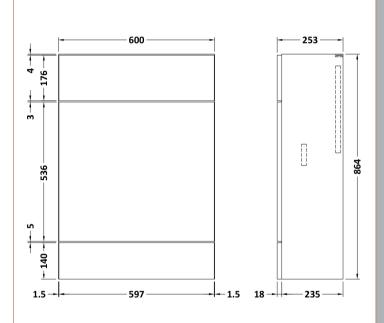




| Product Dimensions | | | |
|----------------------------|------------------------------|--|--|
| Height (mm): | 864 | | |
| Width (mm): | 600 | | |
| Depth (mm): | 355 | | |
| Nett Weight (kg): | 20.5 | | |
| Packaging Dimensions | | | |
| Height (mm): | 375 | | |
| Width (mm): | 620 | | |
| Depth (mm): | 900 | | |
| Gross Weight (kg): | 21 | | |
| Packaging Data | | | |
| Box Colour: | Brown Cardboard Box | | |
| Box Qty: | 1 | | |
| Label Size: | 100 x 50 | | |
| Label Colour: | Not Applicable | | |
| Label Qty: | 0 | | |
| Outer Box Dimensions (If A | pplicable) | | |
| Height (mm): | | | |
| Width (mm): | | | |
| Depth (mm): | | | |
| Gross Weight (kg): | | | |
| Barcode: | 5055275817391 | | |
| Product Details | | | |
| Country of Origin: | China | | |
| Fitting Instruction: | No | | |
| CE & UKCA: | N/A | | |
| FSC Certified Materials: | Yes | | |
| Colour: | Gloss White | | |
| Construction Method: | Cam & Wood Dowel | | |
| Construction Type: | Rigid | | |
| Cabinet Finish: | MFC Painted Gloss | | |
| Fascia Finish: | Mdf Painted Gloss | | |
| Cabinet Thickness (mm): | 16 | | |
| Fascia Thickness (mm): | 18 | | |
| Drawer Included: | No | | |
| Drawer Type: | Not Applicable | | |
| No of Shelves: | 1 | | |
| Hinge Type: | 95 Degree Clip-On Soft Close | | |
| Hinge Included: | Yes | | |
| Adjustable Legs: | No | | |
| Fixings Included: | Yes | | |
| Handle Style: | Contemporary | | |
| Waste Shroud: | No | | |
| Handle Included: | Yes | | |
| Handle Type: | Wrapover | | |
| | | | |

Sales Code: OFF147 Description: 600 Wc Unit (255mm Deep)

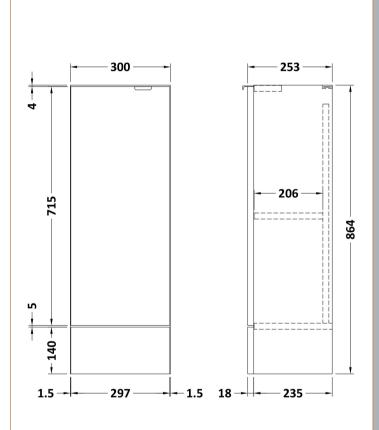




| Product Dimensions | | | |
|-----------------------------|--------------------------------------|--|--|
| Height (mm): | 864 | | |
| Width (mm): | 600 | | |
| Depth (mm): | 255 | | |
| Nett Weight (kg): | 14 | | |
| Packaging Dimensions | | | |
| Height (mm): | 290 | | |
| Width (mm): | 625 | | |
| Depth (mm): | 875 | | |
| Gross Weight (kg): | 14.5 | | |
| Packaging Data | 110 | | |
| Box Colour: | Brown Cardboard Box | | |
| Box Qty: | 1 | | |
| Label Size: | | | |
| Label Colour: | 100 x 50 Not Applicable | | |
| Label Oty: | 0 | | |
| | | | |
| Outer Box Dimensions (If A | хррпсавіе) | | |
| Height (mm): | | | |
| Width (mm): | | | |
| Depth (mm): | | | |
| Gross Weight (kg): Barcode: | 5055275816837 | | |
| Product Details | 3033213616631 | | |
| Country of Origin: | China | | |
| Fitting Instruction: | China | | |
| CE & UKCA: | No N/A | | |
| FSC Certified Materials: | N/A | | |
| Colour: | Yes | | |
| Construction Method: | Gloss White Cam & Wood Dowel | | |
| Construction Type: | | | |
| Cabinet Finish: | Rigid MFC Painted Gloss | | |
| Fascia Finish: | MFC Painted Gloss Mdf Painted Gloss | | |
| Cabinet Thickness (mm): | 16 | | |
| Fascia Thickness (mm): | 18 | | |
| Drawer Included: | No | | |
| Drawer Type: | Not Applicable | | |
| No of Shelves: | 0 | | |
| Hinge Type: | Not Applicable | | |
| Hinge Included: | No No | | |
| Adjustable Legs: | No | | |
| Fixings Included: | Yes | | |
| Handle Style: | Not Applicable | | |
| Waste Shroud: | No | | |
| Handle Included: | No | | |
| Handle Type: | Not Applicable | | |
| | | | |

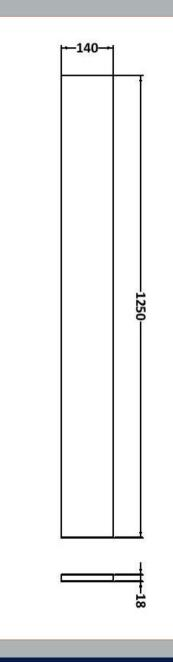
Sales Code: OFF181 Description: 300 Base Unit (255mm Deep)





| Product Dimensions | | | |
|----------------------------|------------------------------|--|--|
| Height (mm): | 864 | | |
| Width (mm): | 300 | | |
| Depth (mm): | 255 | | |
| Nett Weight (kg): | 11 | | |
| Packaging Dimensions | | | |
| Height (mm): | 290 | | |
| Width (mm): | 325 | | |
| Depth (mm): | 875 | | |
| Gross Weight (kg): | 11.5 | | |
| Packaging Data | | | |
| Box Colour: | Brown Cardboard Box | | |
| Box Qty: | 1 | | |
| Label Size: | 100 x 50 | | |
| Label Colour: | Not Applicable | | |
| Label Qty: | 0 | | |
| Outer Box Dimensions (If A | pplicable) | | |
| Height (mm): | | | |
| Width (mm): | | | |
| Depth (mm): | | | |
| Gross Weight (kg): | | | |
| Barcode: | 5055275816981 | | |
| Product Details | | | |
| Country of Origin: | China | | |
| Fitting Instruction: | No | | |
| CE & UKCA: | N/A | | |
| FSC Certified Materials: | Yes | | |
| Colour: | Gloss White | | |
| Construction Method: | Cam & Wood Dowel | | |
| Construction Type: | Rigid | | |
| Cabinet Finish: | MFC Painted Gloss | | |
| Fascia Finish: | Mdf Painted Gloss | | |
| Cabinet Thickness (mm): | 16 | | |
| Fascia Thickness (mm): | 18 | | |
| Drawer Included: | No | | |
| Drawer Type: | Not Applicable | | |
| No of Shelves: | 1 | | |
| Hinge Type: | 95 Degree Clip-On Soft Close | | |
| Hinge Included: | Yes | | |
| Adjustable Legs: | No | | |
| Fixings Included: | Yes | | |
| Handle Style: | Contemporary | | |
| Waste Shroud: | No | | |
| Handle Included: | Yes | | |
| Handle Type: | Wranover | | |

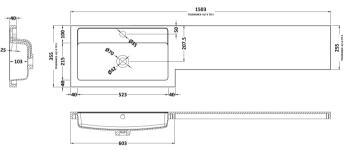
Sales Code: OFF191 Description: 1.25M Continuous Plinth (1250X140x18mm)



| Product Dimensions | | | |
|---|--|--|--|
| Height (mm): | 1250 | | |
| Width (mm): | 145 | | |
| Depth (mm): | 18 | | |
| Nett Weight (kg): | 2 | | |
| Packaging Dimensions | | | |
| Height (mm): | 20 | | |
| Width (mm): | 150 | | |
| Depth (mm): | 1260 | | |
| Gross Weight (kg): | 2 | | |
| Packaging Data | | | |
| Box Colour: | Brown Cardboard Box | | |
| Box Qty: | 1 | | |
| Label Size: | 100 x 50 | | |
| Label Colour: | Not Applicable | | |
| Label Qty: | 0 | | |
| Outer Box Dimensions (If Appl | icable) | | |
| Height (mm): | | | |
| Width (mm): | | | |
| Depth (mm): | | | |
| Gross Weight (kg): | | | |
| Barcode: | 5055275828366 | | |
| Product Details | | | |
| Country of Origin: | China | | |
| Fitting Instruction: | No | | |
| CE & UKCA: | N/A | | |
| FSC Certified Materials: | Yes | | |
| | 163 | | |
| Colour: | Gloss White | | |
| | | | |
| Colour: | Gloss White | | |
| Colour: Construction Method: | Gloss White Cam & Wood Dowel | | |
| Colour: Construction Method: Construction Type: | Gloss White Cam & Wood Dowel Flat-Pack | | |
| Colour: Construction Method: Construction Type: Cabinet Finish: | Gloss White Cam & Wood Dowel Flat-Pack MFC Painted Gloss | | |
| Colour: Construction Method: Construction Type: Cabinet Finish: Fascia Finish: | Gloss White Cam & Wood Dowel Flat-Pack MFC Painted Gloss Mdf Painted Gloss | | |
| Colour: Construction Method: Construction Type: Cabinet Finish: Fascia Finish: Cabinet Thickness (mm): | Gloss White Cam & Wood Dowel Flat-Pack MFC Painted Gloss Mdf Painted Gloss 18 | | |
| Colour: Construction Method: Construction Type: Cabinet Finish: Fascia Finish: Cabinet Thickness (mm): Fascia Thickness (mm): | Gloss White Cam & Wood Dowel Flat-Pack MFC Painted Gloss Mdf Painted Gloss 18 | | |
| Colour: Construction Method: Construction Type: Cabinet Finish: Fascia Finish: Cabinet Thickness (mm): Fascia Thickness (mm): Drawer Included: | Gloss White Cam & Wood Dowel Flat-Pack MFC Painted Gloss Mdf Painted Gloss 18 18 | | |
| Colour: Construction Method: Construction Type: Cabinet Finish: Fascia Finish: Cabinet Thickness (mm): Fascia Thickness (mm): Drawer Included: Drawer Type: | Gloss White Cam & Wood Dowel Flat-Pack MFC Painted Gloss Mdf Painted Gloss 18 18 No Not Applicable | | |
| Colour: Construction Method: Construction Type: Cabinet Finish: Fascia Finish: Cabinet Thickness (mm): Fascia Thickness (mm): Drawer Included: Drawer Type: No of Shelves: | Gloss White Cam & Wood Dowel Flat-Pack MFC Painted Gloss Mdf Painted Gloss 18 18 No Not Applicable Not Applicable | | |
| Colour: Construction Method: Construction Type: Cabinet Finish: Fascia Finish: Cabinet Thickness (mm): Fascia Thickness (mm): Drawer Included: Drawer Type: No of Shelves: Hinge Type: | Gloss White Cam & Wood Dowel Flat-Pack MFC Painted Gloss Mdf Painted Gloss 18 18 No Not Applicable Not Applicable Not Applicable | | |
| Colour: Construction Method: Construction Type: Cabinet Finish: Fascia Finish: Cabinet Thickness (mm): Fascia Thickness (mm): Drawer Included: Drawer Type: No of Shelves: Hinge Type: Hinge Included: | Gloss White Cam & Wood Dowel Flat-Pack MFC Painted Gloss Mdf Painted Gloss 18 18 No Not Applicable Not Applicable Not Applicable Not Applicable Not Applicable | | |
| Colour: Construction Method: Construction Type: Cabinet Finish: Fascia Finish: Cabinet Thickness (mm): Fascia Thickness (mm): Drawer Included: Drawer Type: No of Shelves: Hinge Type: Hinge Included: Adjustable Legs: | Gloss White Cam & Wood Dowel Flat-Pack MFC Painted Gloss Mdf Painted Gloss 18 18 No Not Applicable | | |
| Colour: Construction Method: Construction Type: Cabinet Finish: Fascia Finish: Cabinet Thickness (mm): Fascia Thickness (mm): Drawer Included: Drawer Type: No of Shelves: Hinge Type: Hinge Included: Adjustable Legs: Fixings Included: Handle Style: Waste Shroud: | Gloss White Cam & Wood Dowel Flat-Pack MFC Painted Gloss Mdf Painted Gloss 18 18 No Not Applicable | | |
| Colour: Construction Method: Construction Type: Cabinet Finish: Fascia Finish: Cabinet Thickness (mm): Fascia Thickness (mm): Drawer Included: Drawer Type: No of Shelves: Hinge Type: Hinge Included: Adjustable Legs: Fixings Included: Handle Style: | Gloss White Cam & Wood Dowel Flat-Pack MFC Painted Gloss Mdf Painted Gloss 18 18 No Not Applicable | | |

Sales Code: PMB415R Description: 1500 L Shaped Polymarble Basin Rh





| Product Dime | nsions | | |
|---------------------------------|---------------|-----------------------|-------------------------------|
| Height (mm): | | 135 | |
| Width (mm): | | 1503 | |
| Depth (mm): | | 355 | |
| Nett Weight (kg) | : | 21 | |
| Packaging Dir | nensions | | |
| Height (mm): | | 190 | |
| Width (mm): | | 420 | |
| Depth (mm): | | 1570 | |
| Gross Weight (kg | g): | 21 | |
| Packaging Da | ta | | |
| Box Colour: | | Brown Car | dboard Box - Printed |
| Box Qty: | | 1 | |
| Label Size: | | 100 x 50 | |
| Label Colour: | | White Lab | el |
| Label Qty: | | 2 | |
| Outer Box Dir | nensions (I | f Applicable) | |
| Height (mm): | | | |
| Width (mm): | | | |
| Depth (mm): | | | |
| Gross Weight (kg | g): | | |
| Barcode: | | 505527581 | 2501 |
| Product Detai | ls | | |
| Country of Origin | n: | China | |
| Fitting Instruction | n: | No | |
| Certification: CE | | No WRAS: N/ | A WRAS No: N/A |
| Product Material | : | Polymarbl | e |
| Fixing Supplied: | | No | |
| | | | |
| Pans/Bidets: | Trap Style: | Not Applicable | Includes Seat: Not Applicable |
| | | | |
| Seats: | Seat Type: | Not Applicable | Material: Not Applicable |
| - Carest | | Not Applicable | Hinge Type: Not Applicable |
| | | ial: Not Applicabl | |
| | <i>G</i> | тос принави | |
| Cistorns | Operating T | ype: Not Applicab | le Fittings: Not Applicable |
| Cisterns: Operating Type: Not A | | | te Fittings. Not Applicable |
| | Level Type: | пос аррпсавте | |
| Basins: | Tap Hole: C | ne Taphole | Chain Stay Hole: No |
| | | lot Required | Waste Type Req: Slotted |
| | Overflow Inc | | Overflow Cover: Yes |
| | | Depth (mm): 103m | |
| | Ziller Dowl I | 5 cpui (iiiii). 10311 | |