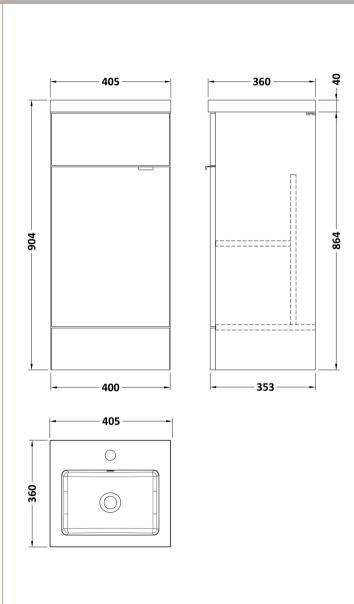
Sales Code: CBI923 Description: 400mm Fd Vanity Unit & Basin



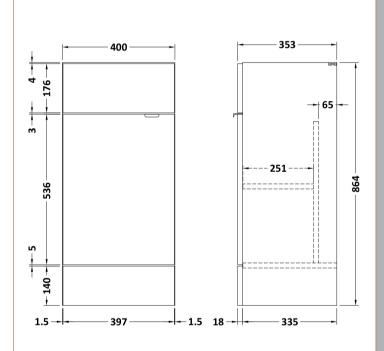


Th		T .	• •
Pac	kaging	T I let	2116
1 ac	magning	DU	CELLS:

Barcode: 5055275894477

Sales Code: OFF904 Description: 400 Vanity Unit (355mm Deep)

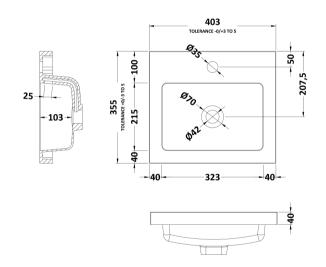




<b>Product Dimensions</b>	
Height (mm):	864
Width (mm):	400
Depth (mm):	355
Nett Weight (kg):	15.5
Packaging Dimensions	
Height (mm):	375
Width (mm):	425
Depth (mm):	900
Gross Weight (kg):	16
Packaging Data	
Box Colour:	Brown Cardboard Box
Box Qty:	1
Label Size:	100 x 50
Label Colour:	White Label
Label Oty:	2
Outer Box Dimensions (If A	
Height (mm):	ippieusie)
Width (mm):	
Depth (mm):	
Gross Weight (kg):	
Barcode:	5055275873427
Product Details	3033213013121
Country of Origin:	China
Fitting Instruction:	No
CE & UKCA:	N/A
FSC Certified Materials:	Yes
Colour:	Gloss Grey
Construction Method:	Cam & Wood Dowel
Construction Type:	Rigid
Cabinet Finish:	MFC Painted Gloss
Fascia Finish:	MFC Painted Gloss
Cabinet Thickness (mm):	16
Fascia Thickness (mm):	18
Drawer Included:	No
Drawer Type:	Not Applicable
No of Shelves:	1
Hinge Type:	95 Degree Clip-On Soft Close
Hinge Included:	Yes
Adjustable Legs:	No
Fixings Included:	Yes
Handle Style:	Contemporary
Waste Shroud:	No
Handle Included:	Yes
Handle Type:	Wrapover

Sales Code: PMB311 Description: 400 Rear Tap Basin 1Th





D J 4 Di	•		
Product Dimer			
Height (mm):	355		
Width (mm):	403		
Depth (mm):	135		
Nett Weight (kg):			
Packaging Din			
Height (mm):	550		
Width (mm):	450		
Depth (mm):		420	
Gross Weight (kg			
Packaging Dat			
Box Colour:	Brow	vn Cardboard Box - Printed	
Box Qty:	1		
Label Size:		x 50	
Label Colour:		e Label	
Label Qty:	2		
Outer Box Din	nensions (If Applicabl	(e)	
Height (mm):			
Width (mm):			
Depth (mm):			
Gross Weight (kg	):		
Barcode:	5055	369071968	
<b>Product Detail</b>	s		
Country of Origin	: Chin	a	
Fitting Instruction	n: No		
Certification: CE	& UKCA: Yes WRA	S: N/A WRAS No: N/A	
Product Material:	Polyi	marble	
Fixing Supplied:	No		
Pans/Bidets:	Trap Style: Not Applicat	ole Includes Seat: Not Applicable	
Seats:	Seat Type: Not Applicab	ole Material: Not Applicable	
	Function: Not Applicab		
	Hinge Material: Not App		
Cisterns:	Operating Type: Not App	plicable Fittings: Not Applicable	
Cisteriis	Lever Type: Not Applica		
	Level Type. Not Applied		
Basins:	Tap Hole: One Taphole	Chain Stay Hole: No	
	Template: Not Required		
	Overflow Inc: Yes	Overflow Cover: Yes	
	Inner Bowl Depth (mm):		