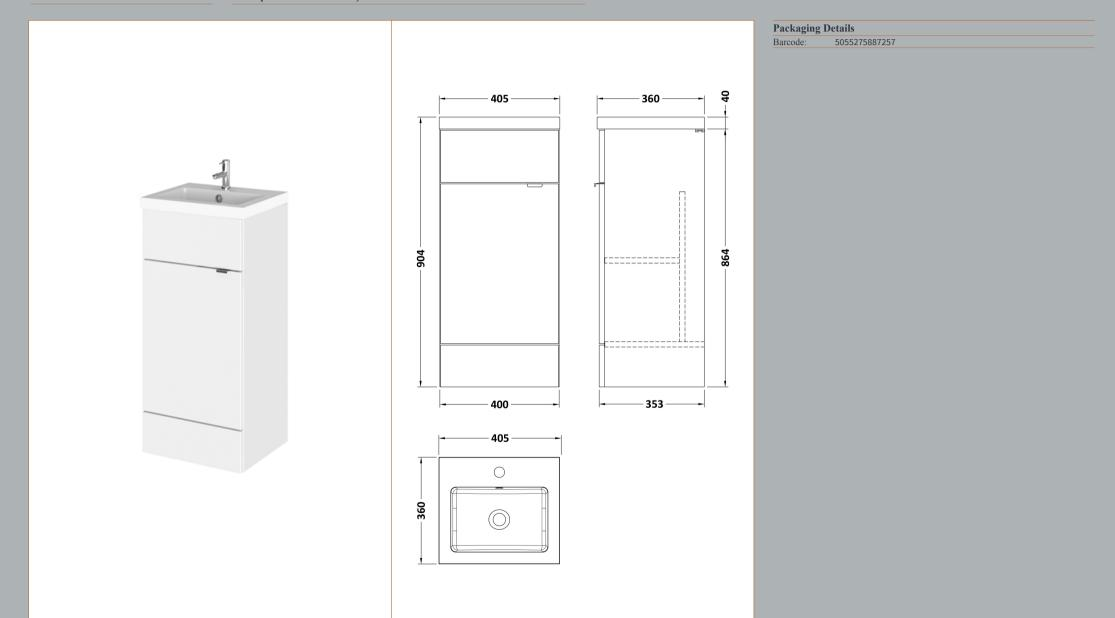
## TECHNICAL DATA SHEET

ROXOR

Sales Code: CBI123

**Description:** 400mm Fd Vanity Unit & Basin



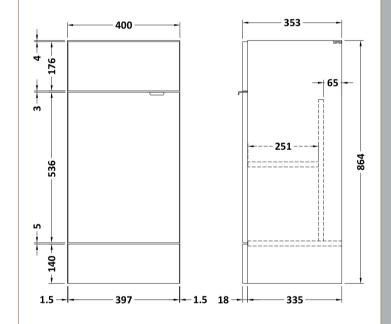
## TECHNICAL DATA SHEET

ROXOR

Sales Code: OFF104

**Description:** 400 Vanity Unit (355mm Deep)





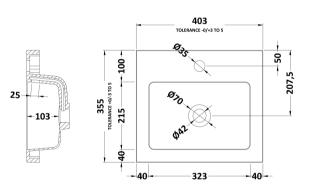
Product Dimensions	
Height (mm):	864
Width (mm):	400
Depth (mm):	355
Nett Weight (kg):	15.5
Packaging Dimensions	
Height (mm):	375
Width (mm):	425
Depth (mm):	875
Gross Weight (kg):	16
Packaging Data	
Box Colour:	Brown Cardboard Box
Box Qty:	1
Label Size:	100 x 50
Label Colour:	Not Applicable
Label Qty:	0
Outer Box Dimensions (If A	Applicable)
Height (mm):	
Width (mm):	
Depth (mm):	
Gross Weight (kg):	
Barcode:	5055275817292
Product Details	
Country of Origin:	China
Fitting Instruction:	No
CE & UKCA:	N/A
FSC Certified Materials:	Yes
Colour:	Gloss White
Construction Method:	Cam & Wood Dowel
Construction Type:	Rigid
Cabinet Finish:	MFC Painted Gloss
Fascia Finish:	Mdf Painted Gloss
Cabinet Thickness (mm):	16
Fascia Thickness (mm):	18
Drawer Included:	No
Drawer Type:	Not Applicable
No of Shelves:	1
Hinge Type:	95 Degree Clip-On Soft Close
Hinge Included:	Yes
Adjustable Legs:	No
Fixings Included:	Yes
Handle Style:	Contemporary
Waste Shroud:	No
Handle Included:	Yes
Handle Type:	Wrapover

ROXOR

Sales Code: PMB311

**Description:** 400 Rear Tap Basin 1Th







Product Dime	nsions	
Height (mm):	355	
Width (mm):	403	
Depth (mm):	135	
Nett Weight (kg)	6.01	
<b>Packaging Dir</b>	nensions	
Height (mm):	550	
Width (mm):	450	
Depth (mm):	420	
Gross Weight (kg	s): 6.01	
Packaging Dat	ta	
Box Colour:	Brown Cardboard Box - Printed	
Box Qty:	1	
Label Size:	100 x 50	
Label Colour:	White Label	
Label Qty:	2	
Outer Box Dir	nensions (If Applicable)	
Height (mm):		
Width (mm):		
Depth (mm):		
Gross Weight (kg	s):	
Barcode:	5055369071968	
<b>Product Detai</b>	ls	
Country of Origin	n: China	
Fitting Instruction	1: No	
Certification: CE	& UKCA: Yes WRAS: N/A WRAS No: N/A	
Product Material:	Polymarble	
Fixing Supplied:	No	
0 11		
Pans/Bidets:	Trap Style: Not Applicable Includes Seat: Not Applicable	
Seats:	Seat Type: Not Applicable Material: Not Applicable	
	Function: Not Applicable Hinge Type: Not Applicable	
	Hinge Material: Not Applicable	
Cisterns:	Operating Type: Not Applicable Fittings: Not Applicable	
Cisteriis:	Lever Type: Not Applicable	
Basins:	Tap Hole: One Taphole Chain Stay Hole: No	
	Template: Not Required Waste Type Req: Slotted	
	Overflow Inc: Yes Overflow Cover: Yes	
	Inner Bowl Depth (mm): 103mm	