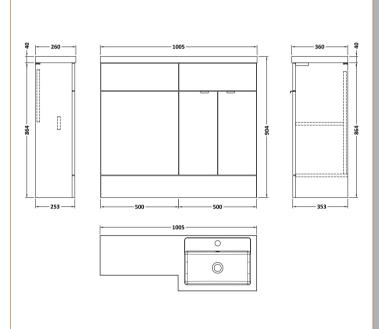
TECHNICAL DATA SHEET

ROXOR

Sales Code: CBI127 Description: 1000mm Combination - Fd - Rh



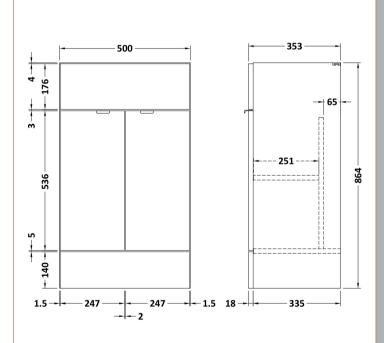


Packaging Details

Barcode: 5055275887295

Sales Code: OFF106 Description: 500 Vanity Unit (355mm Deep)

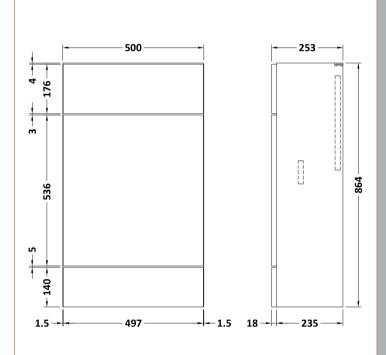




Product Dimensions		
Height (mm):	864	
Width (mm):	500	
Depth (mm):	355	
Nett Weight (kg):	18	
Packaging Dimensions		
Height (mm):	375	
Width (mm):	520	
Depth (mm):	900	
Gross Weight (kg):	18.5	
Packaging Data		
Box Colour:	Brown Cardboard Box	
Box Qty:	1	
Label Size:	100 x 50	
Label Colour:	Not Applicable	
Label Qty:	0	
Outer Box Dimensions (If A)	oplicable)	
Height (mm):	· · · · · · · · · · · · · · · · · · ·	
Width (mm):		
Depth (mm):		
Gross Weight (kg):		
Barcode:	5055275817346	
Product Details		
Country of Origin:	China	
Fitting Instruction:	No	
CE & UKCA:	N/A	
FSC Certified Materials:	Yes	
Colour:	Gloss White	
Construction Method:	Cam & Wood Dowel	
Construction Type:	Rigid	
Cabinet Finish:	MFC Painted Gloss	
Fascia Finish:	Mdf Painted Gloss	
Cabinet Thickness (mm):	16	
Fascia Thickness (mm):	18	
Drawer Included:	No	
Drawer Type:	Not Applicable	
No of Shelves:	1	
Hinge Type:	95 Degree Clip-On Soft Close	
Hinge Included:	Yes	
Adjustable Legs:	No	
Fixings Included:	Yes	
Handle Style:	Contemporary	
Waste Shroud:	No	
Handle Included:	Yes	
Handle Type:	Wrapover	

Sales Code: OFF145 Description: 500 Wc Unit (255mm Deep)

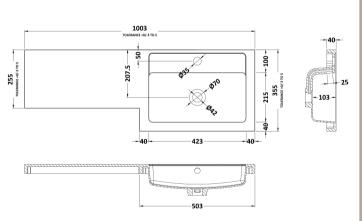




Product Dimensions			
Height (mm):	864		
Width (mm):	500		
Depth (mm):	255		
Nett Weight (kg):	11.5		
Packaging Dimensions			
Height (mm):	290		
Width (mm):	525		
Depth (mm):	875		
Gross Weight (kg):	12		
Packaging Data			
Box Colour:	Brown Cardboard Box		
Box Qty:	1		
Label Size:	100 x 50		
Label Colour:	Not Applicable		
Label Qty:	0		
Outer Box Dimensions (If Ap	plicable)		
Height (mm):			
Width (mm):			
Depth (mm):			
Gross Weight (kg):			
Barcode:	5055275816752		
Product Details			
Country of Origin:	China		
Fitting Instruction:	No		
CE & UKCA:	N/A		
FSC Certified Materials:	Yes		
Colour:	Gloss White		
Construction Method:	Cam & Wood Dowel		
Construction Type:	Rigid		
Cabinet Finish:	MFC Painted Gloss		
Fascia Finish:	Mdf Painted Gloss		
Cabinet Thickness (mm):	16		
Fascia Thickness (mm):	18		
Drawer Included:	No		
Drawer Type:	Not Applicable		
No of Shelves:	0		
Hinge Type:	Not Applicable		
Hinge Included:	No		
Adjustable Legs:	No		
Fixings Included:	Yes		
Handle Style:	Not Applicable		
Waste Shroud:	No		
Handle Included:	No		
Handle Type:	Not Applicable		

Sales Code: PMB412R Description: 1000 L Shaped Basin Rh





Product Dime	nsions				
Height (mm):		135			
Width (mm):		1003			
Depth (mm): Nett Weight (kg):		355	355 15		
		15			
Packaging Dir	nensions				
Height (mm):		190			
Width (mm):		420	420		
Depth (mm):		1060	1060		
Gross Weight (kg	g):	15			
Packaging Dat	ta				
Box Colour:		Brown Card	Brown Cardboard Box		
Box Qty:		1			
Label Size:		100 x 50			
Label Colour: Label Qty:		White Label	White Label 2		
		2			
Outer Box Dir	nensions (If A	Applicable)			
Height (mm):					
Width (mm):					
Depth (mm):					
Gross Weight (kg	g):				
Barcode:		5055275828	5055275828915		
Product Detai	ls				
Country of Origin	n:	China			
Fitting Instruction	n:	No			
Certification: CE	& UKCA: No	WRAS: N/A	WRAS No: N/A		
Product Material:		Polymarble			
Fixing Supplied:		No			
Pans/Bidets:	Trap Style: N	ot Applicable	Includes Seat: No		
Seats:	Seat Type: No	ot Applicable	Material: Not Applicable		
	Function: Not Included		Hinge Type: Not Relevant		
	Hinge Materia	l: Not Applicable			
Cisterns:	Operating Tvr	e: Not Applicable	Fittings: None Included		
		Not Applicable			

Basins:

Tap Hole: One Taphole

Template: Not Required

Inner Bowl Depth (mm): 103mm

Overflow Inc: Yes

Chain Stay Hole: No

Overflow Cover: Yes

Waste Type Req: Slotted