TECHNICAL DATA SHEET

ROXOR

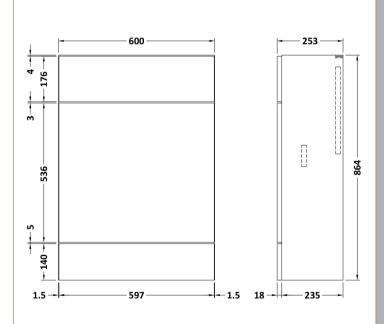
Sales Code: CBI119A **Description:** 600 Wc Unit (255mm Deep) 605 **- 260** -882 600 253 -

Packaging Details

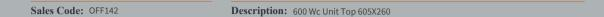
Barcode: 5056462603094


Sales Code: OFF147 Description: 600 Wc Unit (255mm Deep)





Product Dimensions	
Height (mm):	864
Width (mm):	600
Depth (mm):	255
Nett Weight (kg):	14
Packaging Dimensions	
Height (mm):	290
Width (mm):	625
Depth (mm):	875
Gross Weight (kg):	14.5
Packaging Data	
Box Colour:	Brown Cardboard Box
Box Oty:	1
Label Size:	100 x 50
Label Colour:	Not Applicable
Label Qty:	0
Outer Box Dimensions (If App	olicable)
Height (mm):	
Width (mm):	
Depth (mm):	
Gross Weight (kg):	
Barcode:	5055275816837
Product Details	
Country of Origin:	China
Fitting Instruction:	No
CE & UKCA:	N/A
FSC Certified Materials:	Yes
Colour:	Gloss White
Construction Method:	Cam & Wood Dowel
Construction Type:	Rigid
Cabinet Finish:	MFC Painted Gloss
Fascia Finish:	Mdf Painted Gloss
Cabinet Thickness (mm):	16
Fascia Thickness (mm):	18
Drawer Included:	No
Drawer Type:	Not Applicable
No of Shelves:	0
Hinge Type:	Not Applicable
Hinge Included:	No
Adjustable Legs:	No
Fixings Included:	Yes
Handle Style:	Not Applicable
Waste Shroud:	No
Handle Included:	No
Handle Type:	Not Applicable





Product Dimensions		
Height (mm):	18	
Width (mm):	605	
Depth (mm):	260	
Nett Weight (kg):	2.5	
Packaging Dimensions		
Height (mm):	25	
Width (mm):	625	
Depth (mm):	280	
Gross Weight (kg):	2.5	
Packaging Data		
Box Colour:	Brown Cardboard Box	
Box Qty:	1	
Label Size:	50 x 100	
Label Colour:	White Label	
Label Qty:	2	
Outer Box Dimensions (If	Applicable)	
Height (mm):		
Width (mm):		
Depth (mm):		
Gross Weight (kg):		
Barcode:	5056462601144	
Product Details		
Country of Origin:	China	
Fitting Instruction:	No	
CE & UKCA:	N/A	
FSC Certified Materials:	Yes	
Colour:	Gloss White	
Construction Method:	Not Applicable	
Construction Type:	Flat-Pack	
Cabinet Finish:	Not Applicable	
Fascia Finish:	MFC Painted Gloss	
Cabinet Thickness (mm):		
Fascia Thickness (mm):	18	
Drawer Included:	Not Applicable	
Drawer Type:	Not Applicable	
No of Shelves:	Not Applicable	
Hinge Type:	Not Applicable	
Hinge Included:	Not Applicable	
Adjustable Legs:	Not Applicable	
Fixings Included:	Yes	
Handle Style:	Not Applicable	
Waste Shroud:	Not Applicable	
Handle Included:	Not Applicable	
Handle Type:	Not Applicable	