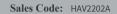
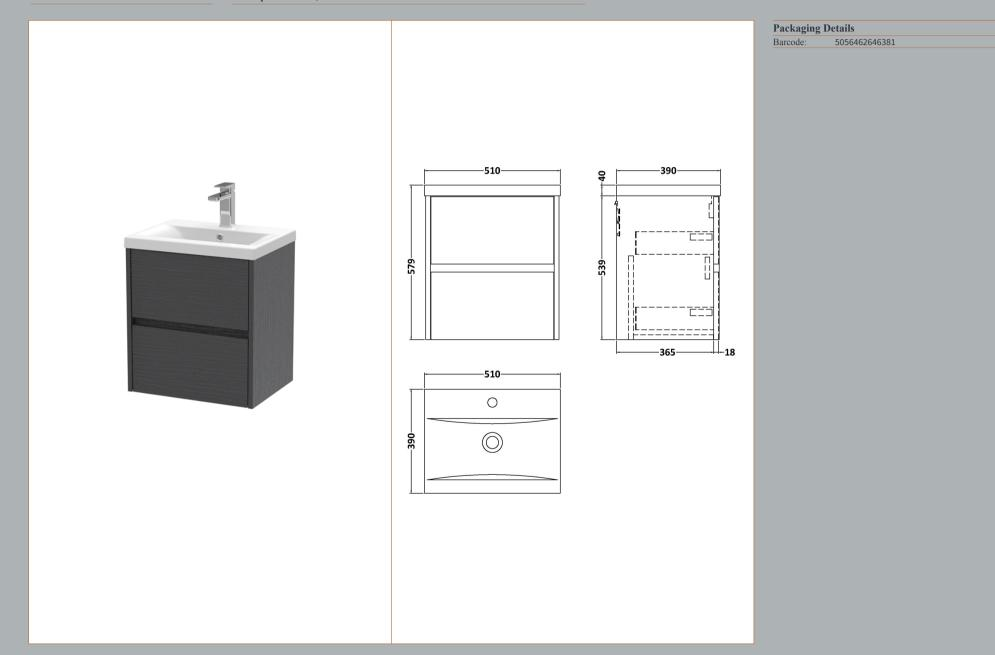
TECHNICAL DATA SHEET





Description: 500 W/H 2-Drawer Unit & Basin 1



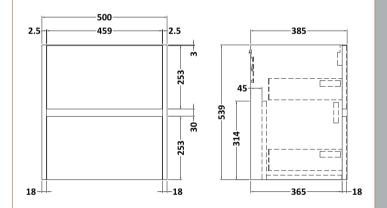
TECHNICAL DATA SHEET

ROXOR

Sales Code: NPH2222

Description: 500 W/H 2-Drawer Unit (385 Deep)





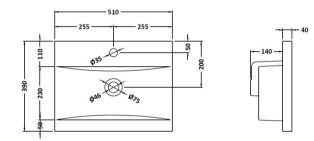
Product Dimensions		
Height (mm):	539	
Width (mm):	500	
Depth (mm):	385	
Nett Weight (kg):	18.5	
Packaging Dimensions		
Height (mm):	560	
Width (mm):	520	
Depth (mm):	405	
Gross Weight (kg):	19	
Packaging Data		
Box Colour:	Brown Cardboard Box	
Box Qty:	1	
Label Size:	100 x 50	
Label Colour:	White Label	
Label Oty:	2	
Outer Box Dimensions (If A	Applicable)	
Height (mm):		
Width (mm):		
Depth (mm):		
Gross Weight (kg):		
Barcode:	5056462696324	
Product Details		
Country of Origin:	United Kingdom	
Fitting Instruction:	No	
CE Certification:	N/A	
FSC Certified Materials:	Yes	
Colour:	Graphite Grey Woodgrain	
Construction Method:	Cam & Wood Dowel	
Construction Type:	Rigid	
Cabinet Finish:	MFC Textured Woodgrain	
Fascia Finish:	MFC Textured Woodgrain	
Cabinet Thickness (mm):	18	
Fascia Thickness (mm):	18	
Drawer Included:	Yes	
Drawer Type:	80mm High Metal S/C Inc Galler	
No of Shelves:	0	
Hinge Type:	Not Applicable	
Hinge Included:	No	
Adjustable Legs:	No	
Fixings Included:	Yes	
Handle Style:	Not Applicable	
Waste Shroud:	Yes	
Handle Included:	No, Not Required	

ROXOR

Sales Code: NVM012

Description: 500 Mid-Edged Basin 1 Th





Product Dime	isions		
Height (mm):		180	
Width (mm):		0	
Depth (mm):		390	
Nett Weight (kg):	10	1.54	
Packaging Din	nensions		
Height (mm):	21	0	
Width (mm):	41	.0	
Depth (mm):	53	0	
Gross Weight (kg): 10).54	
Packaging Dat	a		
Box Colour:	Bi	own Cardboard Box - Printed	
Box Qty:	1		
Label Size:	10)0 x 50	
Label Colour:	W	hite Label	
Label Qty:		2	
Outer Box Din	nensions (If Applica	ıble)	
Height (mm):			
Width (mm):			
Depth (mm):			
Gross Weight (kg):		
Barcode:	50	55369043446	
Product Detail	s		
Country of Origir	ı: Cł	iina	
Fitting Instruction	n: No		
Certification:	CE: No W	RAS: N/A WRAS No: N/A	
Product Material:	Vi	treous China	
Fixing Supplied:	N		
Pans/Bidets:	Trap Style: Not Appli	cable Includes Seat: Not Applicable	
Seats:	Seat Type: Not Applie	cable Material: Not Applicable	
	Function: Not Appli	cable Hinge Type: Not Applicable	
	Hinge Material: Not Applicable		
Cisterns:	Operating Type: Not Applicable Fittings: Not Applicable		
Cisterns.	Lever Type: Not Applicable		
	Level Type. Nothpp		
Basins:	Tap Hole: One Tapho	le Chain Stay Hole: No	
	Template: Not Requir		
	Overflow Inc: Yes	Overflow Cover: Yes	
	Inner Bowl Depth (mn		