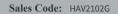
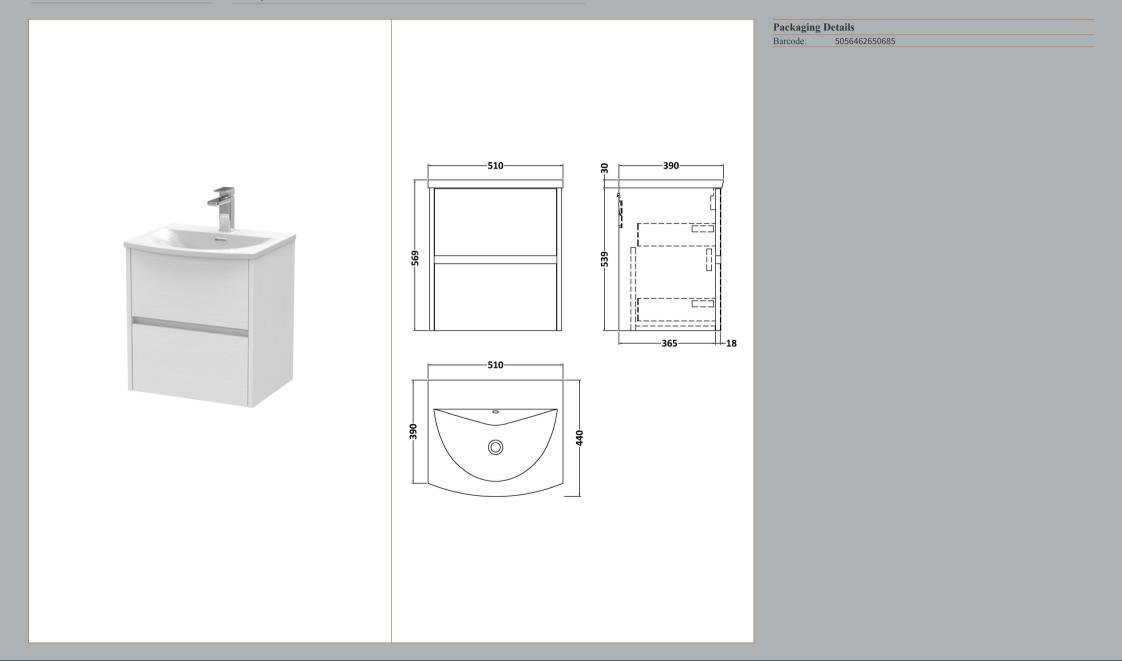
TECHNICAL DATA SHEET





Description: 500 W/H 2-Drawer Unit & Basin 4



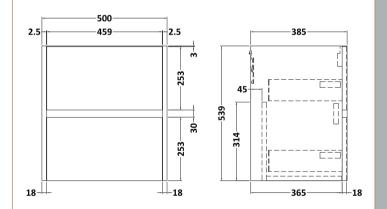
TECHNICAL DATA SHEET

ROXOR

Sales Code: NPH2122

Description: 500 W/H 2-Drawer Unit (385 Deep)





Product Dimensions	
Height (mm):	539
Width (mm):	500
Depth (mm):	385
Nett Weight (kg):	18.5
Packaging Dimensions	
Height (mm):	560
Width (mm):	520
Depth (mm):	405
Gross Weight (kg):	19
Packaging Data	
Box Colour:	Brown Cardboard Box
Box Qty:	1
Label Size:	100 x 50
Label Colour:	White Label
Label Qty:	2
Outer Box Dimensions (If A	Applicable)
Height (mm):	
Width (mm):	
Depth (mm):	
Gross Weight (kg):	
Barcode:	5056462696317
Product Details	
Country of Origin:	United Kingdom
Fitting Instruction:	No
CE Certification:	N/A
FSC Certified Materials:	Yes
Colour:	White Woodgrain
Construction Method:	Cam & Wood Dowel
Construction Type:	Rigid
Cabinet Finish:	MFC Textured Woodgrain
Fascia Finish:	MFC Textured Woodgrain
Cabinet Thickness (mm):	18
Fascia Thickness (mm):	18
Drawer Included:	Yes
Drawer Type:	80mm High Metal S/C Inc Galler
No of Shelves:	0
Hinge Type:	Not Applicable
Hinge Included:	No
Adjustable Legs:	No
Fixings Included:	Yes
Handle Style:	Not Applicable
Waste Shroud:	Yes
Handle Included:	No, Not Required
Handle Type:	Handless

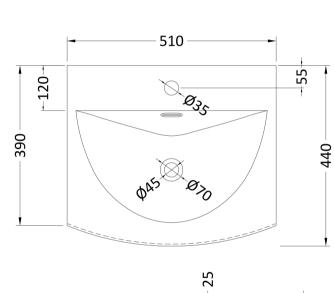
TECHNICAL DATA SHEET

ROXOR

Sales Code: NVM042

Description: 500 Curved Basin 1Th







Product Dime	nsions
Height (mm):	160
Width (mm):	510
Depth (mm):	440
Nett Weight (kg):	. 9
Packaging Din	
Height (mm):	190
Width (mm):	530
Depth (mm):	415
Gross Weight (kg	s): 9.5
Packaging Dat	ta
Box Colour:	Brown Cardboard Box - Printed
Box Qty:	1
Label Size:	100 x 50
Label Colour:	White Label
Label Qty:	2
Outer Box Din	nensions (If Applicable)
Height (mm):	
Width (mm):	
Depth (mm):	
Gross Weight (kg):
Barcode:	5056462620985
Product Detail	ls
Country of Origir	n: China
Fitting Instruction	
Certification:	CE: No WRAS: N/A WRAS No: N/A
Product Material:	Vitreous China
Fixing Supplied:	No
Pans/Bidets:	Trap Style: Not Applicable Includes Seat: Not Applicable
Seats:	Seat Type: Not Applicable Material: Not Applicable
Scats.	Function: Not Applicable Hinge Type: Not Applicable
	Hinge Material: Not Applicable
Cisterns:	Operating Type: Not Applicable Fittings: Not Applicable
	Lever Type: Not Applicable
Basins:	Tap Hole: One Taphole Chain Stay Hole: No
	Template: Not Required Waste Type Req: Slotted
	Overflow Inc: Yes Overflow Cover: Yes
	Inner Bowl Depth (mm): 125mm