
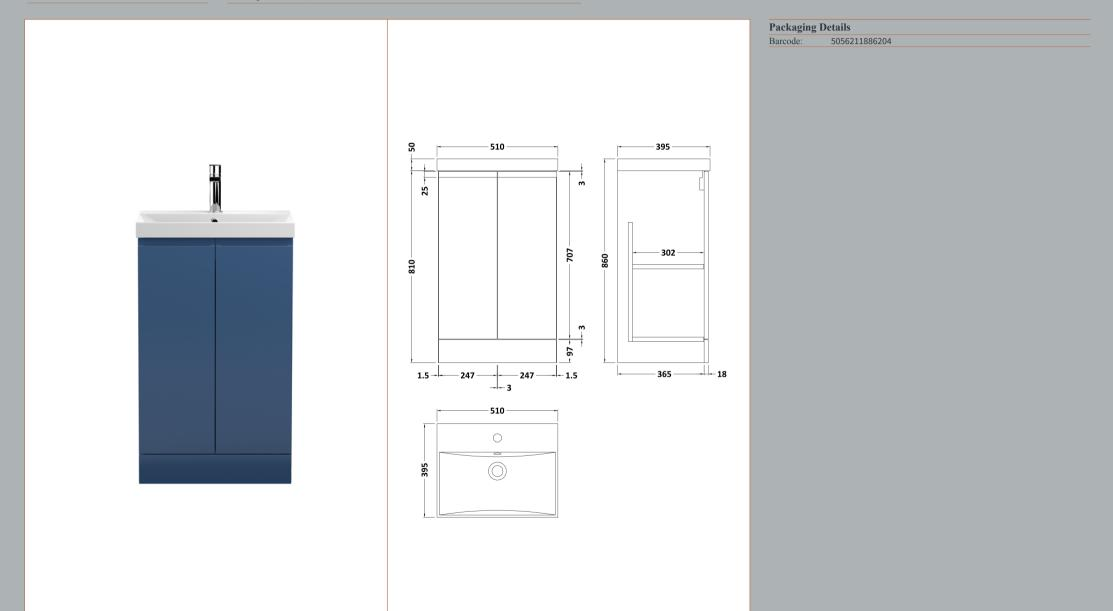
## TECHNICAL DATA SHEET





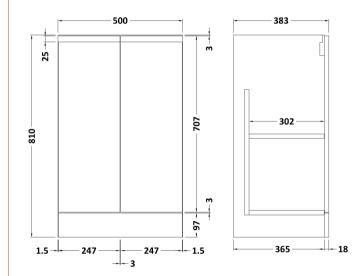
Description: 500 F/S 2-Door Unit & Basin 3



ROXOR

Sales Code: URB323

**Description:** 500 F/S 2-Door Unit



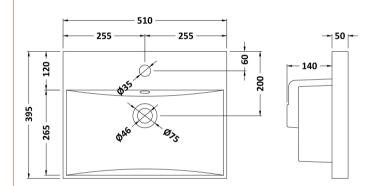
Product Dimensions			
Height (mm):	810		
Width (mm):	510		
Depth (mm):	383		
Nett Weight (kg):	21.5		
Packaging Dimensions			
Height (mm):	780		
Width (mm):	495		
Depth (mm):	383		
Gross Weight (kg):	22		
Packaging Data			
Box Colour:	Brown Cardboard Box		
Box Oty:	1		
Label Size:	100 x 50		
Label Colour:	White Label		
Label Oty:	2		
Outer Box Dimensions (If	Annlicable)		
Height (mm):			
Width (mm):			
Depth (mm):			
Gross Weight (kg):			
Barcode:	5056211899198		
Product Details			
Country of Origin:	China		
Fitting Instruction:	No		
CE & UKCA:	N/A		
FSC Certified Materials:	Yes		
Colour:	Satin Blue		
Construction Method:	Cam & Wood Dowel		
Construction Type:	Rigid		
Cabinet Finish:	MFC Painted Matt		
Fascia Finish:	Mdf Painted Matt		
Cabinet Thickness (mm):	18		
Fascia Thickness (mm):	18		
Drawer Included:	No		
Drawer Type:	Not Applicable		
No of Shelves:	1		
Hinge Type:	95 Degree Clip-On Soft Close		
Hinge Included:	Yes		
Adjustable Legs:	No		
Fixings Included:	Yes		
Handle Style:	Not Applicable		
Waste Shroud:	No		
Handle Included:	No, Not Required		
Handle Type:	Handless		

ROXOR

Sales Code: NVM032

**Description:** 500 Thin Edged Basin 1Th





Product Dime	isions			
Height (mm):	170			
Width (mm):	510			
Depth (mm):	395			
Nett Weight (kg):				
Packaging Din	nensions			
Height (mm):	190			
Width (mm):	530			
Depth (mm):	415			
Gross Weight (kg				
Packaging Dat				
Box Colour:	Brown Cardboard Box - Printed			
Box Qty:	1			
Label Size:	100 x 50			
Label Colour:	White Label			
Label Qty:	2			
	nensions (If Applicable)			
Height (mm):				
Width (mm):				
Depth (mm):				
Gross Weight (kg				
Barcode:	5056211853411			
Product Detail				
Country of Origin				
Fitting Instruction				
Certification: CE Product Material:				
Fixing Supplied:	No			
Pans/Bidets:	Trap Style: Not Applicable Includes Seat: Not Applicable			
Seats:	Seat Type: Not Applicable Material: Not Applicable			
	Function: Not Applicable Hinge Type: Not Applicable			
	Hinge Material: Not Applicable			
Cistoma	Operating Type: Not Applicable Fittings: Not Applicable			
Cisterns:	Operating Type: Not Applicable Fittings: Not Applicable Lever Type: Not Applicable			
	сечентуре: постаррисарте			
Basins:	Tap Hole: One Taphole Chain Stay Hole: No			
	Template: Not Required Waste Type Reg: Slotted			
	Overflow Inc: Yes Overflow Cover: Yes			
	Inner Bowl Depth (mm): 125mm			