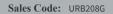
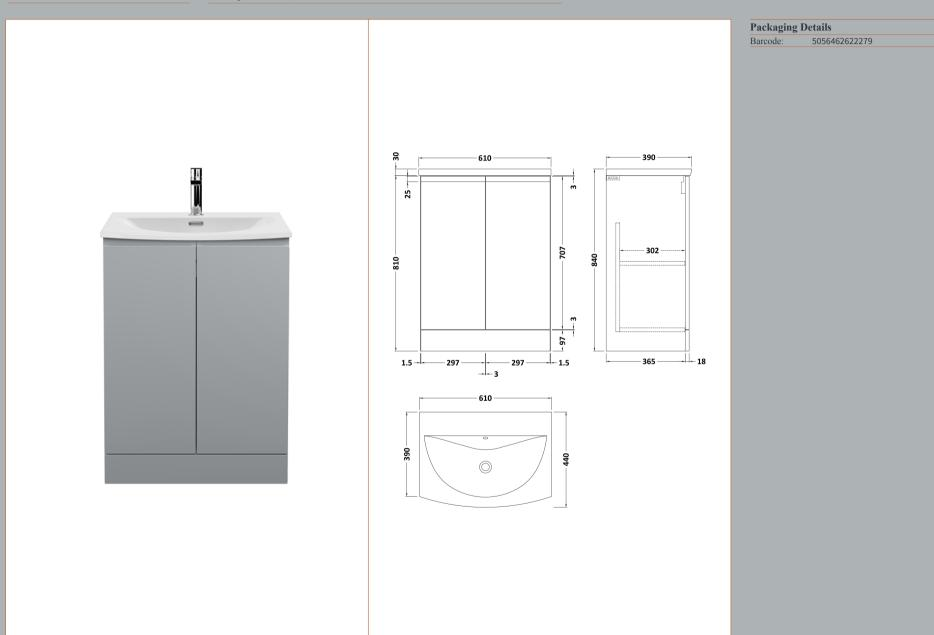
## TECHNICAL DATA SHEET





Description: 600 F/S 2-Door Unit & Basin 4



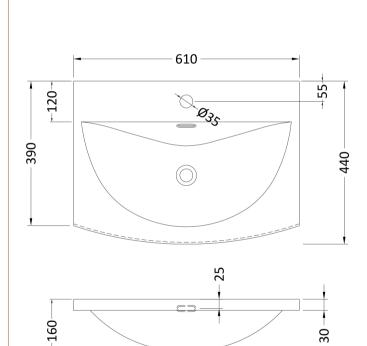
## TECHNICAL DATA SHEET

ROXOR

Sales Code: NVM043

**Description:** 600 Curved Basin 1Th





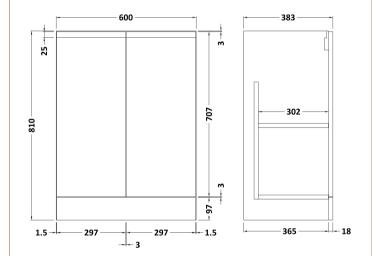
<b>Product Dime</b>	ensions		
Height (mm):		160	
Width (mm):		610	
Depth (mm):	440		
Nett Weight (kg)	: 11		
Packaging Di	mensions		
Height (mm): 190			
Width (mm): 630			
Depth (mm): 41			
Gross Weight (k	g): 11.	;	
Packaging Da	ta		
Box Colour:	Bro	wn Cardboard Box - Printed	
Box Qty: 1		1	
Label Size: 1		100 x 50	
Label Colour:		White Label	
Label Qty:		2	
Outer Box Di	mensions (If Applical	le)	
Height (mm):			
Width (mm):			
Depth (mm):			
Gross Weight (k	g):		
Barcode:	505	6462620961	
Product Detai	ils		
Country of Origi	n: Chi	าล	
Fitting Instructio	n: No		
Certification: Cl	E & UKCA: No WR.	AS: N/A WRAS No: N/A	
Product Material:		eous China	
Fixing Supplied:	No		
Pans/Bidets:	Trap Style: Not Applica	ble Includes Seat: Not Applicable	
Seats:	Seat Type: Not Applica	ble Material: Not Applicable	
Seats.	Function: Not Applica		
	Hinge Material: Not Applicable		
	Thigo material. NOU Ap		
Cisterns:	Operating Type: Not Applicable Fittings: Not Applicable		
	Lever Type: Not Applicable		
Basins:	Tap Hole: One Taphole	Chain Stay Hole: No	
	Template: Not Require		
	Overflow Inc: Yes	Overflow Cover: Yes	
	Inner Bowl Depth (mm)		

ROXOR

Sales Code: URB225

**Description:** 600 F/S 2-Door Unit





Product Dimensions	
Height (mm):	810
Width (mm):	610
Depth (mm):	383
Nett Weight (kg):	26.5
Packaging Dimensions	
Height (mm):	780
Width (mm):	595
Depth (mm):	383
Gross Weight (kg):	27
Packaging Data	
Box Colour:	Brown Cardboard Box
Box Qty:	1
Label Size:	100 x 50
Label Colour:	White Label
Label Qty:	2
Outer Box Dimensions (If A	applicable)
Height (mm):	<b>FF</b>
Width (mm):	
Depth (mm):	
Gross Weight (kg):	
Barcode:	5056211899211
Product Details	
Country of Origin:	China
Fitting Instruction:	No
CE & UKCA:	N/A
FSC Certified Materials:	Yes
Colour:	Satin Grey
Construction Method:	Cam & Wood Dowel
Construction Type:	Rigid
Cabinet Finish:	MFC Painted Matt
Fascia Finish:	Mdf Painted Matt
Cabinet Thickness (mm):	18
Fascia Thickness (mm):	18
Drawer Included:	No
Drawer Type:	Not Applicable
No of Shelves:	1
Hinge Type:	95 Degree Clip-On Soft Close
Hinge Included:	Yes
Adjustable Legs:	No
Fixings Included:	Yes
Handle Style:	Not Applicable
Waste Shroud:	No
Handle Included:	No, Not Required
Handle Type:	Handless