
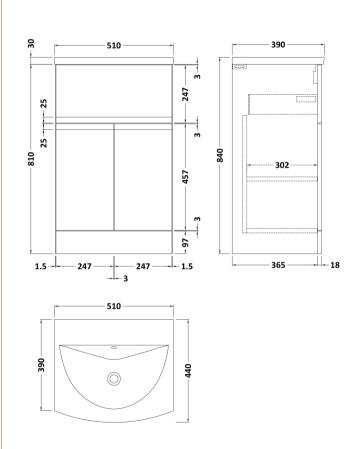
TECHNICAL DATA SHEET





Description: 500 F/S 2-Door/Drawer Unit & Basin 4





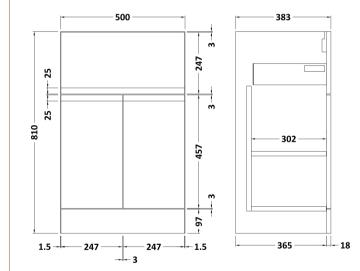
Packaging Details

Barcode: 5056462674360

ROXOR

Sales Code: URB824





Product Dimensions	
Height (mm):	810
Width (mm):	510
Depth (mm):	383
Nett Weight (kg):	21.5
Packaging Dimensions	
Height (mm):	780
Width (mm):	495
Depth (mm):	383
Gross Weight (kg):	22
Packaging Data	
Box Colour:	Brown Cardboard Box
Box Qty:	1
Label Size:	100 x 50
Label Colour:	White Label
Label Qty:	2
Outer Box Dimensions (If A	Annlicable)
Height (mm):	-FF
Width (mm):	
Depth (mm):	
Gross Weight (kg):	
Barcode:	5056462659695
Product Details	
Country of Origin:	China
Fitting Instruction:	No
CE & UKCA:	N/A
FSC Certified Materials:	Yes
Colour:	Satin Green
Construction Method	Cam & Wood Dowel
Construction Type:	Rigid
Cabinet Finish:	MFC Painted Matt
Fascia Finish:	Mdf Painted Matt
Cabinet Thickness (mm):	18
Fascia Thickness (mm):	18
Drawer Included:	Yes
Drawer Type:	80mm High Metal Softclose
No of Shelves:	1
Hinge Type:	95 Degree Clip-On Soft Close
Hinge Included:	Yes
Adjustable Legs:	No
Fixings Included:	Yes
Handle Style:	Not Applicable
Waste Shroud:	Yes
Handle Included:	No, Not Required
Handle Type:	Handless

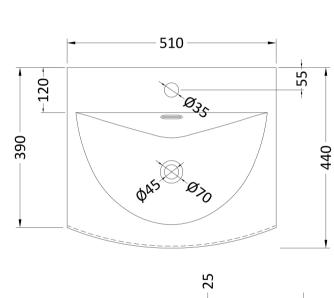
TECHNICAL DATA SHEET

ROXOR

Sales Code: NVM042

Description: 500 Curved Basin 1Th







Product Dime	isions	
Height (mm):	160	
Width (mm):	510	
Depth (mm):	440	
Nett Weight (kg):	9	
Packaging Din	nensions	
Height (mm):	190	
Width (mm):	530	
Depth (mm):	415	
Gross Weight (kg): 9.5	
Packaging Dat	a	
Box Colour:	Brown Cardboard Box - Printed	
Box Qty:	1	
Label Size:	100 x 50	
Label Colour:	White Label	
Label Qty:	2	
Outer Box Din	nensions (If Applicable)	
Height (mm):		
Width (mm):		
Depth (mm):		
Gross Weight (kg):	
Barcode:	5056462620985	
Product Detail	S	
Country of Origin	n: China	
Fitting Instruction		
Certification: CE	& UKCA: No WRAS: N/A WRAS No: N/A	
Product Material:	Vitreous China	
Fixing Supplied:	No	
r ning supplied.		
Pans/Bidets:	Trap Style: Not Applicable Includes Seat: Not Applicable	
Seats:	Seat Type: Not Applicable Material: Not Applicable	
	Function: Not Applicable Hinge Type: Not Applicable	
	Hinge Material: Not Applicable	
Cisterns:	Operating Type: Not Applicable Fittings: Not Applicable	
	Lever Type: Not Applicable	
Basins:	Tap Hole: One Taphole Chain Stay Hole: No	
	Template: Not Required Waste Type Req: Slotted	
	Overflow Inc: Yes Overflow Cover: Yes	
	Inner Bowl Depth (mm): 125mm	