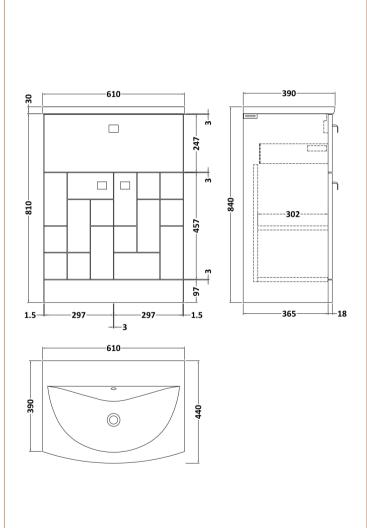
TECHNICAL DATA SHEET

ROXOR

Sales Code: BLO301G Description: 600 F/S 2-Door/Drawer Unit & Basin 4



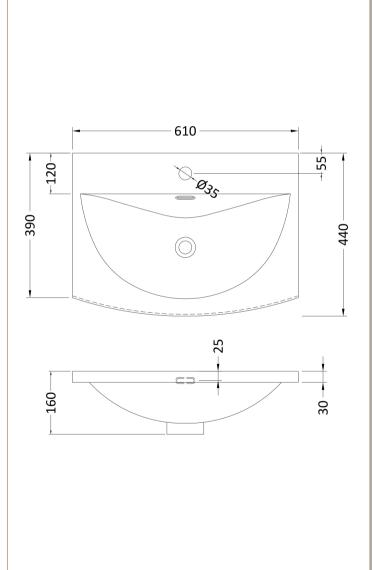


Packaging Details

Barcode: 5056462622194

Sales Code: NVM043 Description: 600 Curved Basin 1Th

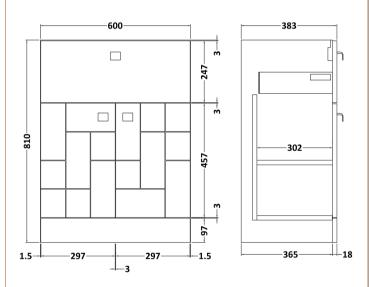




Product Dimen	sions
Height (mm):	160
Width (mm):	610
Depth (mm):	440
Nett Weight (kg):	11
Packaging Dim	ensions
Height (mm):	190
Width (mm):	630
Depth (mm):	415
Gross Weight (kg):	: 11.5
Packaging Data	
Box Colour:	Brown Cardboard Box - Printed
Box Qty:	1
Label Size:	100 x 50
Label Colour:	White Label
Label Qty:	2
Outer Box Dim	ensions (If Applicable)
Height (mm):	
Width (mm):	
Depth (mm):	
Gross Weight (kg):	
Barcode:	5056462620961
Product Details	
Country of Origin:	China
Fitting Instruction:	
Certification:	CE: No WRAS: N/A WRAS No: N/A
Product Material:	Vitreous China
Fixing Supplied:	No
1 IXIII Supplied.	
D/D:-1-4	Torus Chalan Mat Applicable T. 1. 1. C. (Mat Analisable)
Pans/Bidets:	Trap Style: Not Applicable Includes Seat: Not Applicable
	Seat Type: Not Applicable Material: Not Applicable
	Function: Not Applicable Hinge Type: Not Applicable
I	Hinge Material: Not Applicable
	Operating Type: Not Applicable Fittings: Not Applicable
]	Lever Type: Not Applicable
Basins:	Tap Hole: One Taphole Chain Stay Hole: No
1	Template: Not Required Waste Type Req: Slotted
(Overflow Inc: Yes Overflow Cover: Yes
I	Inner Bowl Depth (mm): 125mm

Sales Code: MOF303A Description: 600 F/S 2-Door/Drawer Unit





Product Dimensions	
Height (mm):	810
Width (mm):	600
Depth (mm):	383
Nett Weight (kg):	23
Packaging Dimensions	
	005
Height (mm):	885
Width (mm):	405 620
Depth (mm): Gross Weight (kg):	23.5
	23.3
Packaging Data	
Box Colour:	Brown Cardboard Box
Box Qty:	1
Label Size:	100 x 50
Label Colour:	White Label
Label Qty:	2
Outer Box Dimensions (If A	Applicable)
Height (mm):	
Width (mm):	
Depth (mm):	
Gross Weight (kg):	
Barcode:	5056211884224
Product Details	
Country of Origin:	China
Fitting Instruction:	No
CE Certification:	N/A
FSC Certified Materials:	Yes
Colour:	Satin Blue
Construction Method:	Cam & Wood Dowel
Construction Type:	Rigid
Cabinet Finish:	MFC Painted Matt
Fascia Finish:	Mdf Painted Matt
Cabinet Thickness (mm):	18
Fascia Thickness (mm):	18
Drawer Included:	Yes
Drawer Type:	80mm High Metal S/C Inc Galler
No of Shelves:	1
Hinge Type:	95 Degree Clip-On Soft Close
Hinge Included:	Yes, Supplied
Adjustable Legs:	No, Not Required
Fixings Included:	Yes
Handle Style:	Modern
Waste Shroud:	No
Handle Included:	Yes, Supplied
Handle Type:	Drop