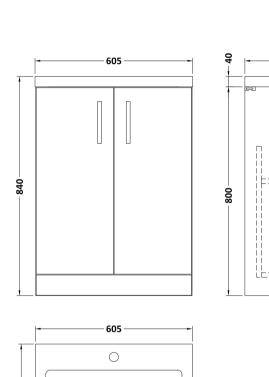
## ROXOR

Sales Code: PAL025 Description: 600 Fs 2-Door Vanity & Polymarble Basin





360

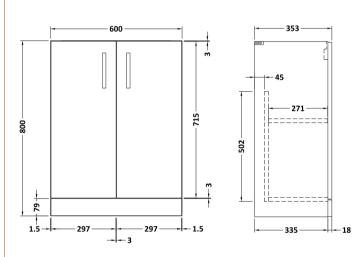
## **Packaging Details**

**- 360 -**

Barcode: 5056211815846

Sales Code: NVF503C Description: 600 Fs 2-Door Unit (335 Deep)

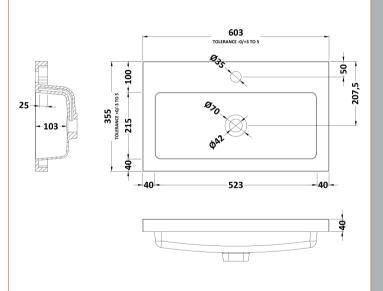




Product Dimensions	
Height (mm):	800
Width (mm):	600
Depth (mm):	353
Nett Weight (kg):	19
Packaging Dimensions	
Height (mm):	835
Width (mm):	620
Depth (mm):	355
Gross Weight (kg):	19.5
Packaging Data	
Box Colour:	Brown Cardboard Box
Box Qty:	1
Label Size:	100 x 50
Label Colour:	White Label
Label Qty:	2
Outer Box Dimensions (If A	applicable)
Height (mm):	
Width (mm):	
Depth (mm):	
Gross Weight (kg):	
Barcode:	5056462611693
Product Details	
Country of Origin:	United Kingdom
Fitting Instruction:	No
CE Certification:	N/A
FSC Certified Materials:	Yes
Colour:	Brown Grey Avola
Construction Method:	Cam & Wood Dowel
Construction Type:	Rigid
Cabinet Finish:	MFC Textured Woodgrain
Fascia Finish:	MFC Textured Woodgrain
Cabinet Thickness (mm):	18
Fascia Thickness (mm):	18
Drawer Included:	No
Drawer Type:	Not Applicable
No of Shelves:	1
Hinge Type:	95 Degree Clip-On Soft Close
Hinge Included:	Yes
Adjustable Legs:	No
Fixings Included:	Yes
Handle Style:	Contemporary
Waste Shroud:	No
Handle Included:	Yes

Sales Code: PMB313 Description: 600 Rear Tap Basin 1Th





D 1 (D)	•
<b>Product Dime</b>	
Height (mm):	355
Width (mm):	603
Depth (mm):	135
Nett Weight (kg)	
Packaging Dir	
Height (mm):	410
Width (mm):	200
Depth (mm):	650
Gross Weight (kg	
Packaging Da	
Box Colour:	Brown Cardboard Box - Printed
Box Qty:	11
Label Size:	100 x 50
Label Colour:	White Label
Label Qty:	2
	nensions (If Applicable)
Height (mm):	
Width (mm):	
Depth (mm):	
Gross Weight (kg	
Barcode:	5055369071982
<b>Product Detai</b>	
Country of Origin	
Fitting Instruction	
Certification:	CE: Yes WRAS: N/A WRAS No: N/A
Product Material	: Polymarble
Fixing Supplied:	No
Pans/Bidets:	Trap Style: Not Applicable Includes Seat: Not Applicable
Seats:	Seat Type: Not Applicable Material: Not Applicable
Scats.	Function: Not Applicable Hinge Type: Not Applicable
	Hinge Material: Not Applicable
	Timge Material. Not Applicable
Cisterns:	Operating Type: Not Applicable Fittings: Not Applicable
	Lever Type: Not Applicable
Basins:	Tap Hole: One Taphole Chain Stay Hole: No
	Template: Not Required Waste Type Req: Slotted
	Overflow Inc: Yes Overflow Cover: Yes
	Inner Bowl Depth (mm): 103mm
	. , ,