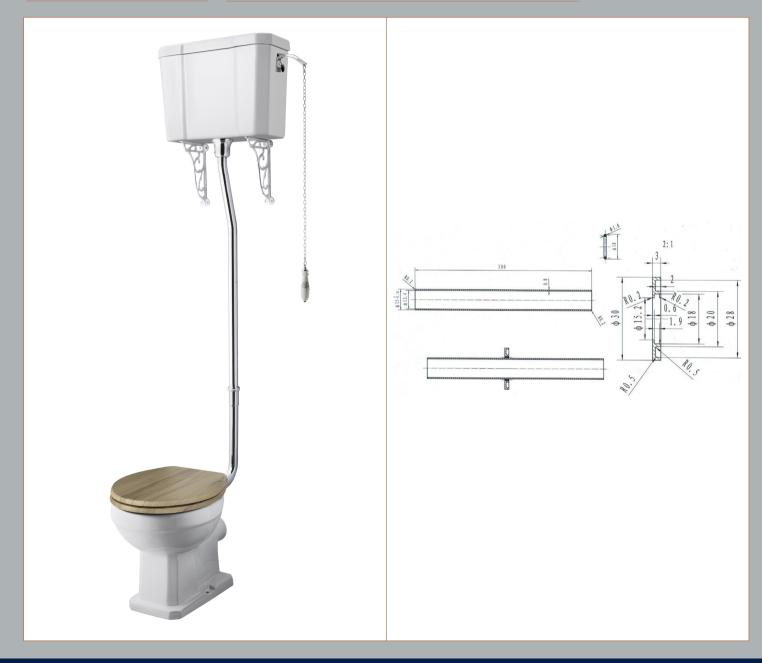
TECHNICAL DATA SHEET

ROXOR

Sales Code: Ccr013 Description: Richmond High Level Wc



Packaging Details

Barcode: 5055275866856

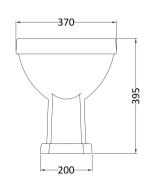
Chain Stay Hole: Not Applicable

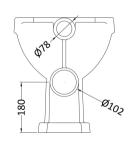
Waste Type Req: Not Applicable

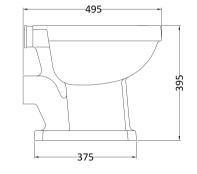
Overflow Inc: Not Applicable Overflow Cover: Not Applicable

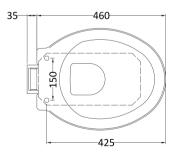
Sales Code: NCS870 Description: High/Low Level Pan (Excluding Seat)











	395 370 495 15.61	
	495	
	15 61	
	10.01	
ensions		
	425	
	525	
	430	
	16.5	
1		
	Brown Cardb	ooard Box - Printed
	1	
	100 x 50	
	Not Applicab	le
	0	
ensions (If Appl	licable)	
	50553690401	31
	China	
	No	
CE: N/A	WRAS: N/A	WRAS No: N/A
	Vitreous Chin	ia
	No	
Trap Style: P Trap		Includes Seat: No
Seat Type: Round		Material: Not Applicable
Function: Not Applicable		Hinge Type: Top & Bottom Fix
Hinge Material: No	ot Applicable	
Operating Type: N	ot Applicable	Fittings: Not Applicable
	CE: N/A Trap Style: P Trap Seat Type: Round Function: Not Ap Hinge Material: Not Operating Type: N	China No CE: N/A WRAS: N/A Vitreous Chin No Trap Style: P Trap Seat Type: Round

Tap Hole: Not Applicable

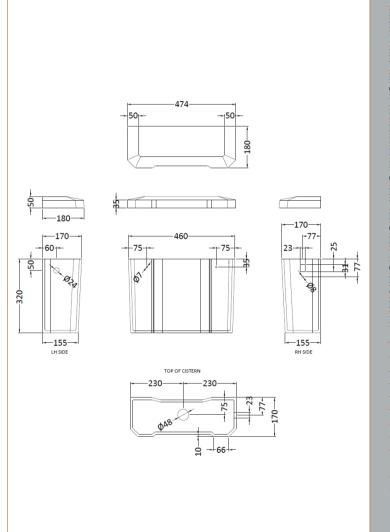
Template: Not Applicable

Inner Bowl Depth (mm): N/A

Basins:

Sales Code: NCS872B Description: High Level Cistern B (Inc' Fittings)





Product Dimer	nsions
Height (mm):	370
Width (mm):	474
Depth (mm):	180
Nett Weight (kg):	14.5
Packaging Din	nensions
Height (mm):	316
Width (mm):	168
Depth (mm):	455
Gross Weight (kg	15.9
Packaging Dat	a
Box Colour:	Brown Cardboard Box - Printed
Box Qty:	1
Label Size:	X
Label Colour:	Not Applicable
Label Qty:	0
Outer Box Din	nensions (If Applicable)
Height (mm):	
Width (mm):	
Depth (mm):	
Gross Weight (kg):
Barcode:	5055369040179
Product Detail	s
Country of Origin	n: China
Fitting Instruction	n: No
Certification:	CE: Yes WRAS: Yes WRAS No: N/A
Product Material:	Vitreous China
Fixing Supplied:	No
Pans/Bidets:	Trap Style: Not Applicable Includes Seat: Not Applicable
Seats:	Seat Type: Not Applicable Material: Not Applicable
	Function: Not Applicable Hinge Type: Not Applicable
	Hinge Material: Not Applicable
Cisterns:	Operating Type: Lever Fittings: Loose Single 6L
	Lever Type: Ceramic / Pull Chain
Basins:	Tap Hole: Not Applicable Chain Stay Hole: Not Applicable
	Template: Not Applicable Waste Type Req: Not Applicable
	Overflow Inc: Not Applicable Overflow Cover: Not Applicable

Inner Bowl Depth (mm): N/A