TECHNICAL DATA SHEET

ROXOR

Sales Code: Clw002 Description: Lawton Close Coupled Wc

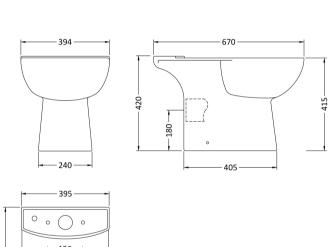


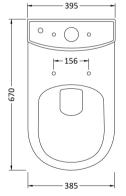
Packaging Details

Barcode: 5055275867433

Sales Code: NCA620 Description: Lawton New Pan



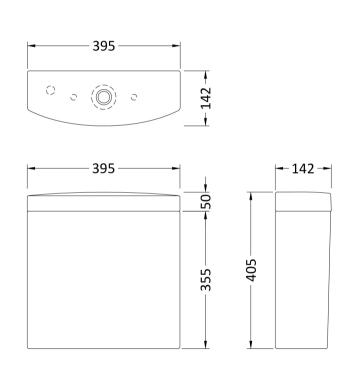




Product Dimer	nsions
Height (mm):	420
Width (mm):	395
Depth (mm):	670
Nett Weight (kg):	26.5
Packaging Din	nensions
Height (mm):	450
Width (mm):	405
Depth (mm):	680
Gross Weight (kg): 27
Packaging Dat	a
Box Colour:	Brown Cardboard Box - Printed
Box Qty:	1
Label Size:	100 x 50
Label Colour:	Not Applicable
Label Qty:	0
Outer Box Din	nensions (If Applicable)
Height (mm):	
Width (mm):	
Depth (mm):	
Gross Weight (kg):
Barcode:	5055369069279
Product Detail	s
Country of Origin	: China
Fitting Instruction	
Certification: CE	
Product Material:	Vitreous China
Fixing Supplied:	No
Pans/Bidets:	Trap Style: P Trap Includes Seat: No
Seats:	Seat Type: D-Shape Material: Not Applicable
Scats.	Function: Not Applicable Hinge Type: Top Fix
	Hinge Material: Not Applicable
	ттыде масстат. Постирительне
Cisterns:	Operating Type: Not Applicable Fittings: Not Applicable
	Lever Type: Not Applicable
Basins:	Tap Hole: Not Applicable Chain Stay Hole: Not Applicable
	Template: Not Applicable Waste Type Req: Not Applicable
	Overflow Inc: Not Applicable Overflow Cover: Not Applicable
	Inner Bowl Depth (mm): N/A

Sales Code: NCA621 Description: Lawton New Cistern





Product Dimen	sions
Height (mm):	405
Width (mm):	395
Depth (mm):	142
Nett Weight (kg):	13.8
Packaging Dim	ensions
Height (mm):	420
Width (mm):	160
Depth (mm):	450
Gross Weight (kg)	: 14
Packaging Data	1
Box Colour:	Brown Cardboard Box - Printed
Box Qty:	1
Label Size:	100 x 50
Label Colour:	Not Applicable
Label Qty:	0
Outer Box Dim	ensions (If Applicable)
Height (mm):	
Width (mm):	
Depth (mm):	
Gross Weight (kg)	
Barcode:	5055369069286
Product Details	3
Country of Origin:	China
Fitting Instruction:	: No
Certification: CE	& UKCA: Yes WRAS: N/A WRAS No: N/A
Product Material:	Vitreous China
Fixing Supplied:	No
Pans/Bidets:	Trap Style: Not Applicable Includes Seat: Not Applicable
Seats:	Seat Type: Not Applicable Material: Not Applicable
	Function: Not Applicable Hinge Type: Not Applicable
	Hinge Material: Not Applicable
	Tinge Material. Not Applicable
Cisterns:	Operating Type: Push Button Fittings: Loose 6/3L
	Lever Type: Plastic Chrome Platec
Basins:	Tap Hole: Not Applicable Chain Stay Hole: Not Applicable
	Template: Not Applicable Waste Type Req: Not Applicable
	Overflow Inc: Not Applicable Overflow Cover: Not Applicable
	Inner Bowl Depth (mm): N/A