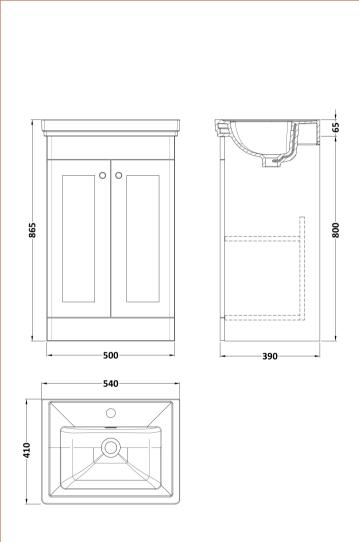
Sales Code: CLC223A Description: 500 F/S 2-Door Unit & Basin 1Th



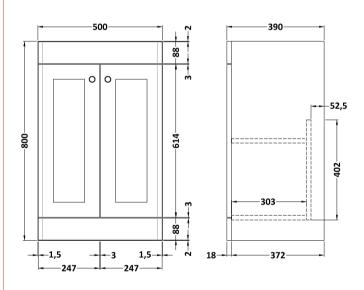


## **Packaging Details**

Barcode: 5056462685564

Sales Code: CLA223 Description: 500 F/S 2-Door Unit (800X500x390)

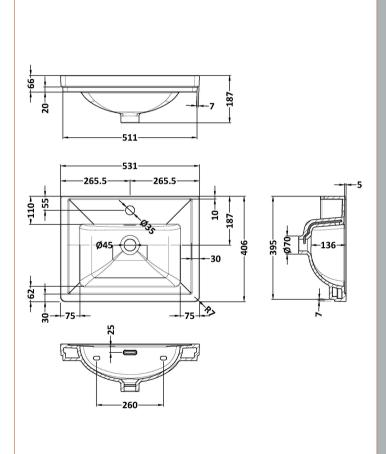




Product Dimensions			
Height (mm):	800		
Width (mm):	500		
Depth (mm):	390		
Nett Weight (kg):	21		
Packaging Dimensions			
Height (mm):	835		
Width (mm):	525		
Depth (mm):	415		
Gross Weight (kg):	21.5		
Packaging Data			
Box Colour:	Brown Cardboard Box		
Box Qty:	1		
Label Size:	100 x 50		
Label Colour:	White Label		
Label Qty:	2		
Outer Box Dimensions (If A	Applicable)		
Height (mm):	,		
Width (mm):			
Depth (mm):			
Gross Weight (kg):			
Barcode:	5056462643113		
Product Details			
Country of Origin:	China		
Fitting Instruction:	No		
CE & UKCA:	N/A		
FSC Certified Materials:	Yes		
Colour:	Satin Grey		
Construction Method:	Cam & Wood Dowel		
Construction Type:	Rigid		
Cabinet Finish:	MFC Painted Matt		
Fascia Finish:	Mdf Painted Matt		
Cabinet Thickness (mm):	18		
Fascia Thickness (mm):	18		
Drawer Included:	No		
Drawer Type:	Not Applicable		
No of Shelves:	1		
Hinge Type:	95 Degree Clip-On Soft Close		
Hinge Included:	Yes, Supplied		
Adjustable Legs:	No, Not Required		
Fixings Included:	Yes		
Handle Style:	Traditional		
Waste Shroud:	Not Applicable		
Handle Included:	Yes, Supplied		

Sales Code: CBM502 Description: 500 Classic Basin (540X410x185) 1Th





Product Dime	nsions			
Height (mm):		187		
Width (mm):		531		
Depth (mm):		406		
Nett Weight (kg)	:	12.7		
Packaging Dir	nensions			
Height (mm):		430		
Width (mm):		550		
Depth (mm):		220		
Gross Weight (kg	g):	13		
Packaging Da	ta			
Box Colour:		Brown Card	lboard Box - Printed	
Box Qty:		1		
Label Size:		100 x 50		
Label Colour:		White Labe	l	
Label Qty:		2		
<b>Duter Box Dir</b>	nensions (If App	licable)		
Height (mm):				
Width (mm):				
Depth (mm):				
Gross Weight (kg	g):			
Barcode:		5056462643	3632	
Product Detai	ls			
Country of Origin	n:	Utd.Arab.Er	nir.	
Fitting Instruction	n:	No		
Certification: CE	E & UKCA: No	WRAS: N/A	WRAS No: N/A	
Product Material	:	Fireclay		
Fixing Supplied:		No		
Pans/Bidets:	Trap Style: N/A		Includes Seat: Not Applicable	
Seats:	Seat Type: N/A		Material: Not Applicable	
Function: Not Ap		plicable	Hinge Type: Not Applicable	
	Hinge Material: No			
Cisterns:	Operating Type: Not Applicable Fittings: Not Applicable			
C15tC1 115.	Lever Type: Not Applicable  Lever Type: Not Applicable			
	Level Type. NOTA	ppacable		
Basins:	Tap Hole: One Taphole Template: Not Required Overflow Inc: Yes Inner Bowl Depth (mm): 136 m		Chain Stay Hole: No	
			Waste Type Req: Slotted	
			Overflow Cover: Yes	
	Liner De Wi Depui (			