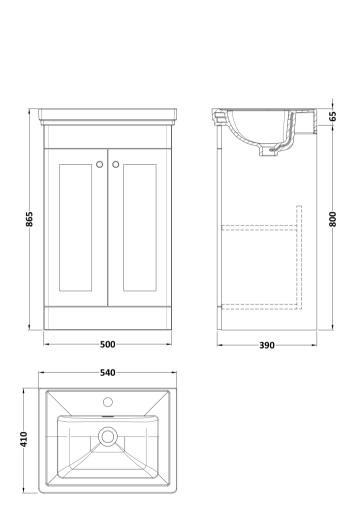
Sales Code: CLC1423A Description: 500 F/S 2-Door Unit & Basin 1Th



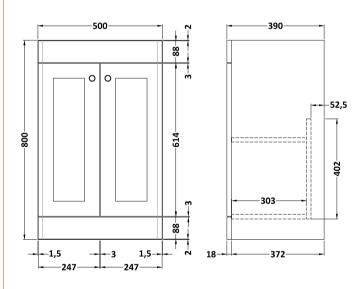


## **Packaging Details**

Barcode: 5056462685625

Sales Code: CLA1423 Description: 500 F/S 2-Door Unit (800X500x390)





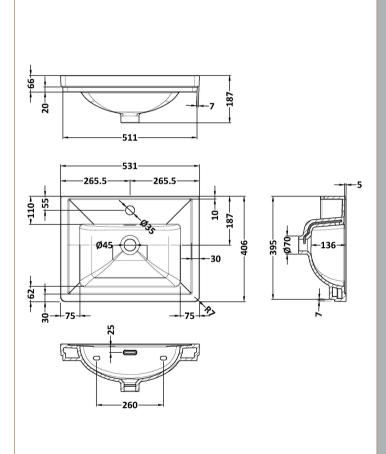
<b>Product Dimensions</b>			
Height (mm):	800		
Width (mm):	500		
Depth (mm):	390		
Nett Weight (kg):	21		
Packaging Dimensions			
Height (mm):	835		
Width (mm):	525		
Depth (mm):	415		
Gross Weight (kg):	21.5		
Packaging Data			
Box Colour:	Brown Cardboard Box		
Box Qty:	1		
Label Size:	100 x 50		
Label Colour:	White Label		
Label Qty:	2		
<b>Outer Box Dimensions (If A</b>	pplicable)		
Height (mm):			
Width (mm):			
Depth (mm):			
Gross Weight (kg):			
Barcode:	5056462643137		
<b>Product Details</b>			
Country of Origin:	China		
Fitting Instruction:	No		
CE & UKCA:	N/A		
FSC Certified Materials:	Yes		
Colour:	Satin Anthracite		
Construction Method:	Cam & Wood Dowel		
Construction Type:	Rigid		
Cabinet Finish:	MFC Painted Matt		
Fascia Finish:	Mdf Painted Matt		
Cabinet Thickness (mm):	18		
Fascia Thickness (mm):	18		
Drawer Included:	No		
Drawer Type:	Not Applicable		
No of Shelves:	1		
Hinge Type:	95 Degree Clip-On Soft Close		
Hinge Included:	Yes, Supplied		
Adjustable Legs:	No, Not Required		
Fixings Included:	Yes		
Handle Style:	Traditional		
Waste Shroud:	Not Applicable		
Handle Included:	Yes, Supplied		

Knob

Handle Type:

Sales Code: CBM502 Description: 500 Classic Basin (540X410x185) 1Th





Product Dime	nsions		
Height (mm):		187	
Width (mm):		531	
Depth (mm):		406	
Nett Weight (kg)	:	12.7	
Packaging Dir	nensions		
Height (mm):		430	
Width (mm):		550	
Depth (mm):		220	
Gross Weight (kg	g):	13	
Packaging Da	ta		
Box Colour:		Brown Card	lboard Box - Printed
Box Qty:		1	
Label Size:		100 x 50	
Label Colour:		White Labe	l
Label Qty:		2	
<b>Duter Box Dir</b>	nensions (If App	licable)	
Height (mm):			
Width (mm):			
Depth (mm):			
Gross Weight (kg	g):		
Barcode:		5056462643	3632
Product Detai	ls		
Country of Origin	n:	Utd.Arab.Er	nir.
Fitting Instruction	n:	No	
Certification: CE	E & UKCA: No	WRAS: N/A	WRAS No: N/A
Product Material	:	Fireclay	
Fixing Supplied:		No	
Pans/Bidets:	Trap Style: N/A		Includes Seat: Not Applicable
Seats:	Seat Type: N/A		Material: Not Applicable
	Function: Not Ap	plicable	Hinge Type: Not Applicable
	Hinge Material: No		
Cisterns:	Onerating Type: N	ot Applicable	e Fittings: Not Applicable
C15tC1 115.	Operating Type: Not Applicable Fittings: Not Applicable  Lever Type: Not Applicable		
	Level Type. NOTA	ppacable	
Basins:	Tap Hole: One Taphole Template: Not Required Overflow Inc: Yes		Chain Stay Hole: No
			Waste Type Req: Slotted
			Overflow Cover: Yes
	Inner Bowl Depth (	mm): 136 m	
	Liner De Wi Depui (		