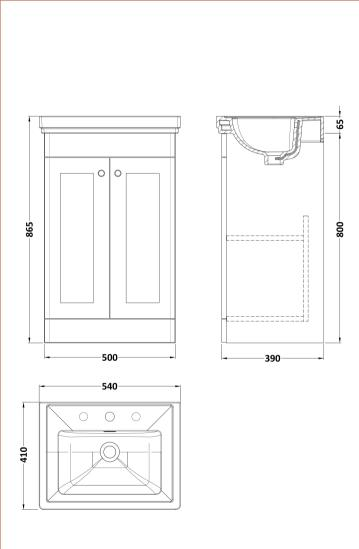
ROXOR

Sales Code: CLC123B Description: 500 F/S 2-Door Unit & Basin 3Th



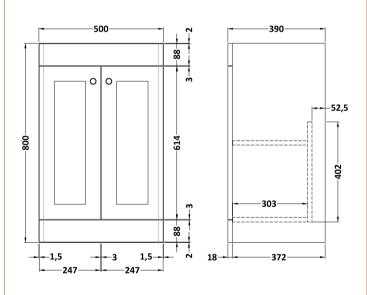


Packaging Details

Barcode: 5056462687162

Sales Code: CLA123 Description: 500 F/S 2-Door Unit (800X500x390)

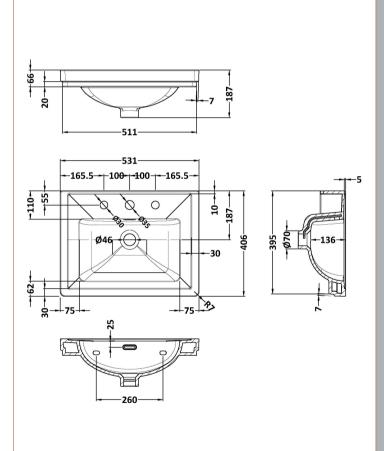




Product Dimensions	
Height (mm):	800
Width (mm):	500
Depth (mm):	390
Nett Weight (kg):	21
Packaging Dimensions	
Height (mm):	835
Width (mm):	525
Depth (mm):	415
Gross Weight (kg):	21.5
Packaging Data	
Box Colour:	Brown Cardboard Box
Box Qty:	1
Label Size:	100 x 50
Label Colour:	White Label
Label Oty:	2
Outer Box Dimensions (If A	Applicable)
Height (mm):	11 /
Width (mm):	
Depth (mm):	
Gross Weight (kg):	
Barcode:	5056462643106
Product Details	
Country of Origin:	China
Fitting Instruction:	No
CE & UKCA:	N/A
FSC Certified Materials:	Yes
Colour:	Satin White
Construction Method:	Cam & Wood Dowel
Construction Type:	Rigid
Cabinet Finish:	MFC Painted Matt
Fascia Finish:	Mdf Painted Matt
Cabinet Thickness (mm):	18
Fascia Thickness (mm):	18
Drawer Included:	No
Drawer Type:	Not Applicable
No of Shelves:	1
Hinge Type:	95 Degree Clip-On Soft Close
Hinge Included:	Yes, Supplied
Adjustable Legs:	No, Not Required
Fixings Included:	Yes
Handle Style:	Traditional
Waste Shroud:	Not Applicable
Handle Included:	Yes, Supplied
Handle Type:	Knob

Sales Code: CBM532 Description: 500 Classic Basin (540X410x185) 3Th





Product Dime	nsions	
Height (mm):		187
Width (mm):		531
Depth (mm):		406
Nett Weight (kg)	:	12.7
Packaging Dir	nensions	
Height (mm):		430
Width (mm):		550
Depth (mm):		220
Gross Weight (kg	g):	13
Packaging Da	ta	
Box Colour:		Brown Cardboard Box - Printed
Box Qty:		1
Label Size:		100 x 50
Label Colour:		White Label
Label Qty:		2
Outer Box Dir	nensions (If Appli	icable)
Height (mm):		
Width (mm):		
Depth (mm):		
Gross Weight (kg	*	
Barcode:		5056462643649
Product Detai	ls	
Country of Origin	n:	Utd.Arab.Emir.
Fitting Instruction	n:	No
Certification: CE	E & UKCA: No	WRAS: N/A WRAS No: N/A
Product Material	:	Fireclay
Fixing Supplied:		No
Pans/Bidets:	Trap Style: N/A	Includes Seat: Not Applicable
~	a	
Seats:	Seat Type: N/A	Material: Not Applicable
	Function: Not App	
	Hinge Material: No	t Applicable
Cisterns:	Operating Type: No	ot Applicable Fittings: Not Applicable
Lever Type: Not Applicable		
Basins:	Tap Hole: Three Ta	apholes Chain Stay Hole: No
	Template: Not Requ	
	Overflow Inc: Yes Overflow Cover: Yes	
	Inner Bowl Depth (mm): 136 mm	
	F (-	, ===