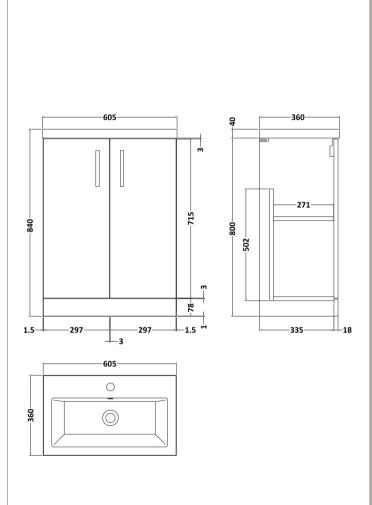
TECHNICAL DATA SHEET

ROXOR

Sales Code: PAL027E Description: 600 Fs 2-Door Vanity & Ceramic Basin



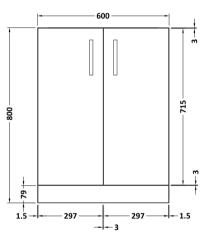


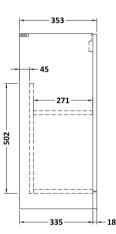
Packaging Details

Barcode: 5056211886051

Sales Code: NVF103 Description: 600 Fs 2-Door Unit (335 Deep)








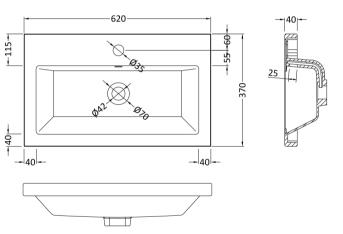
Handle Type:

Product Dimensions	
Height (mm):	800
Width (mm):	600
Depth (mm):	353
Nett Weight (kg):	19.5
Packaging Dimensions	
Height (mm):	835
Width (mm):	620
Depth (mm):	375
Gross Weight (kg):	20
Packaging Data	
Box Colour:	Brown Cardboard Box - Printed
Box Qty:	0
Label Size:	0 x 0
Label Colour:	Not Applicable
Label Qty:	0
Outer Box Dimensions (If	Applicable)
Height (mm):	**
Width (mm):	
Depth (mm):	
Gross Weight (kg):	
Barcode:	5056211876090
Product Details	
Country of Origin:	China
Fitting Instruction:	No
CE Certification:	N/A
FSC Certified Materials:	Yes
Colour:	Gloss White
Construction Method:	Cam & Wood Dowel
Construction Type:	Rigid
Cabinet Finish:	MFC Painted Gloss
Fascia Finish:	Mdf Painted Gloss
Cabinet Thickness (mm):	16
Fascia Thickness (mm):	18
Drawer Included:	No
Drawer Type:	Not Applicable
No of Shelves:	1
Hinge Type:	95 Degree Soft Close
Hinge Included:	Yes, Supplied
Adjustable Legs:	No, Not Required
Fixings Included:	Yes
Handle Style:	Contemporary
Waste Shroud:	No
Handle Included:	Yes

D-Shape

Sales Code: CBM313 Description: Ceramic Rear Tap Basin 605X360





Product Dime	nsions
Height (mm):	150
Width (mm):	605
Depth (mm):	360
Nett Weight (kg):	
Packaging Din	
Height (mm):	655
Width (mm):	420
Depth (mm):	200
Gross Weight (kg	10
Packaging Dat	
Box Colour:	Brown Cardboard Box - Printed
Box Qty:	1
Label Size:	100 x 50
Label Colour:	White Label
Label Qty:	2
Outer Box Din	nensions (If Applicable)
Height (mm):	(## /
Width (mm):	
Depth (mm):	
Gross Weight (kg	r):
Barcode:	5056211875833
Product Detail	ls
Country of Origin	n: China
Fitting Instruction	
Certification:	CE: No WRAS: N/A WRAS No: N/A
Product Material:	Vitreous China
Fixing Supplied:	No
Pans/Bidets:	Trap Style: Not Applicable Includes Seat: Not Applicable
Seats:	Seat Type: Not Applicable Material: Not Applicable
	Function: Not Applicable Hinge Type: Not Applicable
	Hinge Material: Not Applicable
	C pp
Cisterns:	Operating Type: Not Applicable Fittings: Not Applicable
	Lever Type: Not Applicable
	2000 Type. Not Applicable
Basins:	Tap Hole: One Taphole Chain Stay Hole: No
	Template: Not Required Waste Type Req: Slotted
	Overflow Inc: Yes Overflow Cover: Yes
	Inner Bowl Depth (mm): 103mm