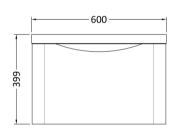
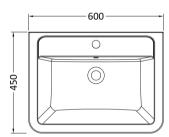
TECHNICAL DATA SHEET

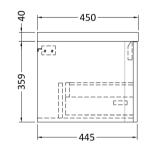
ROXOR

Sales Code: LUN205A Description: 600 W/H 1-Drawer Unit & Ceramic Basin







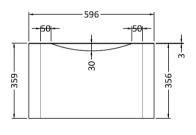


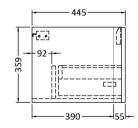
Packaging Details

Barcode: 5056462644615

Sales Code: SML294 Description: 600 W/H Single Drawer Unit







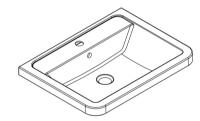
Handle Type:

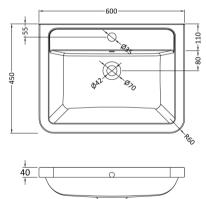
| Product Dimensions | |
|--------------------------------------|--------------------------------|
| Height (mm): | 359 |
| Width (mm): | 596 |
| Depth (mm): | 445 |
| Nett Weight (kg): | 21.5 |
| Packaging Dimensions | |
| Height (mm): | 400 |
| Width (mm): | 640 |
| Depth (mm): | 480 |
| Gross Weight (kg): | 22 |
| Packaging Data | |
| Box Colour: | Brown Cardboard Box - Printed |
| Box Qty: | 1 |
| Label Size: | 100 x 50 |
| Label Colour: | White Label |
| Label Qty: | 2 |
| Outer Box Dimensions (If Appl | icable) |
| Height (mm): | |
| Width (mm): | |
| Depth (mm): | |
| Gross Weight (kg): | |
| Barcode: | 5056462694474 |
| Product Details | |
| Country of Origin: | China |
| Fitting Instruction: | No |
| CE Certification: | N/A |
| FSC Certified Materials: | Yes |
| Colour: | Satin Grey |
| Construction Method: | Cam & Wood Dowel |
| Construction Type: | Rigid |
| Cabinet Finish: | MFC Painted Matt |
| Fascia Finish: | Mdf Painted Matt |
| Cabinet Thickness (mm): | 18 |
| Fascia Thickness (mm): | 18 |
| Drawer Included: | Yes |
| Drawer Type: | 80mm High Metal S/C Inc Galler |
| No of Shelves: | 0 |
| Hinge Type: | Not Applicable |
| Hinge Included: | Not Applicable |
| Adjustable Legs: | No |
| Fixings Included: | Yes |
| Handle Style: | Contemporary |
| Waste Shroud: | Yes |
| Handle Included: | Yes |

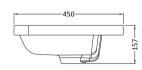
Inset

Sales Code: CBM003 Description: Ceramic Basin 600X450









| Product Dime | nsions | | | | | |
|---------------------|-------------|------------|---------------|-------------------------------|--|--|
| Height (mm): | | | 450 | | | |
| Width (mm): | | | 600 | | | |
| Depth (mm): | | | 157 12.82 | | | |
| Nett Weight (kg): | | | | | | |
| Packaging Din | nensions | | | | | |
| Height (mm): | | | 470 | | | |
| Width (mm): | | | 640 | | | |
| Depth (mm): | | | 167 | 167 | | |
| Gross Weight (kg | :): | | 12.82 | | | |
| Packaging Dat | a | | | | | |
| Box Colour: | | | Brown Card | board Box - Printed | | |
| Box Oty: | | 1 | 1 | | | |
| Label Size: | | | 100 x 50 | | | |
| Label Colour: | | | White Label | | | |
| Label Qty: | | | 2 | | | |
| Outer Box Din | nensions (| lf App | licable) | | | |
| Height (mm): | | | | | | |
| Width (mm): | | | | | | |
| Depth (mm): | | | | | | |
| Gross Weight (kg | ;): | | | | | |
| Barcode: | | | 5056211875789 | | | |
| Product Detail | ls | | | | | |
| Country of Origin | 1: | | China | | | |
| Fitting Instruction | | | No | | | |
| Certification: | CE: | No | WRAS: N/A | WRAS No: N/A | | |
| Product Material: | | | Vitreous Chi | na | | |
| Fixing Supplied: | | | No | | | |
| Pans/Bidets: | Trap Style: | Not Ap | oplicable | Includes Seat: Not Applicable | | |
| <u> </u> | C + T | NI n t A m | ما ما ما ما | Matarial, Nat Applicable | | |
| Seats: | Seat Type: | NOLAL | plicable | Material: Not Applicable | | |

| Seats: | Seat Type: Not Applicable | Material: Not Applicable |
|-----------|--------------------------------|----------------------------|
| | Function: Not Applicable | Hinge Type: Not Applicable |
| | Hinge Material: Not Applicable | |
| | | |
| Cisterns: | Operating Type: Not Applicable | Fittings: Not Applicable |
| | Lever Type: Not Applicable | |
| | | |

| Ba | asins: | Tap Hole: On | ne Taphole | Chain Stay Hole: | No |
|----|------------------------------|---------------|------------|------------------|---------|
| | | Template: No | t Required | Waste Type Req: | Slotted |
| | | Overflow Inc: | Yes | Overflow Cover: | Yes |
| | Inner Bowl Depth (mm): 110mm | | | | |
| | | | | | |