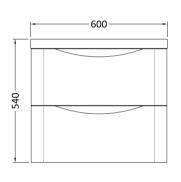
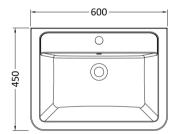
TECHNICAL DATA SHEET

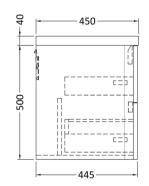
ROXOR

Sales Code: LUN202A Description: 600 W/H 2-Drawer Unit & Ceramic Basin







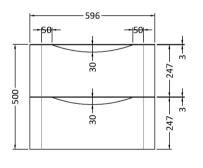


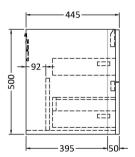
Packaging Details

Barcode: 5056462645797

Sales Code: SML293 Description: 600 W/H 2-Drawer Unit







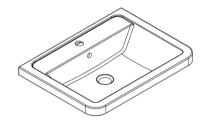
Handle Type:

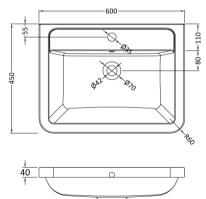
Product Dimensions	
Height (mm):	500
Width (mm):	596
Depth (mm):	445
Nett Weight (kg):	26.5
Packaging Dimensions	
Height (mm):	540
Width (mm):	640
Depth (mm):	480
Gross Weight (kg):	27
Packaging Data	
Box Colour:	Brown Cardboard Box - Printed
Box Qty:	1
Label Size:	100 x 50
Label Colour:	White Label
Label Qty:	2
Outer Box Dimensions (If	Applicable)
Height (mm):	T P
Width (mm):	
Depth (mm):	
Gross Weight (kg):	
Barcode:	5056462694528
Product Details	
Country of Origin:	China
Fitting Instruction:	No
CE Certification:	N/A
FSC Certified Materials:	Yes
Colour:	Satin Grey
Construction Method:	Cam & Wood Dowel
Construction Type:	Rigid
Cabinet Finish:	MFC Painted Matt
Fascia Finish:	Mdf Painted Matt
Cabinet Thickness (mm):	18
Fascia Thickness (mm):	18
Drawer Included:	Yes
Drawer Type:	80mm High Metal S/C Inc Galler
No of Shelves:	0
Hinge Type:	Not Applicable
Hinge Included:	Not Applicable
Adjustable Legs:	No
Fixings Included:	Yes
Handle Style:	Contemporary
Waste Shroud:	Yes
Handle Included:	Yes

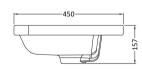
Inset

Sales Code: CBM003 Description: Ceramic Basin 600X450









Product Dime	nsions					
Height (mm):			450			
Width (mm):			600			
Depth (mm):			157			
Nett Weight (kg):			12.82			
Packaging Din	nensions					
Height (mm):			470			
Width (mm):			640			
Depth (mm):			167			
Gross Weight (kg	:):		12.82			
Packaging Dat	a					
Box Colour:			Brown Card	Brown Cardboard Box - Printed		
Box Qty:			1			
Label Size:			100 x 50			
Label Colour:			White Label			
Label Qty:			2			
Outer Box Din	nensions (lf App	licable)			
Height (mm):						
Width (mm):						
Depth (mm):						
Gross Weight (kg	;):					
Barcode:			5056211875789			
Product Detail	ls					
Country of Origin	1:		China			
Fitting Instruction			No			
Certification:	CE:	No	WRAS: N/A	WRAS No: N/A		
Product Material:			Vitreous Chi	na		
Fixing Supplied:			No			
Pans/Bidets:	Trap Style:	Not Ap	oplicable	Includes Seat: Not Applicable		
<u> </u>	C + T	NI n t A m	ما ما ما ما	Matarial, Nat Applicable		
Seats:	Seat Type:	NOLAL	plicable	Material: Not Applicable		

Seats:	Seat Type: Not Applicable	Material: Not Applicable				
	Function: Not Applicable	Hinge Type: Not Applicable				
	Hinge Material: Not Applicable					
Cisterns:	Operating Type: Not Applicable	Fittings: Not Applicable				
	Lever Type: Not Applicable					

Ba	asins:	Tap Hole: On	ne Taphole	Chain Stay Hole:	No	
		Template: No	t Required	Waste Type Req:	Slotted	
		Overflow Inc:	Yes	Overflow Cover:	Yes	
	Inner Bowl Depth (mm): 110mm					