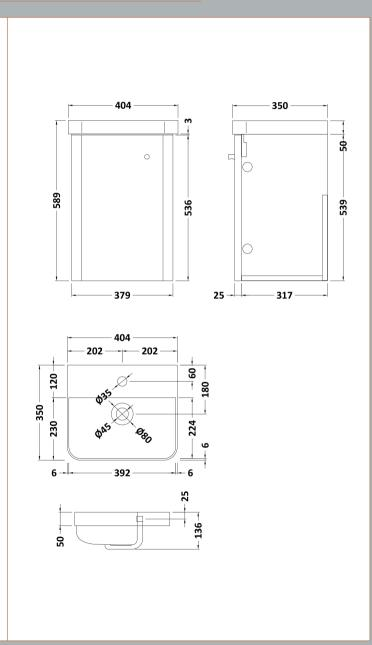
## TECHNICAL DATA SHEET

## ROXOR

Sales Code: COR801 Description: 400 W/H 1-Door Unit & Basin



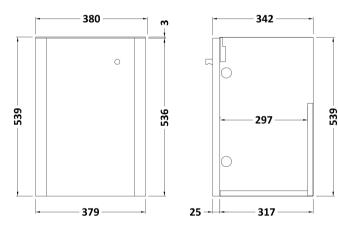


## **Packaging Details**

Barcode: 5056462658162

Sales Code: RC0852 Description: 400 Wall Hung 1-Door Unit





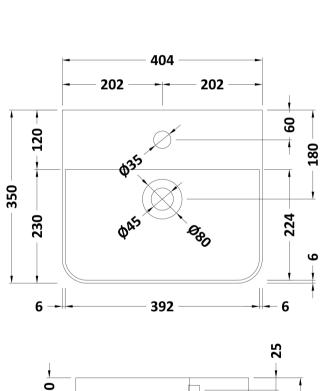
<b>Product Dimensions</b>	
Height (mm):	539
Width (mm):	379
Depth (mm):	342
Nett Weight (kg):	13.5
Packaging Dimensions	
Height (mm):	560
Width (mm):	400
Depth (mm):	340
Gross Weight (kg):	14
Packaging Data	
Box Colour:	Brown Cardboard Box - Printed
Box Qty:	1
Label Size:	100 x 50
Label Colour:	Not Applicable
Label Qty:	0
<b>Outer Box Dimensions (If</b>	Applicable)
Height (mm):	
Width (mm):	
Depth (mm):	
Gross Weight (kg):	
Barcode:	5056462618425
Product Details	
Country of Origin:	China
Fitting Instruction:	No
CE Certification:	N/A
FSC Certified Materials:	Yes
Colour:	Satin Green
Construction Method:	Cam & Wood Dowel
Construction Type:	Rigid
Cabinet Finish:	MFC Painted Matt
Fascia Finish:	Mdf Painted Matt
Cabinet Thickness (mm):	16
Fascia Thickness (mm):	25
Drawer Included:	No
Drawer Type:	Not Applicable
No of Shelves:	0
Hinge Type:	95 Degree Clip-On Soft Close
Hinge Included:	Yes
Adjustable Legs:	No
Fixings Included:	Yes
Handle Style:	Modern
Waste Shroud:	No
Handle Included:	Yes

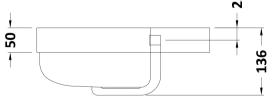
Knob

Handle Type:

Sales Code: RC002 Description: 400 Thin Edge Basin 1Th (Radius Corners)







<b>Product Dime</b>	nsions
Height (mm):	135
Width (mm):	405
Depth (mm):	355
Nett Weight (kg)	9.5
Packaging Dir	nensions
Height (mm):	415
Width (mm):	440
Depth (mm):	210
Gross Weight (kg	g): 10
Packaging Dat	ta
Box Colour:	Brown Cardboard Box - Printed
Box Qty:	1
Label Size:	130 x 95
Label Colour:	Not Applicable
Label Qty:	0
Outer Box Dir	nensions (If Applicable)
Height (mm):	
Width (mm):	
Depth (mm):	
Gross Weight (kg	s):
Barcode:	5056211853381
Product Detai	ls
Country of Origin	n: China
Fitting Instruction	
Certification:	CE: No WRAS: N/A WRAS No: N/A
Product Material:	Vitreous China
Fixing Supplied:	No
0 11	
Pans/Bidets:	Trap Style: Not Applicable Includes Seat: Not Applicable
Seats:	Seat Type: Not Applicable Material: Not Applicable
	Function: Not Applicable Hinge Type: Not Applicable
	Hinge Material: Not Applicable
Cisterns:	Operating Type: Not Applicable Fittings: Not Applicable
Cisterils.	Lever Type: Not Applicable
Basins:	Tap Hole: One Taphole Chain Stay Hole: No

Template: Not Required

Inner Bowl Depth (mm): 86 mm

Overflow Inc: Yes

Waste Type Req: Slotted

Overflow Cover: Yes