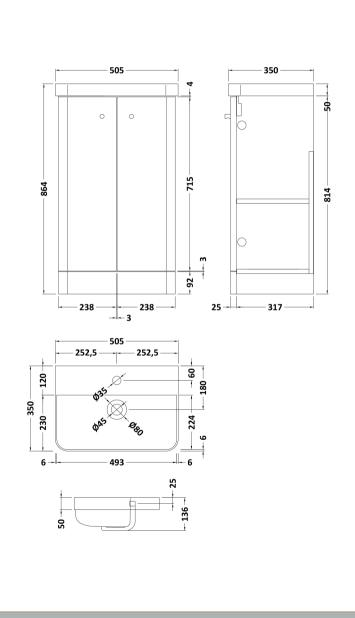
## TECHNICAL DATA SHEET

## ROXOR

Sales Code: COR804 Description: 500 F/S 2-Door Unit & Basin



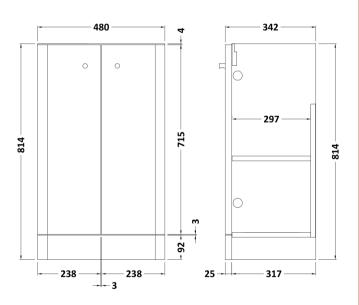


## **Packaging Details**

Barcode: 5056462658247


Sales Code: RC0803 **Description:** 500 Floor Standing 2-Door Unit

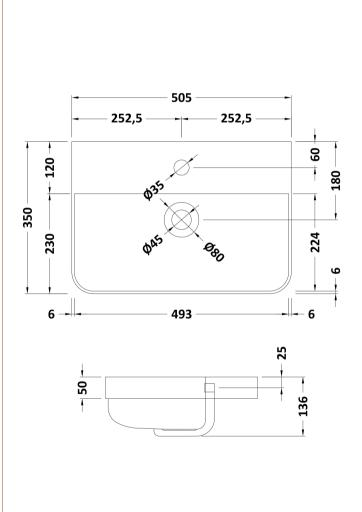




<b>Product Dimensions</b>			
Height (mm):	814		
Width (mm):	479		
Depth (mm):	342		
Nett Weight (kg):	17.5		
Packaging Dimensions			
Height (mm):	835		
Width (mm):	500		
Depth (mm):	340		
Gross Weight (kg):	18		
Packaging Data			
Box Colour:	Brown Cardboard Box - Printed		
Box Oty:	1		
Label Size:	100 x 50		
Label Colour:	Not Applicable		
Label Oty:	0		
Outer Box Dimensions (If A	nnlicable)		
Height (mm):	Phienici		
Width (mm):			
Depth (mm):			
Gross Weight (kg):			
Barcode:	5056462618463		
Product Details			
Country of Origin:	China		
Fitting Instruction:	No		
CE Certification:	N/A		
FSC Certified Materials:	Yes		
Colour:	Satin Green		
Construction Method:	Cam & Wood Dowel		
Construction Type:	Rigid		
Cabinet Finish:	MFC Painted Matt		
Fascia Finish:	Mdf Painted Matt		
Cabinet Thickness (mm):	16		
Fascia Thickness (mm):	25		
Drawer Included:	No		
Drawer Type:	Not Applicable		
No of Shelves:	2		
Hinge Type:	95 Degree Clip-On Soft Close		
Hinge Included:	Yes		
Adjustable Legs:	No		
Fixings Included:	Yes		
Handle Style:	Modern		
Waste Shroud:	No		
Handle Included:	Yes		
Handle Type:	Knob		

Sales Code: RC003 Description: 500 Thin Edge Basin 1Th (Radius Corners)





Product Dime	nsions				
Height (mm):		135			
Width (mm):		505			
Depth (mm):		355			
Nett Weight (kg)		10			
Packaging Dir					
Height (mm):		415			
Width (mm):		540			
Depth (mm):		210			
Gross Weight (kg	;):	10.5			
Packaging Dat	ta				
Box Colour:		Brown Card	board Box - Printed		
Box Qty:		1			
Label Size:		130 x 95			
Label Colour:		Not Applicable			
Label Qty:		0			
Outer Box Dimensions (If Applicable)					
Height (mm):					
Width (mm):					
Depth (mm):					
Gross Weight (kg	g):				
Barcode:		5056211853	398		
<b>Product Detai</b>	ls				
Country of Origin	1:	China			
Fitting Instruction	1:	No			
Certification:	CE: No	WRAS: N/A	WRAS No: N/A		
Product Material:		Vitreous Chi	ina		
Fixing Supplied:		No			
Pans/Bidets:	Trap Style: Not Ap	plicable	Includes Seat: Not Applicable		
Seats:	Seat Type: Not App	olicable	Material: Not Applicable		
	Function: Not Applicable Hinge Type: Not Applicable				
	Hinge Material: Not Applicable				
Cisterns:	isterns: Operating Type: Not Applicable Fittings: Not Applicable				
	Lever Type: Not Applicable				
	71				
Basins:	Tap Hole: One Tap	hole	Chain Stay Hole: No		
	Template: Not Requ		Waste Type Req: Slotted		
	Overflow Inc: Yes		Overflow Cover: Yes		
	Inner Bowl Depth (mm): 86 mm				
	inner bowr bepair (i	). 00 11111			