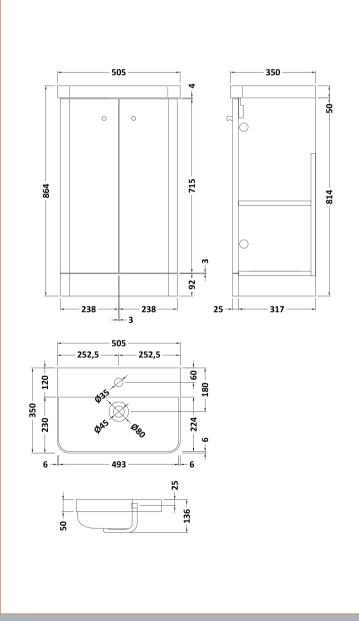
TECHNICAL DATA SHEET

ROXOR

Sales Code: COR1404 Description: 500 F/S 2-Door Unit & Basin



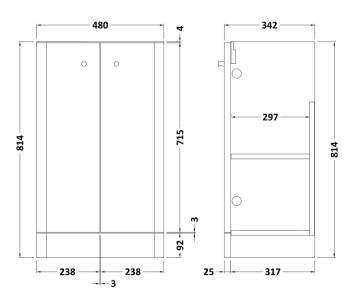


Packaging Details

Barcode: 5056462658452

Sales Code: RC01403 Description: 500 Floor Standing 2-Door Unit






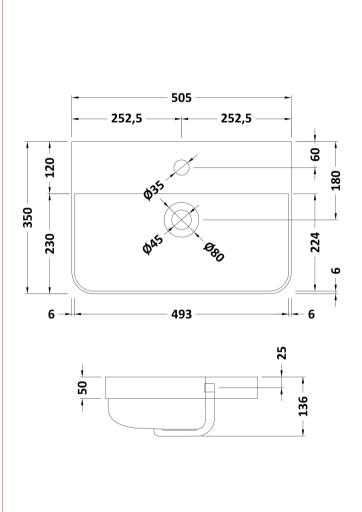
Product Dimensions				
Height (mm):	814			
Width (mm):	479			
Depth (mm):	342			
Nett Weight (kg):	17.5			
Packaging Dimensions				
Height (mm):	835			
Width (mm):	500			
Depth (mm):	340			
Gross Weight (kg):	18			
Packaging Data				
Box Colour:	Brown Cardboard Box - Printed			
Box Qty:	1			
Label Size:	100 x 50			
Label Colour:	Not Applicable			
Label Qty:	0			
Outer Box Dimensions (If Applicable)				
Height (mm):	FF			
Width (mm):				
Depth (mm):				
Gross Weight (kg):				
Barcode:	5056462618470			
Product Details				
Country of Origin:	China			
Fitting Instruction:	No			
CE Certification:	N/A			
FSC Certified Materials:	Yes			
Colour:	Satin Anthracite			
Construction Method:	Cam & Wood Dowel			
Construction Type:	Rigid			
Cabinet Finish:	MFC Painted Matt			
Fascia Finish:	Mdf Painted Matt			
Cabinet Thickness (mm):	16			
Fascia Thickness (mm):	25			
Drawer Included:	No			
Drawer Type:	Not Applicable			
No of Shelves:	2			
Hinge Type:	95 Degree Clip-On Soft Close			
Hinge Included:	Yes			
Adjustable Legs:	No			
Fixings Included:	Yes			
Handle Style:	Modern			
Waste Shroud:	No			
Handle Included:	Yes			

Knob

Handle Type:

Sales Code: RC003 Description: 500 Thin Edge Basin 1Th (Radius Corners)





Product Dime	nsions				
Height (mm):		135			
Width (mm):		505			
Depth (mm):		355			
Nett Weight (kg)			10		
Packaging Dir					
Height (mm):		415			
Width (mm):		540			
Depth (mm):		210			
Gross Weight (kg	;):	10.5			
Packaging Dat	ta				
Box Colour:		Brown Card	board Box - Printed		
Box Qty:		1			
Label Size:		130 x 95			
Label Colour:		Not Applicable			
Label Qty:		0			
Outer Box Dimensions (If Applicable)					
Height (mm):					
Width (mm):					
Depth (mm):					
Gross Weight (kg	g):				
Barcode:		5056211853	398		
Product Detai	ls				
Country of Origin	1:	China			
Fitting Instruction	1:	No			
Certification:	CE: No	WRAS: N/A	WRAS No: N/A		
Product Material:		Vitreous Chi	ina		
Fixing Supplied:		No			
Pans/Bidets:	Trap Style: Not Ap	plicable	Includes Seat: Not Applicable		
Seats:	Seat Type: Not App	olicable	Material: Not Applicable		
	Function: Not Applicable Hinge Type: Not Applicable				
	Hinge Material: Not Applicable				
Cisterns:	erns: Operating Type: Not Applicable Fittings: Not Applicable				
	Lever Type: Not Applicable				
	71				
Basins:	Tap Hole: One Taphole Template: Not Required		Chain Stay Hole: No		
			Waste Type Req: Slotted		
	Overflow Inc: Yes		Overflow Cover: Yes		
	Inner Bowl Depth (1	nm). 96 m~			
	inner bowr bepair (i). 00 11111			