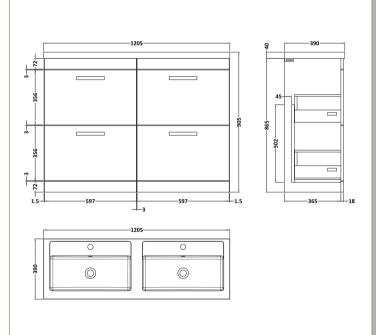
TECHNICAL DATA SHEET

ROXOR

Sales Code: ATH108C Description: 1200 Fs 4-Drawer Vanity & Double Basin



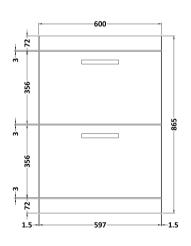


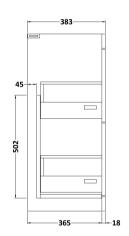
Packaging Details

Barcode: 5056211848363

Sales Code: MOE433 Description: 600 Floor Standing 2-Drawer Basin Unit




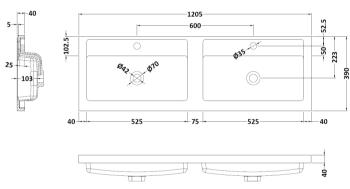




| Product Dimensions | |
|------------------------------------|----------------------------------|
| Height (mm): | 865 |
| Width (mm): | 600 |
| Depth (mm): | 383 |
| Nett Weight (kg): | 26 |
| Packaging Dimensions | |
| Height (mm): | 885 |
| Width (mm): | 620 |
| Depth (mm): | 405 |
| Gross Weight (kg): | 26.5 |
| Packaging Data | |
| Box Colour: | Brown Cardboard Box |
| Box Qty: | 1 |
| Label Size: | 100 x 50 |
| Label Colour: | White Label |
| Label Oty: | 2 |
| Outer Box Dimensions (If A | _ |
| Height (mm): | ippicable) |
| Width (mm): | |
| Depth (mm): | |
| Gross Weight (kg): | |
| Barcode: | 5056211847939 |
| Product Details | 3030211041939 |
| Country of Origin: | China |
| | No |
| Fitting Instruction: CE & UKCA: | N/A |
| FSC Certified Materials: | Yes |
| Colour: | |
| Construction Method: | Gloss Grey Mist Cam & Wood Dowel |
| | |
| Construction Type: Cabinet Finish: | Rigid MFC Painted Gloss |
| Fascia Finish: | Mdf Painted Gloss |
| | 16 |
| Cabinet Thickness (mm): | 18 |
| Fascia Thickness (mm): | |
| Drawer Included: | Yes |
| Drawer Type: | 80mm High Metal Softclose |
| No of Shelves: | 0 Not Applicable |
| Hinge Type: | Not Applicable |
| Hinge Included: | Not Applicable |
| Adjustable Legs: | No, Not Required |
| Fixings Included: | Yes |
| Handle Style: | Contemporary |
| Waste Shroud: | Yes |
| Handle Included: | Yes, Supplied |
| Handle Type: | Strap |

Sales Code: PMB424 Description: Double Polymarble Basin 1205 X 390





| Product Dime | | | |
|----------------------|---|-------------------------------|--|
| Height (mm): | | 390 | |
| Width (mm): | 1205 | | |
| Depth (mm): | | 157 | |
| Nett Weight (kg) | | | |
| Packaging Dir | nensions | | |
| Height (mm): | 100 | | |
| Width (mm): | 1205 | | |
| Depth (mm): | 400 | | |
| Gross Weight (kg | g): 18.12 | | |
| Packaging Dat | ta | | |
| Box Colour: | Brown (| Cardboard Box - Printed | |
| Box Qty: | 1 | | |
| Label Size: | 100 X | 50 | |
| Label Colour: | White L | abel | |
| Label Qty: | 2 | | |
| Outer Box Dir | nensions (If Applicable) | | |
| Height (mm): | | | |
| Width (mm): | | | |
| Depth (mm): | | | |
| Gross Weight (kg | g): | | |
| Barcode: | 5056211 | 1815136 | |
| Product Detai | ls | | |
| Country of Origin | n: China | | |
| Fitting Instruction | n: No | | |
| Certification: CE | E & UKCA: No WRAS: | N/A WRAS No: N/A | |
| Product Material: | Polyma | rble | |
| Fixing Supplied: | No | | |
| | | | |
| Pans/Bidets: | Trap Style: Not Applicable | Includes Seat: Not Applicable | |
| Seats: | Seat Type: Not Applicable | Material: Not Applicable | |
| - Scatts. | Function: Not Applicable Hinge Type: Not Applicable | | |
| | | nge Material: Not Applicable | |
| | Timge material. Not Applied | | |
| Cisterns: | Operating Type: Not Applicable Fittings: Not Applicable | | |
| Cisterns: | Lever Type: Not Applicable | | |
| | Level Type. Not Applicable | - | |
| Basins: | Tap Hole: Two Tapholes | Chain Stay Hole: No | |
| | Template: Not Required | Waste Type Req: Slotted | |
| | Overflow Inc: Yes | Overflow Cover: Yes | |
| | Inner Bowl Depth (mm): 103 mm | | |
| | niner Bowr Depuir (milli). 10 | 5 111111 | |