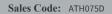
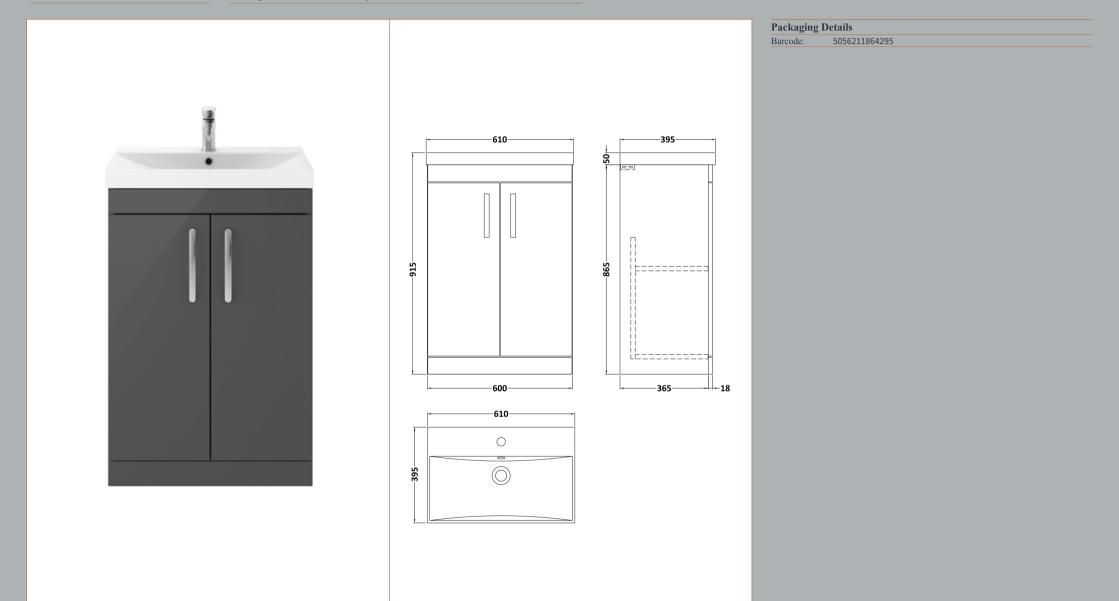
## TECHNICAL DATA SHEET





Description: 600 Fs 2-Door Vanity & Basin 3

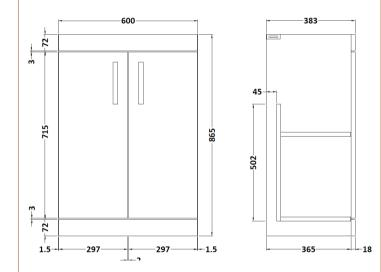


## TECHNICAL DATA SHEET

ROXOR

Sales Code: MOC303





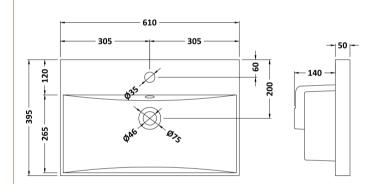
| Product Dimensions         |                              |  |  |
|----------------------------|------------------------------|--|--|
| Height (mm):               | 865                          |  |  |
| Width (mm):                | 600                          |  |  |
| Depth (mm):                | 383                          |  |  |
| Nett Weight (kg):          | 21                           |  |  |
| Packaging Dimensions       |                              |  |  |
| Height (mm):               | 405                          |  |  |
| Width (mm):                | 620                          |  |  |
| Depth (mm):                | 885                          |  |  |
| Gross Weight (kg):         | 21.5                         |  |  |
| Packaging Data             |                              |  |  |
| Box Colour:                | Brown Cardboard Box          |  |  |
| Box Qty:                   | 1                            |  |  |
| Label Size:                | 100 x 50                     |  |  |
| Label Colour:              | White Label                  |  |  |
| Label Qty:                 | 2                            |  |  |
| Outer Box Dimensions (If A | Applicable)                  |  |  |
| Height (mm):               | <b>TT</b>                    |  |  |
| Width (mm):                |                              |  |  |
| Depth (mm):                |                              |  |  |
| Gross Weight (kg):         |                              |  |  |
| Barcode:                   | 5055275869970                |  |  |
| Product Details            |                              |  |  |
| Country of Origin:         | China                        |  |  |
| Fitting Instruction:       | No                           |  |  |
| CE & UKCA:                 | N/A                          |  |  |
| FSC Certified Materials:   | Yes                          |  |  |
| Colour:                    | Gloss Grey                   |  |  |
| Construction Method:       | Cam & Wood Dowel             |  |  |
| Construction Type:         | Rigid                        |  |  |
| Cabinet Finish:            | MFC Painted Gloss            |  |  |
| Fascia Finish:             | Mdf Painted Gloss            |  |  |
| Cabinet Thickness (mm):    | 16                           |  |  |
| Fascia Thickness (mm):     | 18                           |  |  |
| Drawer Included:           | No                           |  |  |
| Drawer Type:               | Not Applicable               |  |  |
| No of Shelves:             | 1                            |  |  |
| Hinge Type:                | 95 Degree Clip-On Soft Close |  |  |
| Hinge Included:            | Yes, Supplied                |  |  |
| Adjustable Legs:           | No, Not Required             |  |  |
| Fixings Included:          | Yes                          |  |  |
| Handle Style:              | Contemporary                 |  |  |
| Waste Shroud:              | No                           |  |  |
| Handle Included:           | Yes, Supplied                |  |  |
| Handle Type:               | Strap                        |  |  |

ROXOR

Sales Code: NVM033

**Description:** 600 Thin Edged Basin 1Th





| Product Dime                      |   |                               |                               |  |                      |
|-----------------------------------|---|-------------------------------|-------------------------------|--|----------------------|
| Height (mm):                      |   | 170                           |                               |  |                      |
| Width (mm):                       |   | 610                           |                               |  |                      |
| Depth (mm):                       |   | 395                           |                               |  |                      |
| Nett Weight (kg):                 |   | 11                            |                               |  |                      |
| Packaging Din                     | nensions  |                               |                               |  |                      |
| Height (mm):                      |   | 190                           |                               |  |                      |
| Width (mm):                       |   | 630                           |                               |  |                      |
| Depth (mm):<br>Gross Weight (kg): |   | 415<br>11.5                   |                               |  |                      |
|                                   |   |                               |                               |  | <b>Packaging Dat</b> |
| Box Colour:                       |   | Brown Cardboard Box - Printed |                               |  |                      |
| Box Qty:                          |   | 1                             |                               |  |                      |
| Label Size:                       |   | 100 x 50                      |                               |  |                      |
| Label Colour:                     |   | White Label                   |                               |  |                      |
| Label Qty:                        |   | 2                             |                               |  |                      |
| Outer Box Din                     | nensions (If Appli                                      | cable)                        |                               |  |                      |
| Height (mm):                      |   |                               |                               |  |                      |
| Width (mm):                       |   |                               |                               |  |                      |
| Depth (mm):                       |   |                               |                               |  |                      |
| Gross Weight (kg                  | ):  |                               |                               |  |                      |
| Barcode:                          |   | 5056211853                    | 428                           |  |                      |
| Product Detail                    | s   |                               |                               |  |                      |
| Country of Origin                 | L.  | China                         |                               |  |                      |
| Fitting Instruction:              |   | No                            |                               |  |                      |
| Certification: CE                 |   | WRAS: N/A                     | WRAS No: N/A                  |  |                      |
| Product Material:                 | duct Material:  |                               | Vitreous China                |  |                      |
| Fixing Supplied:                  |   | No                            |                               |  |                      |
| Pans/Bidets:                      | Trap Style: Not App                                     | alicable                      | Includes Seat: Not Applicable |  |                      |
| Tans/Diucts.                      | Trap Style. Not App                                     |                               | menudes seat. Not Applicable  |  |                      |
| Seats:                            | Seat Type: Not App                                      | olicable                      | Material: Not Applicable      |  |                      |
|                                   | Function: Not App                                       | olicable                      | Hinge Type: Not Applicable    |  |                      |
|                                   | Hinge Material: Not Applicable                          |                               |                               |  |                      |
|                                   |   |                               |                               |  |                      |
| Cisterns:                         | Operating Type: Not Applicable Fittings: Not Applicable |                               |                               |  |                      |
| Cisterns.                         | Lever Type: Not Applicable                              |                               |                               |  |                      |
|                                   | Level Type. Not Ap                                      | plicable                      |                               |  |                      |
| Basins:                           | Tap Hole: One Tap                                       | hole                          | Chain Stay Hole: No           |  |                      |
| Dasins.                           | Template: Not Required                                  |                               | Waste Type Req: Slotted       |  |                      |
|                                   | Overflow Inc: Yes                                       |                               | Overflow Cover: Yes           |  |                      |
|                                   | Inner Bowl Depth (mm): 125m                             |                               | Overnow Cover. 165            |  |                      |