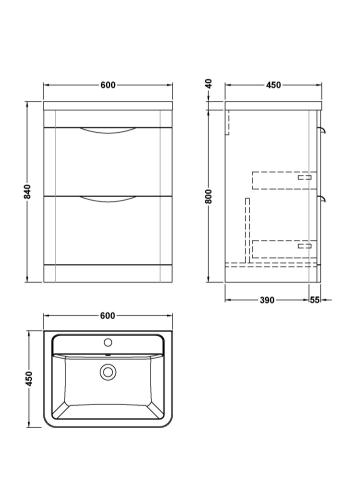
ROXOR

Sales Code: FPA001A Description: Parade 600 F/S 2 Drawer Unit & Basin




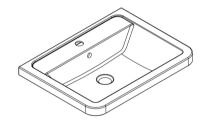


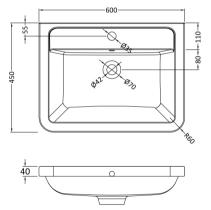
Packaging Details

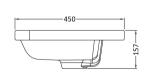
Barcode: 5056211888437

Sales Code: CBM003 Description: Ceramic Basin 600X450









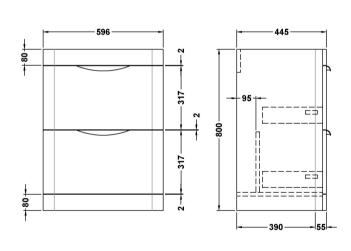
Product Dimensions		
Height (mm):	450	
Width (mm):	600	
Depth (mm):	157	
Nett Weight (kg):	12.82	
Packaging Dimensions		
Height (mm):	470	
Width (mm):	640	
Depth (mm):	167	
Gross Weight (kg):	12.82	
Packaging Data		
Box Colour:	Brown Cardboard Box - Printed	
Box Qty:	1	
Label Size:	100 x 50	
Label Colour:	White Label	
Label Qty:	2	
Outer Box Dimensions (If Ap	plicable)	
Height (mm):		
Width (mm):		
Depth (mm):		
Gross Weight (kg):		
Barcode:	5056211875789	
Product Details		
Country of Origin:	China	
Fitting Instruction:	No	
Certification: CE & UKCA: No	WRAS: N/A WRAS No: N/A	
Product Material:	Vitreous China	
Fixing Supplied:	No	

Seats:	Seat Type: Not Applicable	Material: Not Applicable
	Function: Not Applicable	Hinge Type: Not Applicable
	Hinge Material: Not Applicable	
Cisterns:	Operating Type: Not Applicable	Fittings: Not Applicable
	Lever Type: Not Applicable	

Basins:	Tap Hole: One Taphole	Chain Stay Hole: No
	Template: Not Required	Waste Type Req: Slotted
	Overflow Inc: Yes	Overflow Cover: Yes
Inner Bowl Depth (mm): 110mm		0mm

Sales Code: PMP193 **Description:** 600 Floor Standing 2-Drawer Basin Unit





Product Dimensions			
Height (mm):	800		
Width (mm):	596		
Depth (mm):	445		
Nett Weight (kg):	34		
Packaging Dimensions			
Height (mm):	850		
Width (mm):	600		
Depth (mm):	455		
Gross Weight (kg):	34		
Packaging Data			
Box Colour:	Brown Cardboard Box - Printed		
Box Qty:	1		
Label Size:	100 x 50		
Label Colour:	White Label		
Label Qty:	2		
Outer Box Dimensions (If Applicable)			
Height (mm):			
Width (mm):			
Depth (mm):			
Gross Weight (kg):			
Barcode:	5055275811474		
Product Details			
Country of Origin:	China		
Fitting Instruction:	No		
CE & UKCA:	N/A		
FSC Certified Materials:	Yes		
Colour:	Gloss White		
Construction Method:	Cam & Wood Dowel		
Construction Type:	Rigid		
Cabinet Finish:	MFC Smooth Matt		
Fascia Finish:	Mdf Painted Gloss		
Cabinet Thickness (mm):	18		
Fascia Thickness (mm):	18		
Drawer Included:	Yes		
Drawer Type:	80mm High Metal S/C Inc Galler		
No of Shelves:	0		
Hinge Type:	Not Applicable		
Hinge Included:	No		
Adjustable Legs:	No		
Fixings Included:	No		
Handle Style:	Contemporary		
Waste Shroud:	Yes		
Handle Included:	Yes		
Handle Type:	Cup		