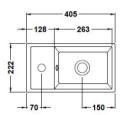
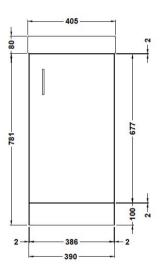
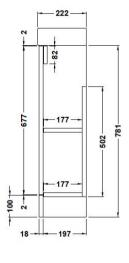
Sales Code: MIN004 Description: 400 Single Door Fs Unit And Basin









| <b>Product Dimensions</b> |                      |  |
|---------------------------|----------------------|--|
| Height (mm):              | 781                  |  |
| Width (mm):               | 400                  |  |
| Depth (mm):               | 222                  |  |
| Nett Weight (kg):         | 25.5                 |  |
| Packaging Dimensions      |                      |  |
| Height (mm):              | 800                  |  |
| Width (mm):               | 410                  |  |
| Depth (mm):               | 235                  |  |
| Gross Weight (kg):        | 26                   |  |
| Packaging Data            |                      |  |
| Box Colour:               | Brown Cardboard Box  |  |
| Box Qty:                  | 1                    |  |
| Label Size:               | 50 x 100             |  |
| Label Colour:             | White Label          |  |
| Label Qty:                | 2                    |  |
| Outer Box Dimensions (If  | Applicable)          |  |
| Height (mm):              | **                   |  |
| Width (mm):               |                      |  |
| Depth (mm):               |                      |  |
| Gross Weight (kg):        |                      |  |
| Barcode:                  | 5056211800651        |  |
| Product Details           |                      |  |
| Country of Origin:        | United Kingdom       |  |
| Fitting Instruction:      | No                   |  |
| CE & UKCA:                | N/A                  |  |
| FSC Certified Materials:  | Yes                  |  |
| Colour:                   | Black Woodgrain      |  |
| Construction Method:      | Cam & Wood Dowel     |  |
| Construction Type:        | Rigid                |  |
| Cabinet Finish:           | MFC Textured Matt    |  |
| Fascia Finish:            | MFC Textured Matt    |  |
| Cabinet Thickness (mm):   | 18                   |  |
| Fascia Thickness (mm):    | 18                   |  |
| Drawer Included:          | No                   |  |
| Drawer Type:              | Not Applicable       |  |
| No of Shelves:            | 1                    |  |
| Hinge Type:               | 95 Degree Soft Close |  |
| Hinge Included:           | Yes                  |  |
| Adjustable Legs:          | No, Not Required     |  |
| Fixings Included:         | Yes                  |  |
| Handle Style:             | Contemporary         |  |
| Waste Shroud:             | Not Applicable       |  |
| Handle Included:          | Yes                  |  |

Bar

Handle Type: