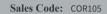
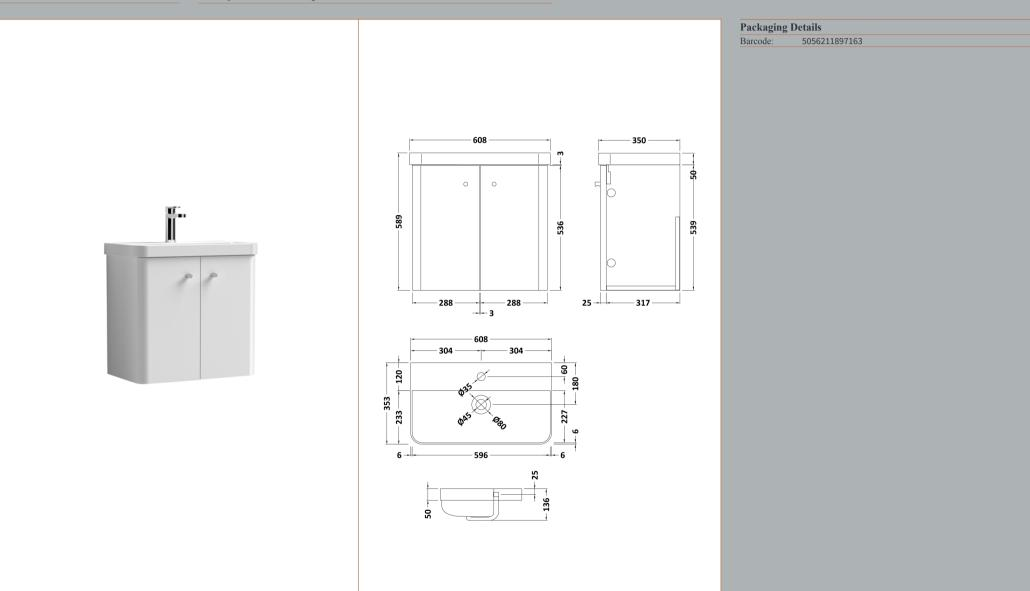
TECHNICAL DATA SHEET





Description: 600 Wall Hung 2-Door Unit & Basin



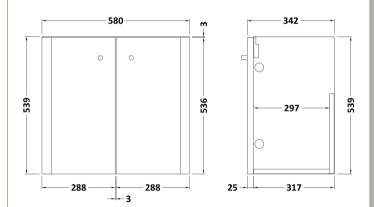
TECHNICAL DATA SHEET

ROXOR

Sales Code: RC0154

Description: 600 Wall Hung 2-Door Unit





Height (mm):	539
Width (mm):	579
Depth (mm):	342
Nett Weight (kg):	17.5
Packaging Dimensions	
Height (mm):	560
Width (mm):	600
Depth (mm):	340
Gross Weight (kg):	18
Packaging Data	
Box Colour:	Brown Cardboard Box - Printed
Box Qty:	1
Label Size:	100 x 50
Label Colour:	Not Applicable
Label Oty:	0
Outer Box Dimensions (If A	nnlicable)
Height (mm):	Therefore,
Width (mm):	
Depth (mm):	
Gross Weight (kg):	
Barcode:	5056211853374
Product Details	JUJUZI10JJJ14
Country of Origin:	China
Fitting Instruction:	No
CE & UKCA:	N/A
FSC Certified Materials:	Yes
Colour:	Gloss White
Construction Method:	Cam & Wood Dowel
Construction Type:	Rigid
Cabinet Finish:	MFC Painted Gloss
Fascia Finish:	Mdf Painted Gloss
Cabinet Thickness (mm):	16
Fascia Thickness (mm):	25
Drawer Included:	No
Drawer Type:	Not Applicable
No of Shelves:	0
Hinge Type:	95 Degree Clip-On Soft Close
Hinge Included:	Yes
Adjustable Legs:	No
Fixings Included:	Yes
Handle Style:	Modern
Waste Shroud:	No
Handle Included:	Yes
Handle Type:	Knob

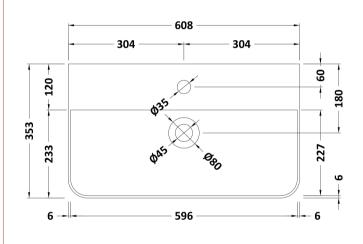
TECHNICAL DATA SHEET

ROXOR

Sales Code: RC004

Description: 600 Thin Edge Basin 1Th (Radius Corners)







Product Dime	nsions	
Height (mm):	135	
Width (mm):	605	
Depth (mm):	355	
Nett Weight (kg)	10.5	
Packaging Dir	nensions	
Height (mm):	415	
Width (mm):	640	
Depth (mm):	210	
Gross Weight (kg	i): 11	
Packaging Dat	ta	
Box Colour:	Brown Cardboard Box - Printed	
Box Qty:	1	
Label Size:	130 x 95	
Label Colour:	Not Applicable	
Label Qty:	0	
Outer Box Dir	nensions (If Applicable)	
Height (mm):		
Width (mm):		
Depth (mm):		
Gross Weight (kg	():	
Barcode:	5056211853404	
Product Detai	ls	
Country of Origin	n: China	
Fitting Instruction	1: No	
Certification: CE		
Product Material:	Vitreous China	
Fixing Supplied:	No	
Pans/Bidets:	Trap Style: Not Applicable Includes Seat: Not Applicable	
Seats:	Seat Type: Not Applicable Material: Not Applicable	
Seats:	Seat Type: Not Applicable Material: Not Applicable Function: Not Applicable Hinge Type: Not Applicable	
	Hinge Material: Not Applicable	
	Thige Material. Not Applicable	
Cisterns:	Operating Type: Not Applicable Fittings: Not Applicable	
	Lever Type: Not Applicable	
Basins:	Tap Hole: One Taphole Chain Stay Hole: No	
	Template: Not Required Waste Type Req: Slotted	
	Overflow Inc: Yes Overflow Cover: Yes	