

Close Coupled Doc M toilet pack with steel concealed fixing grab rails



Product details

Warranty: See individual products

Max rated load: See individual products

Doc M compliant: Yes

Suitable for wet areas: No

Features

- Complies with Part M of the Building Regulations
- WRAS approved inlet valve and syphon
- Concealed fixing grab rails
- Optional TMV3 valve (DM700K)
- Optional Doc M push button (DCMMPBC/**)
- Optional lockable cistern (LC)
- Universal suitable for left or right handed transfer
- Simple one box solution

Finish options



RAL 5011



Dark grey RAL 7016



Grey RAL 7005



White RAL 9016

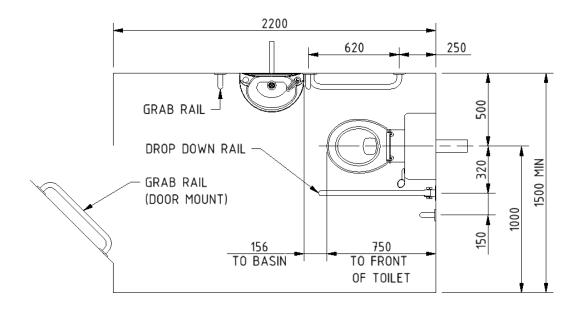
Product code
DM200KC/**
DM200KC/LC/**
DM700K/**
DM700K/LC/**
DCMMPBC/**

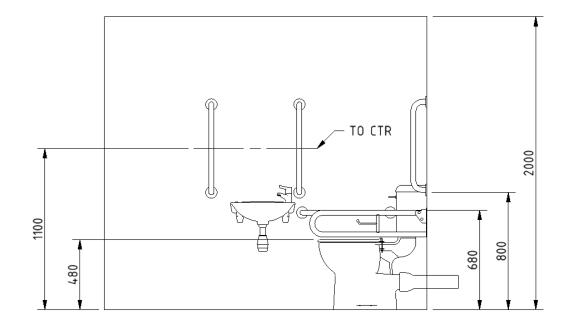
Replace ** with finish option code above e.g., DM200KC/DB

Disclaimer

Pack contents

- 5 x 600mm coated steel grab rails with exposed fixings
- 1 x 800mm coated steel hinged support rail with toilet roll holder
- 1 x Close coupled box rim Doc M pan
- 1 x Close coupled cistern (optional lockable lid)
- 1 x Close coupled cistern fittings and Doc M spatula lever (optional Doc M push button DCMMPBC/** only)
- 1 x Ring only toilet seat
- 1 x Two tap hole basin
- 1 x Sequential basin mixer tap
- 1 x Tap hole stopper
- 1 x Basin waste
- 1 x TMV3 Valve (DM700K/** only)







Close coupled box rim Doc M pan



Product details

Warranty: Lifetime

Max rated load: n/a

Doc M compliant: Yes

Suitable for wet areas: Yes

Features

- Extended projection to aid compliance with Part M of the Building Regulations.
- UKCA and CE compliant
- Comfort height to allow easier side transfer from wheelchair

Finish options



White RAL 9016

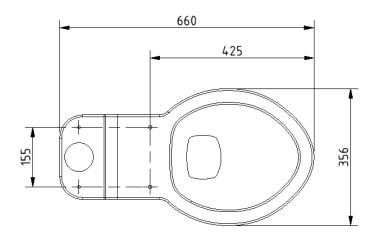
Product description

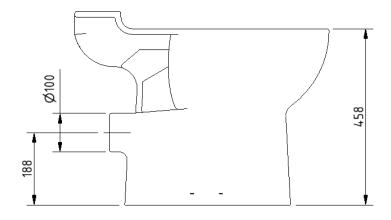
Product code

Close coupled box rim Doc M pan, white

B-BWPANCC2-1

Disclaimer







Close coupled cistern for box rim pan



Product details

Warranty: Lifetime

Max rated load: n/a

Doc M compliant: Yes

Suitable for wet areas: Yes

Features

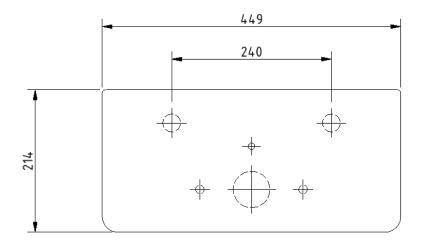
- Complies with Part M of the Building Regulations
- UKCA & CE compliant
- Suitable for front lever
- Bottom inlet
- Universal either left or right handed
- Lockable lid option

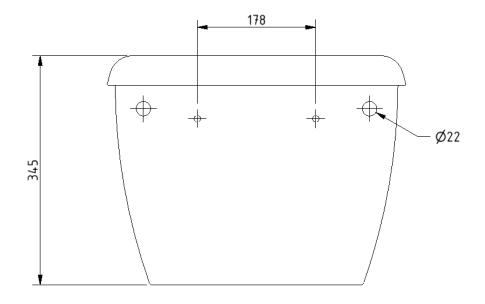
Finish options



Product description	Product code
Close coupled cistern for box rim pan	NY01-SW-11090-WH
Close coupled cistern with lockable lid for box rim pan	NY01-SW-11099-WH

Disclaimer







Toilet seat, ring only, stainless steel pillar hinge



Product details

Warranty: 2 years

Max rated load: 150 kg

Doc M compliant: Yes

Suitable for wet areas: Yes

Features

- Complies with Part M of the Building Regulations
- Anti-bacterial, strong and durable Duroplast seat
- Ergonomic and comfortable shape
- Stainless steel hinge
- Adjustable locating buffers
- Fits close coupled, low level, back to wall and wall hung pans

Finish options



White RAL 9016



Dark blue RAL 5011



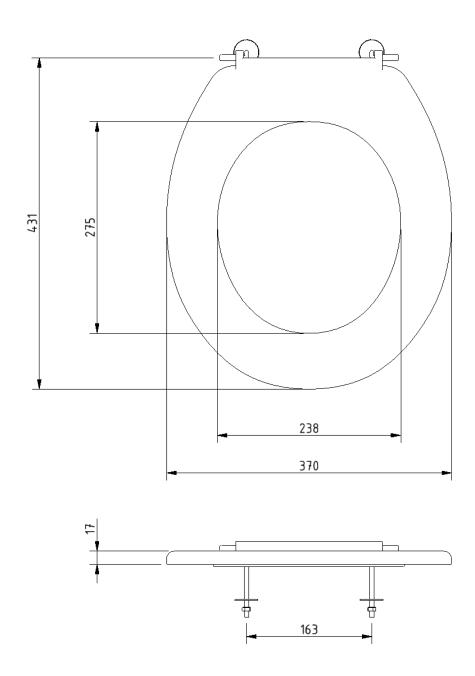
Dark grey RAL 7016



Grey RAL 7005

Product description	Product code
Toilet seat, ring only, stainless steel pillar hinge, dark blue (RAL 5011)	260015/DB
Toilet seat, ring only, stainless steel pillar hinge, dark grey (RAL 7016)	260015/DG
Toilet seat, ring only, stainless steel pillar hinge, grey (RAL 7005)	260015/GY
Toilet seat, ring only, stainless steel pillar hinge, white (RAL 9016)	260015/WH

Disclaimer





Compact Doc M basin



Product details

Warranty: Lifetime

Max rated load: n/a

Doc M compliant: Yes

Suitable for wet areas: Yes

Features

- Two tap holes for left or right handed configuration
- Compact design to maximise space for a wheelchair user
- Complies with Part M of the Building Regulations
- No overflow

Does not come with wall fixings (P-000248-X00X)

Finish options



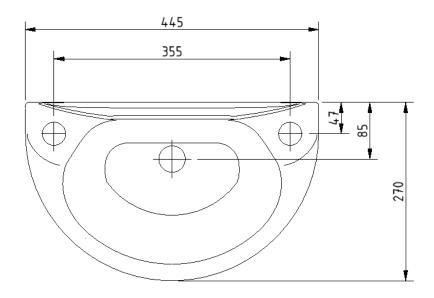
RAL 9016

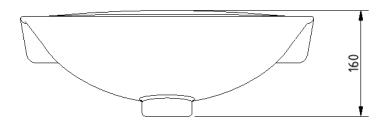
Product description Product code

Compact Doc M basin, two tap holes, no overflow, white

NY01-SW-00120-WH

Disclaimer







Polished chrome sequential basin mixer tap



Product details

Warranty: 2 years

Max rated load: n/a

Doc M compliant: Yes

Suitable for wet areas: Yes

Features

- WRAS approved
- Easy operation for users with limited dexterity
- Cold start

Finish options



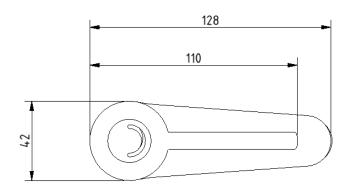
Product description Product code

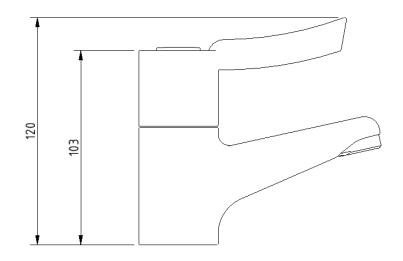
Sequential basin mixer tap, polished chrome

BPLMON

Disclaimer









Basin hanging brackets



Product details

Warranty: 2 years

Max rated load: n/a

Doc M compliant: n/a

Suitable for wet areas: No

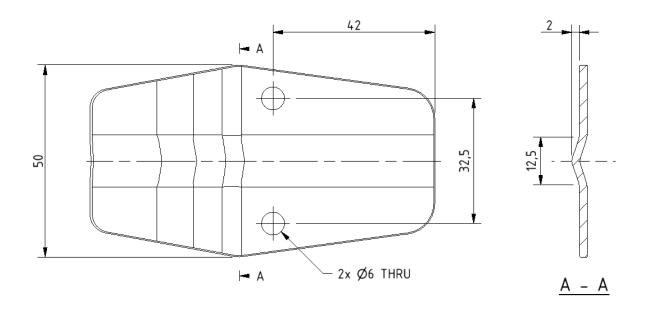
Features

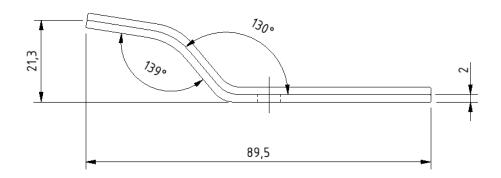
 Basin hanging brackets for compact Doc M basin (NY01-SW-00120-WH)

Strong steel construction

Product description	Product code
Basin hanging brackets	P-000248-X00X

Disclaimer







Round flange steel grab rail with concealed fixings, 35mm diameter tube



Product details

Warranty: 2 years
Max rated load: 200 kg
Doc M compliant: Yes

Suitable for wet areas: No

Features

- Complies with Part M of the Building Regulations
- Robust steel construction
- Durable epoxy polyester coated finish
- Concealed fixing grab rails

Finish options



White RAL 9016



Dark blue RAL 5011



Dark grey RAL 7016

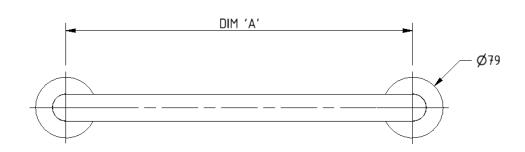


Grey RAL 7005

Product description	Product code
Round flange grab rail, steel, concealed fixings, 35mm diameter, 300mm	G1235C/**
Round flange grab rail, steel, concealed fixings, 35mm diameter, 450mm	G1835C/**
Round flange grab rail, steel, concealed fixings, 35mm diameter, 600mm	G2435C/**
Round flange grab rail, steel, concealed fixings, 35mm diameter, 900mm	G3635C/**

Replace ** with finish option code above e.g., G2435C/DB

Disclaimer





PRODUCT CODE	G1235C/**	G1835C/**	G2435C/**	G3635C/**
DIM 'A'	300	450	600	900



Lift and lock steel hinged support rail with toilet roll holder



Product details

Warranty: 2 years

Max rated load: 115 kg

Doc M compliant: Yes (800mm variant only)

Suitable for wet areas: No

Features

- Lift and lock folding mechanism
- Integral toilet roll holder
- Robust steel construction
- Durable epoxy polyester coating
- Complies with Part M of the Building Regulations (800mm variant only)

Finish options



White RAL 9016



Dark blue RAL 5011



Dark grey RAL 7016



Grey RAL 7005

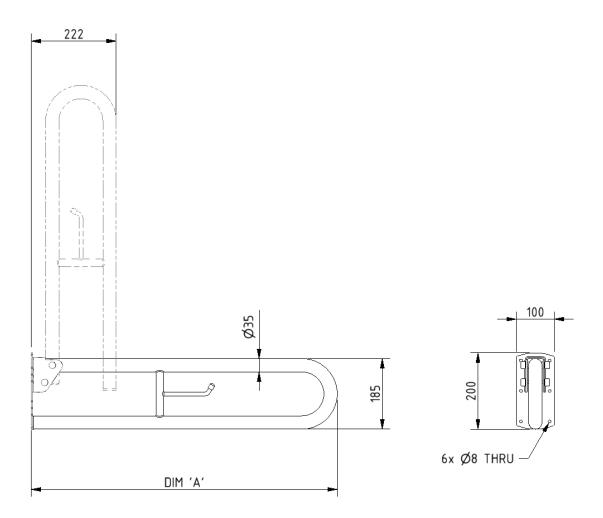
Product description	Product code
---------------------	--------------

Trombone lift and lock hinged support rail, steel, toilet roll holder, 550mm 112055/**

Trombone lift and lock hinged support rail, steel, toilet roll holder, 800mm DDGR-B/**

Replace ** with finish option code above e.g., DDGR-B/DB

Disclaimer



PRODUCT CODE	112055/**	DDGR-B/**
DIM 'A'	550	800



TMV3 inline thermostatic mixing valve



Product details

Warranty: 2 years

Max rated load: n/a

Doc M compliant: Yes

Suitable for wet areas: Yes

Features

- TMV3 approved
- WRAS approved
- Complies with Part M of the Building Regulations
- Building Regulations Part G compliant
- Highly resistant to scaling
- Anti-tamper proof head

Finish options



Polished chrome

Product description

Product code

TMV3 inline thermostatic mixing valve - 15mm

BPLTMV

Disclaimer

