Low level Doc M toilet pack with steel concealed fixing grab rails



Product details

ndividual products
ndividual products

Features

- Complies with Part M of the Building Regulations
- WRAS approved inlet valve and syphon
- Concealed Fixing Grab Rails
- Optional TMV3 Valve (DM315/** & DM315/LC/**)
- Universal suitable for left or right handed transfer
- Simple one box solution

G۱

Grey

RAL 7005

Finish options



Product description	Product code
Low level Doc M toilet pack, steel, concealed fixings	DM215KC/**
Low level Doc M toilet pack, steel, concealed fixings, TMV3 valve	DM315KC/**
Low level Doc M toilet pack, lockable cistern lid, steel, concealed fixings	DM215KC/LC/**
Low level Doc M toilet pack, lockable cistern lid, steel, concealed fixings, TMV3 valve	DM315K/LC/**

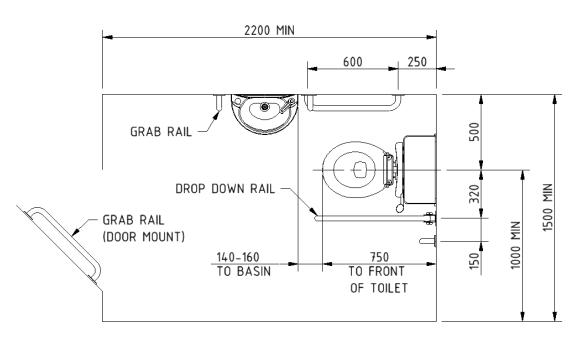
Replace ** with finish option code above e.g., DM215KC/DB

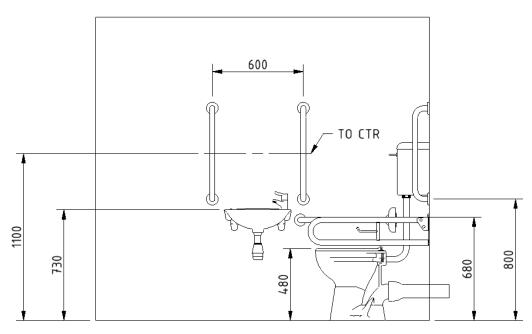
Disclaimer

Pack contents

- 5 x 600mm coated steel grab rails with concealed fixings
- 1 x 800mm coated steel hinged support rail with toilet roll holder
- 1 x 270mm coated steel back rest rail and pad with concealed fixings
- 1 x Low level box rim Doc M pan
- 1 x Low level cistern with fittings, flush pipe, and Doc M spatula lever (Optional lockable lid DMx15/LC/**)
- 1 x Ring only toilet seat
- 1 x Two tap hole basin
- 1 x Sequential basin mixer tap
- 1 x Tap hole stopper
- 1 x Basin waste
- 1 x TMV3 Valve (DM315/** & DM315/LC/** only)

Dimensions (mm)





Low level box rim Doc M pan



Product details			
Warranty:	Lifetime		
Max rated load:	n/a		
Doc M compliant:	Yes		
Suitable for wet areas:	Yes		

Features

- Complies with Part M of the Building Regulations
- UKCA and CE compliant
- Comfort height to allow easier side transfer from wheelchair

Finish options



White RAL 9016

Product description

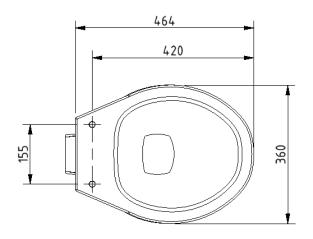
Low level box rim Doc M pan, white

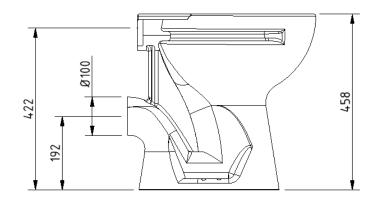
Product code

B-BWPANLL-1

Disclaimer

Dimensions (mm)





Low level cistern for box rim pan



Product details			
Warranty:	Lifetime		
Max rated load:	n/a		
Doc M compliant:	Yes		

Suitable for wet areas: Yes

Features

- Complies with Part M of the Building Regulations
- UKCA & CE compliant
- Suitable for front lever
- Bottom inlet
- Universal either left or right handed
- Lockable lid option

Finish options



White RAL 9016

Product description

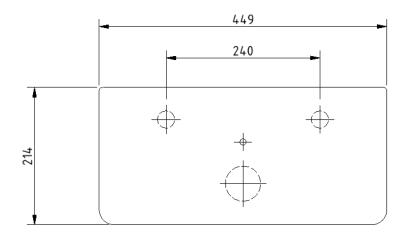
Low level cistern for box rim pan Low level cistern with lockable lid for box rim pan

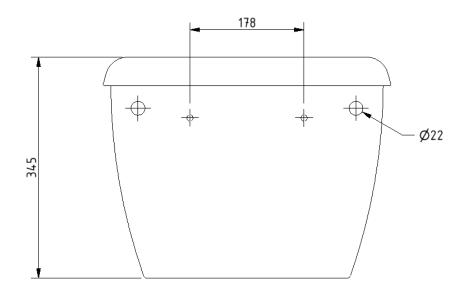
Product code

NY01-SW-21090-WH NY01-SW-21099-WH

Disclaimer

Dimensions (mm)





Toilet seat, ring only, stainless steel pillar hinge



Product details			
Warranty:	2 years		
Max rated load:	150 kg		
Doc M compliant:	Yes		
Suitable for wet areas:	Yes		

Features

- Complies with Part M of the Building Regulations •
- Anti-bacterial, strong and durable Duroplast seat •
- Ergonomic and comfortable shape •
- Stainless steel hinge
- Adjustable locating buffers
- Fits close coupled, low level, back to wall and wall hung pans

Finish options



DB Dark blue RAL 5011

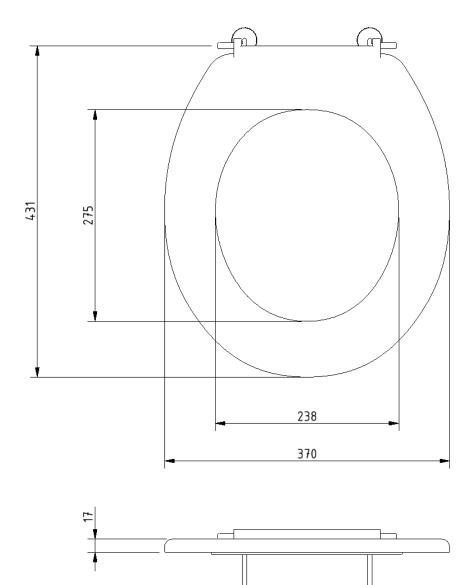




Product description	Product code
Toilet seat, ring only, stainless steel pillar hinge, dark blue (RAL 5011)	260015/DB
Toilet seat, ring only, stainless steel pillar hinge, dark grey (RAL 7016)	260015/DG
Toilet seat, ring only, stainless steel pillar hinge, grey (RAL 7005)	260015/GY
Toilet seat, ring only, stainless steel pillar hinge, white (RAL 9016)	260015/WH

Disclaimer

Dimensions (mm)



쎰

163



Compact Doc M basin



Product details

Warranty:	Lifetime
Max rated load:	n/a
Doc M compliant:	Yes
Suitable for wet areas:	Yes

Features

- Two tap holes for left or right handed configuration
- Compact design to maximise space for a wheelchair user
- Complies with Part M of the Building Regulations
- No overflow

Does not come with wall fixings (P-000248-X00X)

Finish options



White RAL 9016

Product description

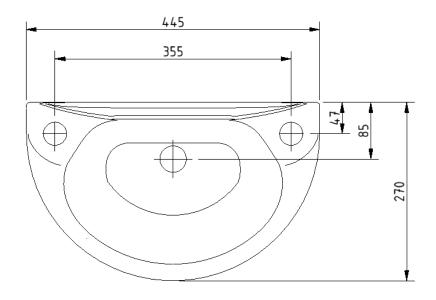
Compact Doc M basin, two tap holes, no overflow, white

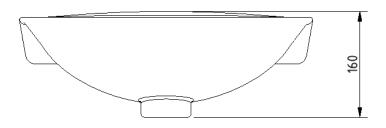
Product code

NY01-SW-00120-WH

Disclaimer

Dimensions (mm)





Polished chrome sequential basin mixer tap



Product details

Warranty:	2 years
Max rated load:	n/a
Doc M compliant:	Yes
Suitable for wet areas:	Yes

Features

- WRAS approved
- Easy operation for users with limited dexterity
- Cold start

Finish options



Product description

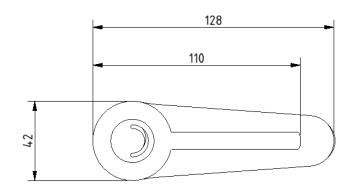
Sequential basin mixer tap, polished chrome

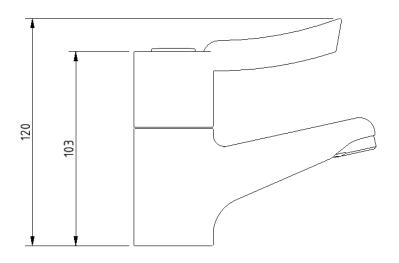
Product code

BPLMON

Disclaimer

Dimensions (mm)





Round flange steel grab rail with concealed fixings, 35mm diameter tube



Product details

Warranty:	2 years
Max rated load:	200 kg
Doc M compliant:	Yes
Suitable for wet areas:	No

Features

- Complies with Part M of the Building Regulations
- Robust steel construction
- Durable epoxy polyester coated finish
- Concealed fixing grab rails

Finish options



DB Dark blue RAL 5011



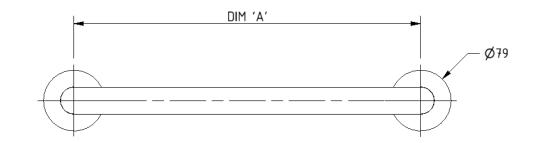
GY Grey RAL 7005


Product description	Product code
Round flange grab rail, steel, concealed fixings, 35mm diameter, 300mm	G1235C/**
Round flange grab rail, steel, concealed fixings, 35mm diameter, 450mm	G1835C/**
Round flange grab rail, steel, concealed fixings, 35mm diameter, 600mm	G2435C/**
Round flange grab rail, steel, concealed fixings, 35mm diameter, 900mm	G3635C/**

Replace ** with finish option code above e.g., G2435C/DB

Disclaimer

Dimensions (mm)





PRODUCT CODE	G1235C/**	G1835C/**	G2435C/**	G3635C/**
DIM 'A'	300	450	600	900

Lift and lock steel hinged support rail with toilet roll holder



Product details

Warranty:	2 years
Max rated load:	115 kg
Doc M compliant:	Yes (800mm variant only)
Suitable for wet areas:	No

Features

- Lift and lock folding mechanism
- Integral toilet roll holder
- Robust steel construction
- Durable epoxy polyester coating
- Complies with Part M of the Building Regulations (800mm variant only)

Finish options



DB Dark blue RAL 5011



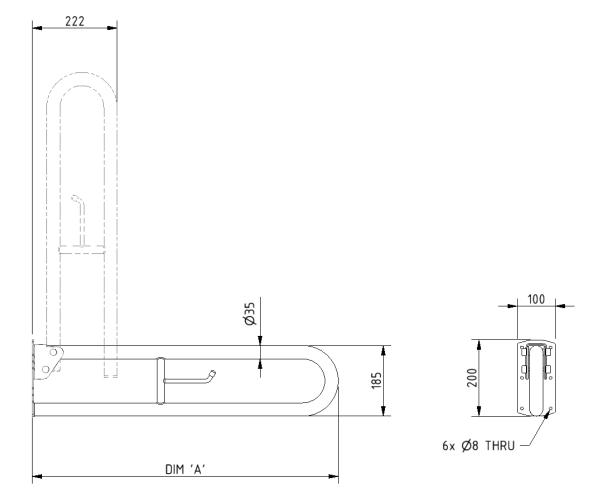


Product description	Product code
Trombone lift and lock hinged support rail, steel, toilet roll holder, 550mm	112055/**
Trombone lift and lock hinged support rail, steel, toilet roll holder, 800mm	DDGR-B/**

Replace ** with finish option code above e.g., DDGR-B/DB

Disclaimer

Dimensions (mm)



PRODUCT CODE	112055/**	DDGR-B/**
DIM 'A'	550	800

Steel back rest rail with concealed fixings and white pad, 270mm projection



Product details

Warranty:	2 years
Max rated load:	n/a
Doc M compliant:	Yes
Suitable for wet areas:	No

Features

- Complies with Part M of the Building Regulations
- Robust steel construction
- Durable wipe clean closed cell polyurethane pad for cleanliness and comfort
- Saddle clips for fixing pad to rail
- Concealed fixings

Finish options





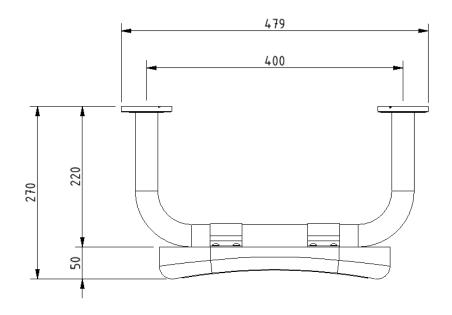


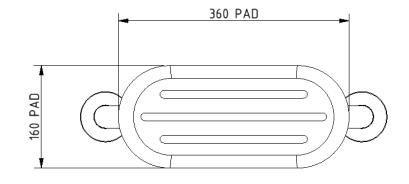


Product descriptionProduct codeBack rest rail with white pad, steel, 270mm projection, concealed fixings, white (RAL 9016)BR-270C/WHBack rest rail with white pad, steel, 270mm projection, concealed fixings, dark blue (RAL 5011)BR-270C/DBBack rest rail with white pad, steel, 270mm projection, concealed fixings, dark grey (RAL 7016)BR-270C/DGBack rest rail with white pad, steel, 270mm projection, concealed fixings, grey (RAL 7005)BR-270C/DG

Disclaimer

Dimensions (mm)





TMV3 inline thermostatic mixing valve



Product details

Warranty:	2 years
Max rated load:	n/a
Doc M compliant:	Yes
Suitable for wet areas:	Yes

Features

- TMV3 approved
- WRAS approved
- Complies with Part M of the Building Regulations
- Building Regulations Part G compliant
- Highly resistant to scaling
- Anti-tamper proof head

Finish options



Polished chrome

Product description

TMV3 inline thermostatic mixing valve - 15mm

Product code

BPLTMV

Disclaimer

Dimensions (mm)

