Rail only Doc M toilet pack with concealed fixing stainless steel grab rails and back rest

			Product details		
			Warranty:	See individual pro	oducts
			Max rated load:	See individual pro	
			Doc M compliant:	Yes	
			Suitable for wet areas:	Yes	
/// PA					
000	110		Features		
				inged rail	ng Regulations b rails and back rest
Finish options					
WH White RAL 9016	DB Dark blue RAL 5011	DG Dark grey RAL 7016	GY Grey RAL 7005	Satin Stainless Steel	SP Polished Stainless Steel
Product description	on			Product co	de
Rail only Doc M toilet pack, stainless steel, concealed fixings, back rest rail 230006/**					
Replace ** with finish option code above e.g., 230006/DB					
Pack contents					
• 4 x 600mm	stainless steel grab rai	ls with concealed fi	xings		

- 4 x 600mm stainless steel grab rails with concealed fixings
- 1 x 450mm stainless steel grab rail with concealed fixings
- 1 x 800mm stainless steel hinged support rail
- 1 x 270mm stainless steel back rest rail and pad with concealed fixing

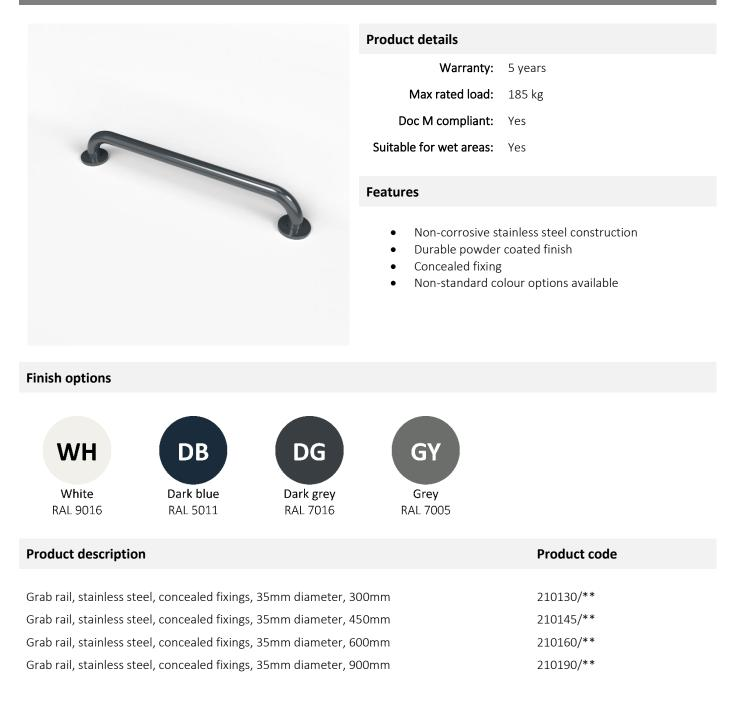
Disclaimer



Dimensions (mm)

See individual products

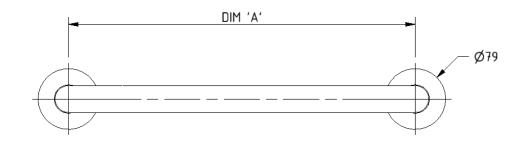
Stainless steel grab rail with concealed fixings, 35mm diameter tube




Replace ** with finish option code above e.g., 210160/DB

Disclaimer

Dimensions (mm)





PRODUCT CODE	210130/**	210145/**	210160/**	210190/**
DIM 'A'	300	450	600	900

Stainless steel lift and lock hinged support rail



Product	details
Product	uetans

Warranty:	5 years
Max rated load:	135 kg
Doc M compliant:	Yes
Suitable for wet areas:	Yes

Features

- Complies with Part M of the Building Regulations
- Lift and lock folding mechanism
- Non-corrosive stainless steel construction
- Toilet roll holder (optional)

Finish options



DB Dark blue RAL 5011



rey 016



SS Satin

Stainless Steel



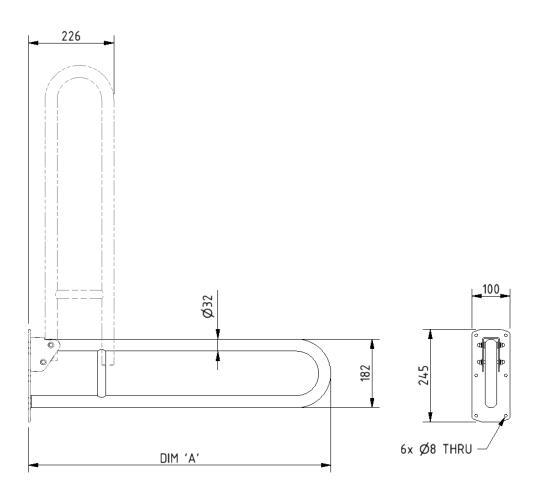
Polished Stainless Steel

Product description	Product code
Hinged lift and lock support rail, stainless steel, 650mm	211865/**
Hinged lift and lock support rail, stainless steel, 800mm,	211880/**

Replace ** with finish option code above e.g., 211880/DB

Disclaimer

Dimensions (mm)



PRODUCT CODE	211865/**	211880/**
DIM 'A'	650	800

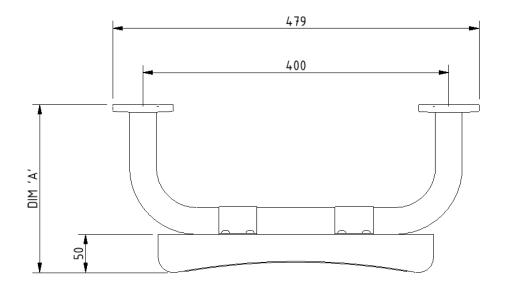
Stainless steel back rest rail with concealed fixings and white pad

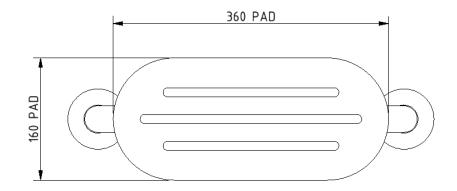
			Product details		
		Warranty:	5 years		
		Max rated load:	n/a		
		Doc M compliant:	Yes		
	Suitable for wet areas:	Yes			
	Features				
		 Complies with Part M of the Building Regulations Non-corrosive stainless steel construction Durable wipe clean polyurethane pad Closed cell polyurethane construction for maximum hygiene and comfort Saddle clips for fixing pad to rail 			
Finish options					
WH White RAL 9016	Dark blue RAL 5011	DG Dark grey RAL 7016	GY Grey RAL 7005	Satin Stainless Steel	SP Polished Stainless Steel
Product descriptio	n			Product co	de
Back rest rail with white pad, stainless steel, 220mm projection, concealed fixings Back rest rail with white pad, stainless steel, 270mm projection, concealed fixings			-	BR-220SC/** BR-270SC/**	

Replace ** with finish option code above e.g., BR-220SC/DB

Disclaimer

Dimensions (mm)





PRODUCT CODE	BR-220SC/**	BR-270SC/**
DIM 'A'	220	270