

Doc M rail only pack with exposed fixing steel grab rails and back rest



Product details

Warranty: See individual products

Max rated load: See individual products

Doc M compliant:

Suitable for wet areas: No

Features

- Complies with Part M of the Building Regulations
- Simple one box solution

Finish options



White RAL 9016



Dark blue **RAL 5011**



Dark grey **RAL 7016**



Grev **RAL 7005**

Product description Product code

Rail only Doc M toilet pack, steel, exposed fixings, back rest rail

BLLDMT-0/**

Replace ** with finish option code above e.g., BLLDMT-0/DB

Pack contents

- 5 x 600mm coated steel grab rails with exposed fixings
- 1 x 800mm coated steel hinged support rail with toilet roll holder
- 1 x 270mm coated steel back rest rail and pad with exposed fixing

Disclaimer

NYMAS Group makes every effort to ensure that the information provided on this data sheet is correct. However, we cannot guarantee this, and accept no liability for any information or advice given on this data sheet.



Dimensions (mm)

See individual products



Round flange steel grab rail with exposed fixings, 35mm diameter tube



Product details

Warranty: 2 years

Max rated load: 200 kg

Doc M compliant: Yes

Suitable for wet areas: No

Features

- Complies with Part M of the Building Regulations
- Robust steel construction
- Durable epoxy polyester coated finish

Finish options



White RAL 9016



Dark blue RAL 5011



Dark grey RAL 7016



Grey RAL 7005

Product description	Product code
Round flange grab rail, steel, exposed fixings, 35mm diameter, 305mm	GR-12/35/**
Round flange grab rail, steel, exposed fixings, 35mm diameter, 455mm	GR-18/35/**
Round flange grab rail, steel, exposed fixings, 35mm diameter, 610mm	GR-24/35/**
Round flange grab rail, steel, exposed fixings, 35mm diameter, 900mm	GR-36/35/**

Replace ** with finish option code above e.g., GR-18/35/DB

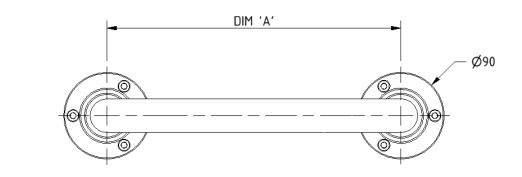
Note: GR-12/35 is only available in WH finish

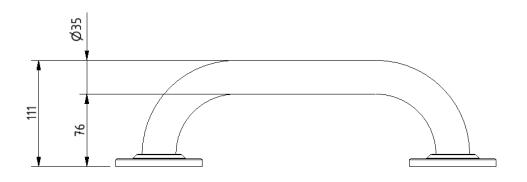
Disclaimer

NYMAS Group makes every effort to ensure that the information provided on this data sheet is correct. However, we cannot guarantee this, and accept no liability for any information or advice given on this data sheet.

NYMA PRO

Dimensions (mm)





PRODUCT CODE	GR-12/35/**	GR-18/35/**	GR-24/35/**	GR-36/35/**
DIM 'A'	305	455	610	900



Lift and lock steel hinged support rail with toilet roll holder



Product details

Warranty: 2 years

Max rated load: 115 kg

Doc M compliant: Yes (800mm variant only)

Suitable for wet areas: No

Features

- Lift and lock folding mechanism
- Integral toilet roll holder
- Robust steel construction
- Durable epoxy polyester coating
- Complies with Part M of the Building Regulations (800mm variant only)

Finish options



White RAL 9016



Dark blue RAL 5011



Dark grey RAL 7016



Grey RAL 7005

Product description	Product code
---------------------	--------------

Trombone lift and lock hinged support rail, steel, toilet roll holder, 550mm 112055/**

Trombone lift and lock hinged support rail, steel, toilet roll holder, 800mm DDGR-B/**

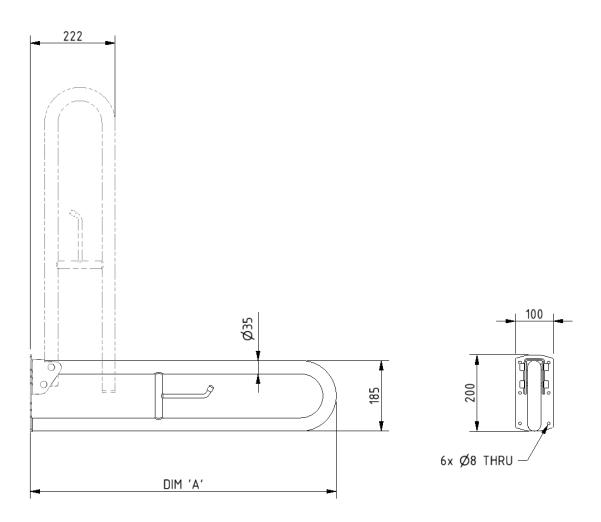
Replace ** with finish option code above e.g., DDGR-B/DB

Disclaimer

NYMAS Group makes every effort to ensure that the information provided on this data sheet is correct. However, we cannot guarantee this, and accept no liability for any information or advice given on this data sheet.

NYMA PRO

Dimensions (mm)



PRODUCT CODE	112055/**	DDGR-B/**
DIM 'A'	550	800



Steel back rest with white pad, 270mm projection



Product details

Warranty: 2 years

Max rated load: n/a

Doc M compliant: Yes

Suitable for wet areas: No

Features

- Complies with Part M of the Building Regulations
- Robust steel construction
- Durable wipe clean polyurethane pad
- Closed cell polyurethane construction for maximum hygiene and comfort
- Saddle clips for fixing pad to rail

Finish options



White RAL 9016



Dark blue RAL 5011



Dark grey RAL 7016



Grey RAL 7005

Product description Product code

Back rest rail with white pad, steel, 270mm projection, exposed fixings, dark blue (RAL 5011) BR-270/DB

Back rest rail with white pad, steel, 270mm projection, exposed fixings, dark grey (RAL 7016) BR-270/DG

Back rest rail with white pad, steel, 270mm projection, exposed fixings, grey (RAL 7005) BR-270/GY

Back rest rail with white pad, steel, 270mm projection, exposed fixings, white (RAL 9016) BR-270/WH

Disclaimer

NYMAS Group makes every effort to ensure that the information provided on this data sheet is correct. However, we cannot guarantee this, and accept no liability for any information or advice given on this data sheet.

NYMA PRO

Dimensions (mm)

