#### Luxury wall hung Doc M toilet pack



#### **Product details**

Warranty:	See individual products
Max rated load:	See individual products
Doc M compliant:	Yes
Suitable for wet areas:	Yes

#### Features

- Complies with Part M of the Building Regulations
- WRAS approved inlet valve and syphon
- Concealed fixing stainless steel grab rails
- Universal suitable for left or right handed transfer
- Simple one box solution

#### **Finish options**





Satin Stainless Steel



## Product description

Luxury wall hung Doc M toilet pack Luxury back to wall Doc M toilet pack, TMV3 valve Luxury back to wall Doc M toilet pack, TMV3 tap Product code

NY03-DM-41000-\*\* NY03-DM-41100-\*\* NY03-DM-41200-\*\*

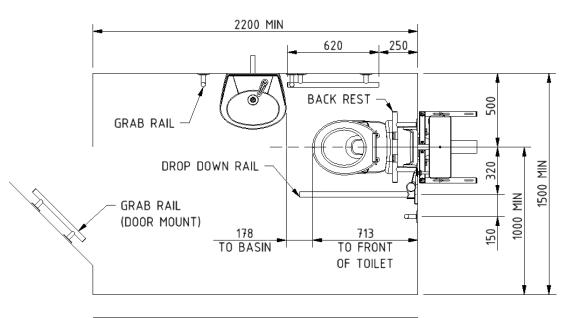
Replace \*\* with finish option code above e.g., NY03-DM-41000-MB

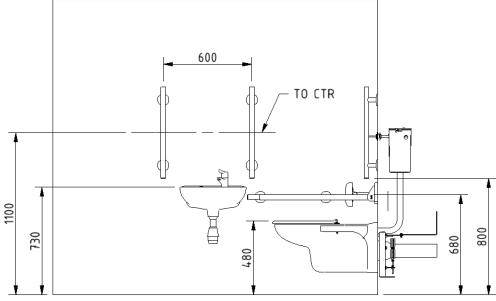
#### Disclaimer

#### Pack contents

- 4 x 600mm stainless steel luxury grab rails with concealed fixings
- 1 x 450mm stainless steel luxury grab rail with concealed fixings
- 1 x 800mm stainless steel contemporary hinged support rail with concealed fixings
- 1 x 220mm stainless steel luxury back rest rail and pad with concealed fixings
- 1 x Wall hung box rim Doc M pan
- 1 x Floor mounting frame for wall hung pan
- 1 x Concealed cistern with fittings, flush pipe, and Doc M concealed cistern spatula lever
- 1 x Ring only toilet seat
- 1 x Two tap hole basin
- 1 x Sequential basin mixer tap (optional TMV3 tap NY03-DM-41200 only)
- 1 x Tap hole stopper
- 1 x Basin waste
- 1 x TMV3 Valve (NY03-DM-41100 only)

#### Dimensions (mm)





#### Luxury straight stainless steel grab rail with concealed fixings



#### **Product details**

Warranty:	5 years
Max rated load:	200 kg
Doc M compliant:	Yes
Suitable for wet areas:	Yes

#### Features

- High quality stainless steel construction
- Concealed fixings
- Stylish T-bar design
- Complies with Part M of the Building Regulations

Product code

#### **Finish options**



Satin Stainless Steel

**SP** Polished

Stainless Steel



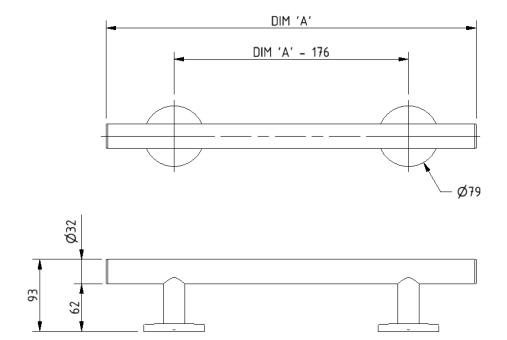
## Product description

Luxury grab rail, straight, stainless steel, concealed fixings, 355mm	311435/**
Luxury grab rail, straight, stainless steel, concealed fixings, 480mm	311448/**
Luxury grab rail, straight, stainless steel, concealed fixings, 620mm	311462/**
Luxury grab rail, straight, stainless steel, concealed fixings, 900mm	311490/**

Replace \*\* with finish option code above e.g., 311435/SP

#### Disclaimer

## Dimensions (mm)



PRODUCT CODE	311435/**	311448/**	311462/**	311490/**
DIM 'A'	355	480	620	900

Contemporary stainless steel single arm friction hinged rail with concealed fixing



#### **Product details**

Warranty:	5 years
Max rated load:	90 kg
Doc M compliant:	Yes
Suitable for wet areas:	Yes

#### Features

- Contemporary single arm design
- Premium friction folding mechanism
- High quality stainless steel construction
- Complies with Part M of the Building Regulations

#### **Finish options**



Satin Stainless Steel

Polished Stainless Steel



#### **Product description**

Contemporary single arm friction rail, stainless steel, concealed fixings

310480C/\*\*


Product code


Disclaimer

NYMAS Group makes every effort to ensure that the information provided on this data sheet is correct. However, we cannot guarantee this, and accept no liability for any information or advice given on this data sheet.

Replace \*\* with finish option code above e.g., 310480C/SP

Dimensions (mm)





#### Luxury stainless steel back rest rail and pad with concealed fixings



Product details	
Warranty:	5 years
Max rated load:	n/a
Doc M compliant:	Yes
Suitable for wet areas:	Yes

#### Features

- Durable wipe clean polyurethane pad
- Non-corrosive stainless steel construction
- Saddle clips for fixing pad to rail
- Complies with Part M of the Building Regulations
- Stylish T-Bar design

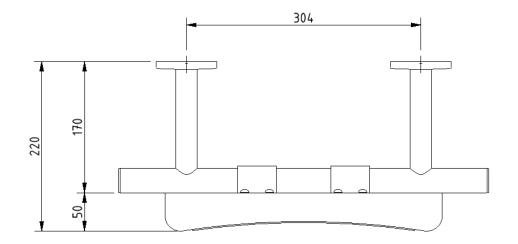
#### **Finish options**

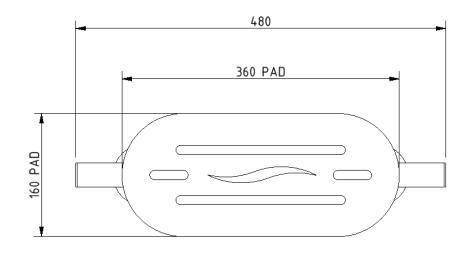


Product description	Product code
Luxury back rest rail, including pad, stainless steel, concealed fixings, overall projection 220mm, matt black	311300/MB
Luxury back rest rail, including pad, stainless steel, concealed fixings, overall projection 220mm, polished	311300/SP
Luxury back rest rail, including pad, stainless steel, concealed fixings, overall projection 220mm, satin	311300/SS

#### Disclaimer

## Dimensions (mm)





#### Wall hung Doc M pan



Product details	Prod	uct	deta	ils
-----------------	------	-----	------	-----

Warranty:	5 years
Max rated load:	n/a
Doc M compliant:	Yes
Suitable for wet areas:	Yes

#### Features

- Extended projection to aid compliance with Part M of the Building Regulations
- UKCA and CE compliant
- Contemporary feel

For 750mm projection, wall should be built out by 50mm

#### **Finish options**



RAL 9016

#### **Product description**

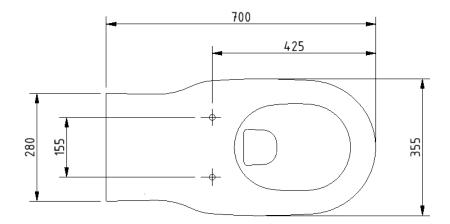
Wall hung Doc M pan, 700mm projection, no fixings, white

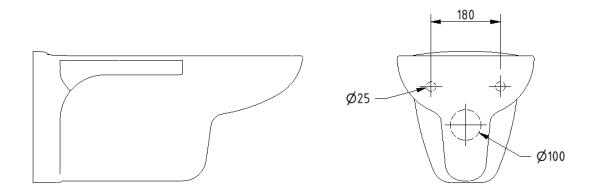
Product code

PANWH70

#### Disclaimer

## Dimensions (mm)





Toilet seat, ring only, stainless steel pillar hinge



Product details	
Warranty:	2 years
Max rated load:	150 kg
Doc M compliant:	Yes
Suitable for wet areas:	Yes

#### **Features**

- Complies with Part M of the Building Regulations •
- Anti-bacterial, strong and durable Duroplast seat •
- Ergonomic and comfortable shape •
- Stainless steel hinge
- Adjustable locating buffers
- Fits close coupled, low level, back to wall and wall hung pans

**Finish options** 



DB Dark blue RAL 5011

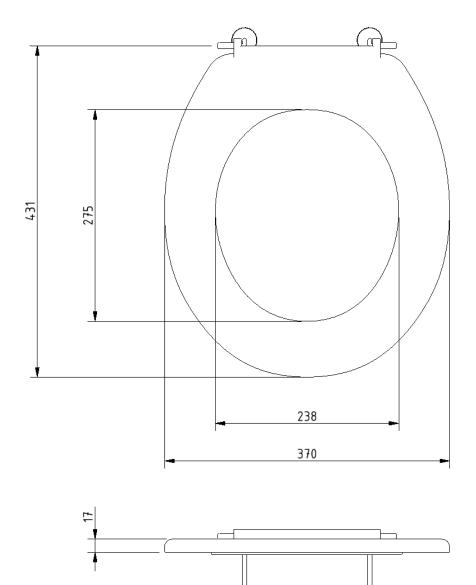




Product description	Product code
Toilet seat, ring only, stainless steel pillar hinge, dark blue (RAL 5011)	260015/DB
Toilet seat, ring only, stainless steel pillar hinge, dark grey (RAL 7016)	260015/DG
Toilet seat, ring only, stainless steel pillar hinge, grey (RAL 7005)	260015/GY
Toilet seat, ring only, stainless steel pillar hinge, white (RAL 9016)	260015/WH

#### Disclaimer

## Dimensions (mm)



쎰

163



Concealed cistern spatula lever



Product details	
Warranty:	2 years
Max rated load:	n/a
Doc M compliant:	Yes
Suitable for wet areas:	Yes

#### Features

- Complies with Part M of the Building Regulations
- Easy operation for users with limited dexterity
- For use with concealed cisterns

#### **Finish options**



Polished chrome

#### **Product description**

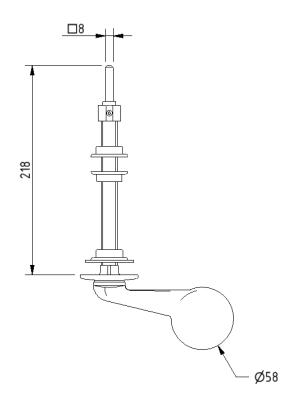
Concealed cistern spatula lever, 215mm spindle, polished chrome

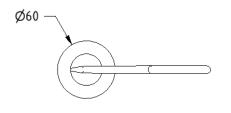
Product code

P-000243-X00X

#### Disclaimer

## Dimensions (mm)





Concealed cistern and fittings



#### **Product details**

Warranty:	2 years
Max rated load:	N/A
Doc M compliant:	N/A
Suitable for wet areas:	Yes

#### Features

- WRAS approved syphon
- WRAS approved inlet valve
- Top access
- 6 litre flush
- Internal / external overflow warning
- High density polystyrene construction

Does not come with flush lever or flush pipe

## Product description

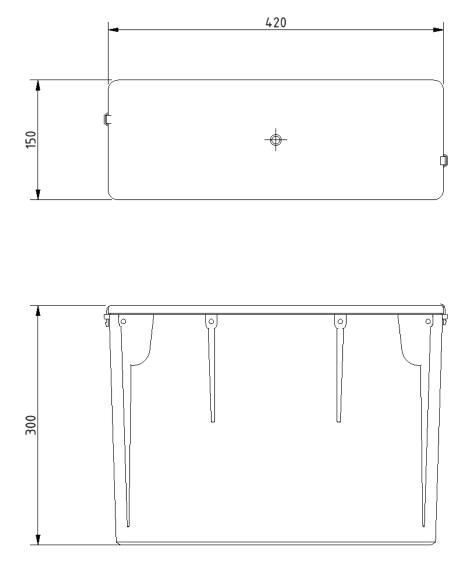
Concealed cistern and fittings, no lever or flush pipe

**B-CISTHIDE** 

Product code

#### Disclaimer

### Dimensions (mm)



NYMAS <u>GROUP</u>

#### Low frame unit for wall hung pan



#### **Product details**

Warranty:	5 years
Max rated load:	350 kg
Doc M compliant:	Yes
Suitable for wet areas:	Yes

#### Features

- Come with flush pipe and WC pan connector clamps
- Adjustable legs for WC pan height fixing flexibility
- Wall and floor fixing brackets can be fixed through 180 degrees and 360 degrees to simplify installation
- Strong steel tubular section

#### **Finish options**



#### **Product description**

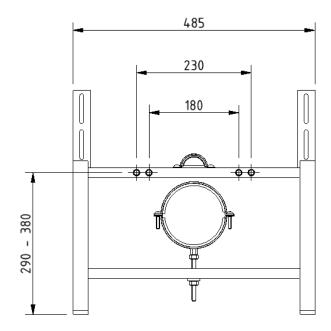
Low frame unit for wall hung pan

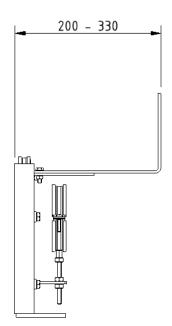
Product code

**B-WALLHUNGFRAME** 

#### Disclaimer

Dimensions (mm)





#### Plastic flush pipe



Product details	
Warranty:	2 years
Max rated load:	n/a
Doc M compliant:	Yes
Suitable for wet areas:	Yes

#### Features

.

- Manufactured with a 38mm outside diameter •
- One-piece 90° swept bend •
- High quality PVC construction

#### **Finish options**



RAL 9016

#### **Product description**

Flush pipe, 610mm x 610mm x 38mm, white

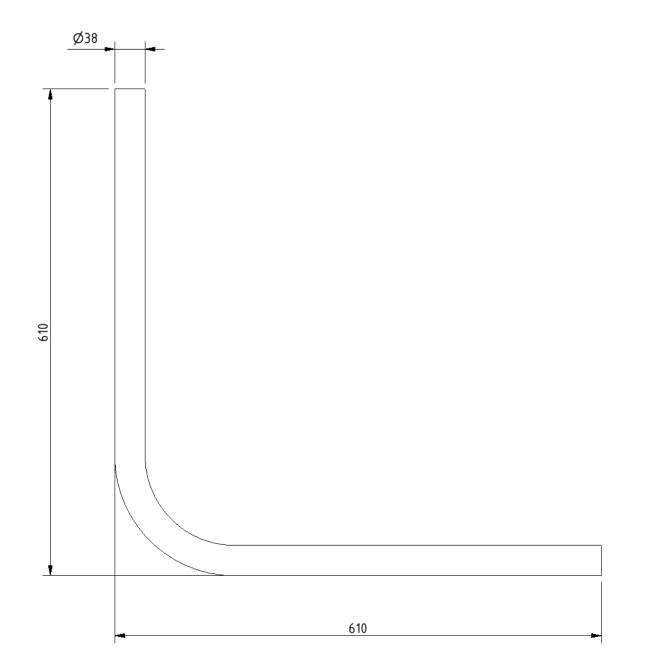
#### **Product code**

CP-OMI-1245

#### Disclaimer



Dimensions (mm)



#### Standard Doc M Basin



#### **Product details**

Warranty:	Lifetime
Max rated load:	n/a
Doc M compliant:	Yes
Suitable for wet areas:	Yes

#### Features

- Two tap holes or central tap hole options available
- Compact design to maximise space for a wheelchair user
- Complies with Part M of the Building Regulations (two tap hole only)
- Wall fixings included
- No overflow

#### **Finish options**

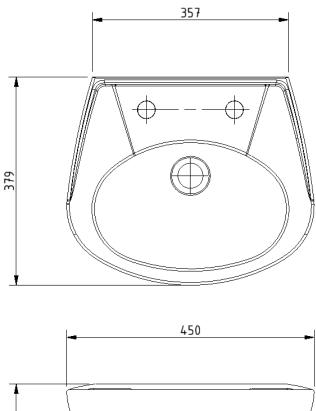


RAL 9016

# Product descriptionProduct codeStandard Doc M basin, two tap holes, no overflow, whiteB-BWBASIN-SANStandard Doc M basin, central tap hole, no overflow, whiteB-BASI1TH-SAN

#### Disclaimer

## Dimensions (mm)





FOR TAP HOLE POSITION DIMENSIONS SEE PRODUCT SPECIFIC MARKETING DRAWING

# NYMAS <u>GROUP</u>

#### Polished chrome sequential basin mixer tap



Product details
-----------------

Warranty:	2 years
Max rated load:	n/a
Doc M compliant:	Yes
Suitable for wet areas:	Yes

#### Features

- WRAS approved
- Easy operation for users with limited dexterity
- Cold start

#### **Finish options**



#### **Product description**

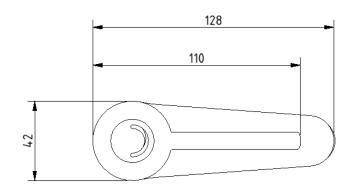
Sequential basin mixer tap, polished chrome

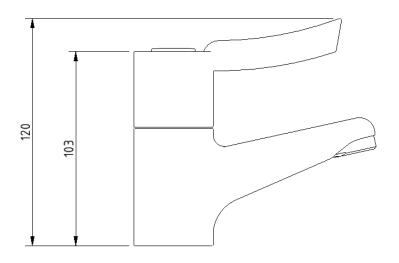
**Product code** 

BPLMON

#### Disclaimer

## Dimensions (mm)





Basin waste with stainless steel grid, no plug



Product details	
Warranty:	2years
Max rated load:	n/a
Doc M compliant:	n/a
Suitable for wet areas:	Yes

#### Features

- Quick and simple installation
- Manufactured from high quality materials
- Stainless steel grid
- Plastic Body

#### **Finish options**

Not applicable

#### **Product description**

Basin waste with stainless steel grid, no plug

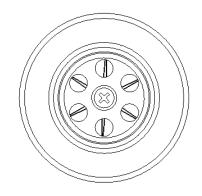
#### Product code

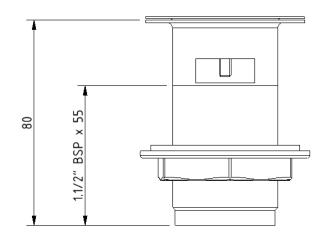
P-000241-X00X

#### Disclaimer



Dimensions (mm)





Chrome plated hole stopper



Product details	
Warranty:	2 years
Max rated load:	n/a
Doc M compliant:	n/a
Suitable for wet areas:	Yes

#### Features

- Supplied with Locknut
- To suit 13mm (1/2") Hole
- Easy to fit

#### **Finish options**



Polished chrome

#### **Product description**

Chrome plated hole stopper

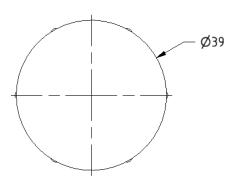
#### **Product code**

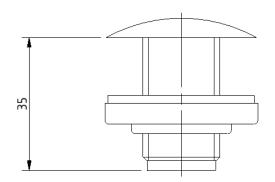
P-000239-X00X

#### Disclaimer



Dimensions (mm)





## NYMAS GROUP

DAT-P-000239-X00X Rev 1

#### TMV3 inline thermostatic mixing valve



#### **Product details**

Warranty:	2 years
Max rated load:	n/a
Doc M compliant:	Yes
Suitable for wet areas:	Yes

#### Features

- TMV3 approved
- WRAS approved
- Complies with Part M of the Building Regulations
- Building Regulations Part G compliant
- Highly resistant to scaling
- Anti-tamper proof head

#### **Finish options**



Polished chrome

#### **Product description**

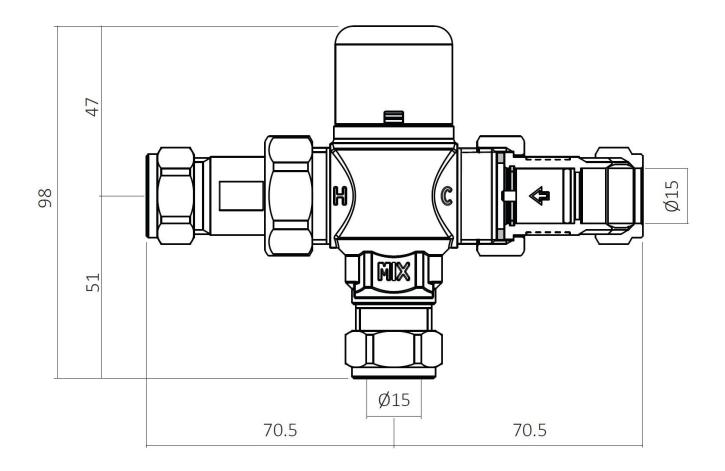
TMV3 inline thermostatic mixing valve - 15mm

#### **Product code**

BPLTMV

#### Disclaimer

## Dimensions (mm)



# NYMA CARE

TMV3 thermostatic mixer tap



Product details	
Warranty:	5 years
Max rated load:	n/a
Doc M compliant:	Yes
Suitable for wet areas:	Yes
Max Inlet Temp:	85°C
Factory Set Temp:	43°C
Max Operating Pressure:	10 BAR Static
Min Inlet Pressure:	0.2 BAR Dynamic

#### Features

- TMV3 & WRAS approved
- Safe touch body
- Copper inlet tails
- Self-draining spout
- Complies with Part M of the Building Regulations
- Easy operation for users with limited dexterity

#### **Finish options**



#### **Product description**

TMV3 thermostatic mixer tap, polished chrome

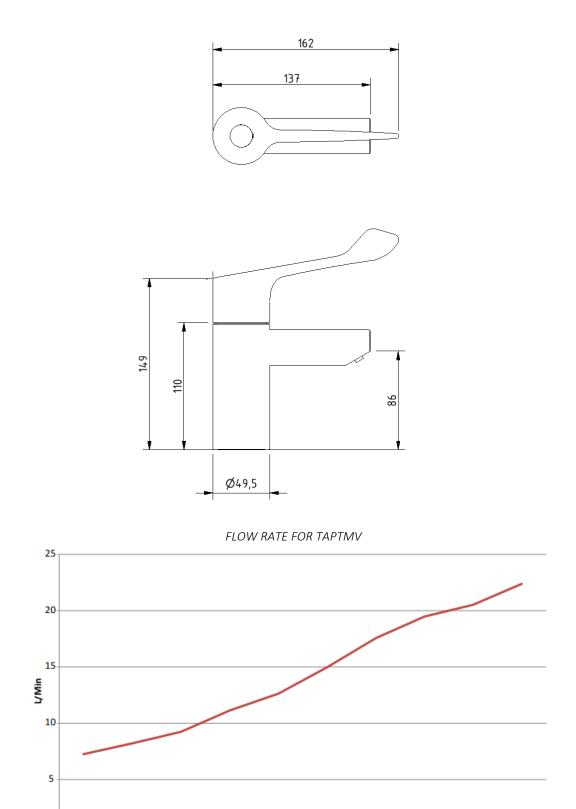
Product code

TAPTMV/CP

#### Disclaimer

# NYMA CARE

Dimensions (mm)



1 1.5 Pressure (bar) 2

2.5

3

3.5

NYMAS GROUP

0

0.1

0.25

0.5

0.75