SAGITTARIUS

TAPS & SHOWERING

Construction Finishes Product Type Water Pressure Plumbing Systems Certification Cartridge Fitting Packaging Guarantee Additional Informatic

Brass Body CuZn40Pb2, EN CW617N (equivalent to BS CZ122) Chrome plated to BS EN 248 Contemporary Min. 0.2 bar, Max. 5.0 bar Suitable for all plumbing systems -Push valve G1/2" 39 x 26 x 35cm / carton (20 boxes / carton)

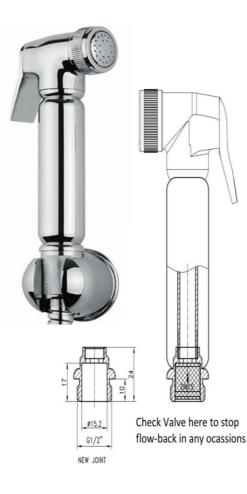
 Fitting
 G1/2"

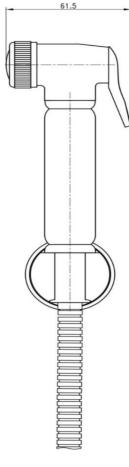
 Packaging
 39 x 26 x 35cm / carton (20 boxes / carton)

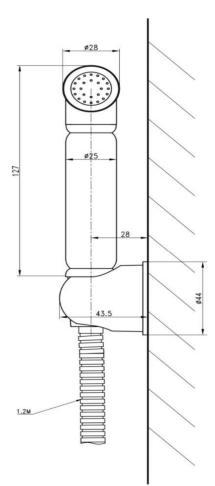
 Guarantee
 1 years against manufacturing faults (excluding serviceable parts).

 Additional Information
 Stainless steel 1.2m hose & Wall bracket: Zinc alloy

DELUXE DOUCHE SET CHROME SH/402/C







Flow Rates (Litres per minute)

System Pressure	0.1 Bar	0.2 Bar	0.3 Bar	0.5 Bar	1.0 Bar	1.5 Bar	2.0 Bar	3.0 Bar	4.0 Bar	5.0 Bar
SH/402/C	-	-	-	2.2	3.1	-	3.8	4.9	5.7	6.5

The information contained on this page was correct at the date of issue. Fitting dimensions are provided as a guide only. Some variation may occur due to manufacturing tolerances. We pursue a policy of continuing improvement in design and performance of our products and so reserve the right to change specifications without prior notice

FOR FURTHER ADVICE PLEASE CONTACT :-

SAGITTARIUS LTD UNIT 1 LOWER VICTORIA STREET—CHADDERTON—OLDHAM—OL9 9TU TEL:0616 6202029 EMAIL:TECHNICAL@SAGITTARIUSTAPS.CO.UK